49ers



1975 MEDIA GUIDE

ORGANIZATION AND CLUB OFFICIALS

1255 Post St., Suite 300, San Francisco, Calif. 94109 Main Phone: (415) 771-1149

GENERAL PARTNERS

Mrs. Anthony J. Morabito

Mrs. Victor P. Morabito

Louis G. Spadia

LIMITED PARTNERS

Mrs. James A. Ginella, Sr. Mrs. Loretta Growney Mrs. Hilles Y. Podesta Frank C. Albert Franklin Mieuli Lawrence J. Purcell Albert J. Ruffo Mrs. James A. Ginella, Jr. Mrs. Paul Tassi

COACHING STAFF

Head Coach-Dick Nolan (Maryland '54)

In his 8th year as 49er head coach with a seven-year record of 51–47–5 (including 2–3 in playoff games). Won NFC Western Division titles in 1970–71–72.

Assistant Coaches

Offense

Dick Stanfel - Coordinator, Line, 5th year.

Don Heinrich - QBs, Receivers, 5th year. (Washington '52)

Doug Scovil – Backs, Special Assignments, 6th year. (Pacific '52)

Lew Erber - Kicking game, running game blocking (TEs), 1st year. (Montclair State '56)

Defense

Bob Hollway - Line, 1st year (Michigan '50)

Ed Beard - Linebackers, 3rd year. (Tennessee '64)

Rich Brooks - Backs, Kicking game, 2nd year (Oregon State '63)

ADMINISTRATIVE PERSONNEL

Louis G. Spadia, President and General Manager

JACK WHITE
Vice-President for Personnel
RICK MORABITO
Administrative Assistant
ROY GILBERT
Administrative Assistant
JOHN MICHELOSEN
Chief Scout
CLARENCE "Ace" PARKER
Staff Scout
JOE PERRY
Staff Scout

NEIL SCHMIDT Staff Scout JUDY ARLUCK Secretary to Vice-President SYLVIA CHANDLER Secretary to Head Coach ART JOHNSON
Assistant to the President
NATE SCARDIGLI
Controller
GEORGIA GRIFFIN
Administrative Secretary
JUD BHODES

Administrative Secretar, JUD RHODES Accounting Assistant DOLORES RIGAS Accounting Assistant JEAN HEISS Receptionist

JEAN HEISS
Receptionist
DR. LLOYD MILBURN
Team Physician
CHUCK KRPATA
Head Trainer
FRANK EGENHOFF
Assistant Trainer
WALT POREP

CHICO NORTON Equipment Manager GEORGE MCFADDEN Public Relations Director Home Phone: (415) 941-7625 JIM MULDOON Public Relations Assistant Home Phone: (415) 332-4965 ROBIN SEQUEIRA Promotions Director JUDY FORSTER Promotions Assistant MIKE OLMSTEAD Halftime Director PHIL REEDER Musical Director SAL CARSON Band Director

Game Films TICKET DEPARTMENT


Ticket Office Phone (415) 441-4900

Ted Glarrow Director Wanda Murray Assistant Director Lynn Brughelli Alan Forbes Data Processing

SAN FRANCISCO

49_{ers}

1975 MEDIA GUIDE




GENE WASHINGTON, above, generally recognized as one of the premier wide receivers in the NFL, is in his seventh season as a San Francisco 49er with a career total of 262 receptions for 4,834 yards (an average of 18.5 yds. per catch) and 39 TDs.

TABLE OF CONTENTS Organization and Club Officials Inside front cover

organization and order officials		0140			
Team Travel Itinerary					3
Alphabetical, Numerical Roster	rs .				4-5
Prospectus—1975	. 0				6-11
Personnel Chart-1975					12
Player Biographies					13-36
Personnel Chart—1975 Player Biographies Order of 1975 Draft					36
Coach and Staff Biographies					37-43
Statistics—1974					44-46
"Longests" and "Best Days"-	-19	74			47
1974 Game Summaries					48-51
Record Section					52-63
Miscellany					
Future Opponents					65
Eshmont Award					66
Club History Section				Š	67-69
All-Time Roster		0			70-75
49er All-Pro and Pro Bowl Play	ers			,	76
All-America Conference Final S					
All-Time 49er Scores and Atte	ndan	ce			78-82
Pre-Season Game Results .					
All-Time Home Attendance					
Series Records					
All-Time 49er Standings .					
NFL All-Time Final Standings					
Niner Notes					98
49er First Draft Choices .	2 /2·				99
49er Coaches Overall Records					99
NFL Schedule—1975					
49er TV and Radio					
Media Information					
Stadium Information		0			106
1975 Schedule					
actorisment and the			-		







Mrs. Victor P. Morabito

The San Francisco 49ers, oldest original major league professional football franchise west of the Mississippi, begin their 30th year representing San Francisco and The Bay Area with the 1975 season, and their 30th year under the basic original ownership with which they began.

Over the previous 29 years, the 49ers have established themselves among the most exciting and colorful teams in professional football. There have

been great players, great games and highly-successful seasons.

And there has been established a lasting tradition for operating as an always "first class" organization.

That reputation did not come easily and is the result of a strong pioneer-

ing effort-and enduring faith.

When Anthony J. "Tony" Morabito, the club's founder, watched the first 49er team take the field in 1946, he had set in motion the first major league professional sports operation ever to originate in the State of California.

Tony, later joined by his younger brother, Victor, survived those early days, many of them tough, struggling days, to achieve a level of success with the 49ers which enabled sports fans in Northern California, in fact, the entire state, to enjoy what has become one of the national hotbeds of professional sport.

In the beginning, the 49ers were members of the All-America Football Conference. They joined the National Football League prior to the 1950 season.

Tony Morabito passed away during the 1957 season, to be succeeded by Vic Morabito as the club's chief executive officer. Upon Vic's death, in 1964, Louis G. Spadia, then general manager, became the club's top working executive. He was named president prior to the 1967 season.

The San Francisco 49ers are a limited partnership with the major interest

being held by Mrs. Anthony J. Morabito and Mrs. Victor P. Morabito.

FORTY NINER TRAVEL ITINERARY - 1975

- GAME 1—Cleveland at Candlestick Park, Sunday, August 10, 1 p.m. Leave Santa Barbara Friday, August 8, 8 a.m. via United Air Lines Flight 800. Arrivé San Francisco 8:49 a.m. Headquarter Burlingame Hyatt House. Leave San Francisco Sunday, August 10, 7:45 p.m. via United Air Lines Flight 201. Arrive Santa Barbara 8:39 p.m.
- GAME 2—Los Angeles, Saturday, August 16, 7 p.m.

 Leave Santa Barbara Saturday, August 16, 9 a.m. via bus. Arrive Los Angeles
 11 a.m. Headquarter Wilshire Hyatt House. Leave Los Angeles Sunday,
 August 17, 10 a.m. via bus. Arrive Santa Barbara 12 noon.
- GAME 3—San Diego, Thursday, August 21, 8 p.m.
 Leave Santa Barbara Thursday, August 21, 10 a.m. via United Air Lines Flight 5073. Arrive San Diego 10:40 a.m. Headquarter Sheraton Inn. Leave San Diego Friday, August 22, 10 a.m. via United Air Lines Flight 5073. Arrive Santa Barbara 10:45 a.m.
- GAME 4—Oakland, Saturday, August 30, 8 p.m. Leave Santa Barbara Friday, August 29, 8 a.m. via United Air Lines Flight 800. Arrive San Francisco 8:49 a.m. Headquarter Burlingame Hyalt House.
- GAME 5—Green Bay, Saturday, September 13, 8 p.m.

 Leave San Francisco Friday, September 12, 10 a.m. via United Air Lines Flight 5073, Arrive Green Bay 3:45 p.m. Headquarter Port Plaza Hotel. Leave Green Bay Sunday, September 14, 10 a.m. via United Air Lines Flight 5073. Arrive San Francisco 12:25 p.m.
- GAME 6—Minnesota, Sunday, September 21, 1 p.m. Leave San Francisco Friday, September 19, 2 p.m. via United Air Lines Flight 5073. Arrive Minneapolis 7:15 p.m. Headquarter Sheraton Ritz. Leave Minneapolis Sunday, September 21, 5:30 p.m. via United Air Lines Flight 5073. Arrive San Francisco 7:15 p.m.
- GAME 7—Kansas City, Sunday, October 5, 1 p.m.

 Leave San Francisco Friday, October 3, 2 p.m. via United Air Lines Flight 5073. Arrive Kansas City 7:10 p.m. Headquarter Plaza Inn. Leave Kansas City Sunday, October 5, 5:30 p.m. via United Air Lines Flight 3073. Arrive San Francisco 6:50 p.m.
- GAME 8—New England, Sunday, October 26, 1 p.m.

 Leave San Francisco Friday, October 24, 2 p.m. vin United Air Lines Flight
 5073. Arrive Boston 10:15 p.m. Headquarter Marrivt Inn. Newton, Mass.

 Leave Boston Sunday, October 26, 6 p.m. via United Air Lines Flight 5073.

 Arrive San Francisco 9:13 p.m.
- GAME 9—Los Angeles, Sunday, November 9, 1 p.m.
 Leave San Francisco Saturday, November 8, 1 p.m. via United Air Lines
 Flight 896. Arrive Los Angeles 2:09 p.m. Headquarter Wilshire Hyatt House.
 Leave Los Angeles Sunday, November 9, 6 p.m. via United Air Lines Flight
 526. Arrive San Francisco 7:05 p.m.
- GAME 10—New Orleans, Sunday, November 23, 1 p.m.

 Leave San Francisco Friday, November 21, 2 p.m. via United Air Lines Flight 5073. Arrive New Orleans 7:50 p.m. Headquarter Fairmont Roosevelt, Leave New Orleans Sunday, November 23, 6 p.m. via United Air Lines Flight 5073. Arrive San Francisco 8:45 p.m.
- GAME 11—Philadelphia, Sunday, November 30, 1 p.m. Leave San Francisco Friday, November 28, 2 p.m. via United Air Lines Flight 5073. Arrive Philadelphia 9:50 p.m. Headquarter Marriott. Leave Philadelphia Sunday, November 28, 5:30 p.m. via United Air Lines Flight 5073. Arrive San Francisco 8:35 p.m.
- GAME 12—Atlanta, Sunday, December 14, 1 p.m. Leave San Francisco Friday, December 12, 2 p.m. via United Air Lines Flight 5073. Arrive Atlanta 9:10 p.m. Headquarter Marriott. Leave Atlanta Sunday, December 14, 5:30 p.m. via United Air Lines Flight 5073. Arrive San Francisco 7:35 p.m.

« 3 »

5 1 0 2 ш ST 0 2 CAMP TRAINING

		(Age listed as of 9/1/75)	as of 9/1/	75)			NFL		ames
	No.	Name	Pos.	Ħ.	Wt.	Age	Yr.	College in	in '74
Numerical	26	ANDERSON. Tim	CB-S	5-11	201	26	- W	Ohio State	0
Numerical	1	AUGUST. Bill	08	6-1	185	24	8	Brigham Young	0
10 Mike-Mayer k	61	BAKER. Wavne	ĎΤ	9-9	266	22	R	Brigham Young	0
11 Spurrier ab	79	BANASZEK, Cas	_	6-3	255	29	8	Northwestern	14
13 Wittum, p-k		BARNES, Bruce	RB	0-9	170	24	R.	Louisville	0
14 Owen. ab		BARRAGAN, Armando	G-P	6-3	220	22	A.	Carroll College	0
16 Snead ob	17	BARRETT, Jean	G-C	9-9	254	24	3	Tulsa	14
17 Kimball ob		BARRON, Stephen	WR	6-2	195	24	R	Cal Poly-Pomona	0
18 Washington wr			DE		260	28	1	Texas Southern	0
_	88		WR	1	182	25	3	Auburn	13
_	65	-	G-T	6-5	247	30	10	Indiana	10
22 Jennings, wr	72	BELK, Bill	DE-DT	1	248	29	8	Md. StEast'n Shore.	14
1	20	BELSER, Ceaser	LB	1	205	30	8	Arkansas AM&N	m
>	80	BETTIGA, Mike	WR	6-3	193	25	2	Cal State-Humboldt	10
25 Johnson, James, cb		BIRKENBUEL, Dusty	LB.	0-9	210	22	8	Montana State	0
26 Anderson. s		BLANCHARD, John	S	6-1	190	22	2	Stanford	0
30 Gossett. k	75	BLUE, Forrest	ပ	9-9	265	30	8	Auburn	12
31 Bullock, rb		BORDIGIONI, Ron	LB	6-3	225	22	R	Tulsa	0
32 Phillips, s	1	BRASILE, Sonny	0B	6-2	205	23	R	NW Oklahoma	0
33 Saunders, cb-s	31	BULLOCK, Wayne	RB	0-9	232	22	R	Notre Dame	0
35 Schreiber, rb	:	BYERS, Kirk	CB	0-9	185	22	R	Oregon State	0
	83	CHANDLER, AI	TE	6-3	229	25	3	Oklahoma	14
38 Johnson, K., rb	1	CLARK, Randy	LB	6-2	218	22	R	Purdue	0
_	22	COLLINS, Greg	LB	6-3	228	22	8	Notre Dame	0
41 Gaspard, Ib		CONLEY, Ken	WR	5-10	185	23	A.	Washington	0
42 Oliver, cb	1	COOK, David	Y	5-10	190	24	R	Tuskegee	0
_	****	COOK, William	WR	6-2	188	25	R	Kentucky State	0
	1	DONNELL, Bill	LB.	6-3	225	23	A.	Colorado	0
45 Moore, rb	62	DOUGLAS, Ceasar	T	6-5	272	21	2	Illinois Wesleyan	0
47 Layton, rb	:	DOWNEY, Dennis	S	6-2	195	22	~	Oregon State	0
48 Johnson, S., rb	81	ELAM, Cleveland	DE	6-3	246	23	~	Tennessee State	0
-	71	FAHNHORST, Keith	_	9-9	255	23	2	Minnesota	14
50 Belser, lb	1	FARRAR, John		6-1	235	25	~	Livingstone	0
51 Kendrick, Ib	*****	GARSON, Glen	WR	0-9	185	24	8	Cal State-Fullerton	0
52 Vanderbundt, Ib	41	GASPARD, Glen	LB.	0-9	229	23	N.	Texas	0

52 Hart T do	20	OCCUPATION OF THE PROPERTY OF		* 1	000	22	10	Richmond14
53 Hart, T., de 54 Hull, lb	30	GOSSETT, Bruce GRAFENAUER, Joe		6-1	180	33	12 R	WiscMilwaukee 0
55 Collins, lb	3000	GUNNELS, Mike		6-2	190	23	R	Cal StNorthridge 0
56 Hoskins, dt	****	HALL, Keith	RB	5-10	185	25	R	
57 Nunley, Ib	43	HALL, Windlan		5-11	175	25	4	Arizona State13
59 Harper, lb	272		LB	6-2	230	23	R	TCU 0 North Texas 14
60 Sandifer, dt 61 Baker, dt	86	HARDMAN, Cedrick	DE	6-4	258	26	6	North Texas 14 Jackson State 0
62 Douglas, t	63	HARDY, Ed HARDY, Ron		6-4	242	23	3 R	Purdue 0
63 Hardy, g	59	HARPER, Willie			219	25	3	Nebraska14
64 Mitchell, D., lb	68	HART, Jeff		6-5	266	21.	R	Oregon State 0
65 Beisler, g	53	HART, Tommy		6-4	244	30	8	Morris Brown14
66 Penchion, g	21	HENSON, Dave	WR	6-3	173	22	R	Abilene Christian 0
67 Watson, g	23	HERNANDEZ, Gene	CB-S	6-2	173	22	R	
68 Hart, J., t	20	HOLMES, Mike	CB-S	6-2	193	25	2	Texas Southern13
69 Peoples, g 71 Fahnhorst, t	56	HOSKINS, Bob	DI	6-3	251	30	6	Wichita 14 Arizona State 0
72 Belk, dt-de	54	HUDSON, Greg HULL, Tom	WR	6-1	192	22	R	Penn State
74 Webb, dt	40	JACKSON, Wilbur	DR	6-1	215	23	2	Alabama14
75 Blue, c	22	JENNINGS, Ernie	WR	6-0	180	26	R	Air Force 0
76 Rohde, t	25	JOHNSON, James	CB	6-2	200	25	R	Tennessee State 0
77 Barrett, t-c	37		CB	6-2	185	37	15	UCLA12
8 Krueger, dt	38	JOHNSON, Kermit	RB	5-11	189	23	R	UCLA
79 Banaszek, t	48	JOHNSON, Sammy	RB	6-0	223	. 22.	2	North Carolina14
30 Bettiga, wr	222	JONES, Edward	CB	5-10	185	22	R	San Francisco State 0
31 Elam, de 32 Natale, te	51	KENDRICK, Preston	LB.	6-2	217	21	R	Florida 0
3 Chandler, te	17	KHAZALY, Fred	- S	6-0	185	24	R	San Jose State 0 San Jose State 0
34 Milchell, T., te	17	KIMBALL, Craig KORBUS, Jim	QB	6-1	198	30	RR	San Jose State 0 None 0
5 West, wr	78	KRUEGER, Rolf		6-4	253	27	7	Texas A&M 9
6 Hardman, de	/6	KUBOWICZ, Mike		6-2	230	23	R	New Mexico 0
7 Lavin, te	(444	LARSON, Bill		6-4	228	21	R	Colorado State 0
8 Beasley, wr	87	LAVIN, Rich	TE	6-5	223	23	R	
	47	LAYTON, Donnie	RB	6-0	192	23	R	South Carolina State 0
	(((24)	LEGE, Kenneth		5-11	185	23	R	New Mexico 0
	125		CB-S	6-3	200	23	R	
	49	McGILL, Ralph		5-11	183	25	4	Tulsa13
	58	McKOY, Billy		6-3	226	27	5	Purdue14
	10	McLAUGHLIN, Mike		6-0	186		R	
	10 64	MIKE-MAYER, Steve	LB	6-0	178.	27	R R	
	84		TE	6-3	215	31		Southern California 0 Bucknell 14
	45	MOORE, Manfred		6-0	194	24		DOGITION
	82		TE	6-3	221	22	R	Penn State 0
	0.00	NESTER, Ray	LB	6-2	232	23	R	Michigan State 0
	194	NIELSEN, John	C-G	6-3	245	23	R	Yankton0
	(111)	NOBLE, Bob	DE	6-6	235	24	R	Arizona State 0
	57	NUNLEY, Frank	LB	6-2	234	29	9	Michigan13
	772	O'HAGAN, Gary	T	6-7	265	22	R	Boston College 0
	42	OLIVER, Frank	CB	6-1	189	23	R	
	1/	OLSON, Robert	G.	6-4	245 194	22	R	
	14	OWEN, Tom PARKER, Stan					2 R	Wichita
	66	PENCHION, Bob	C.			26		Purdue 0
	69	PEOPLES, Woody	G	6-2	252	32	8	Grambling 10
	32	PHILLIPS, Mel	S	6-2	191	33	10	North Carolina A&T 6
		REID, Bill			242	23	R	Stanford 0
	76	ROHDE, Len			248	37	16	Utah State 14
	60	SANDIFER, Bill		6-6	278	. 22	2	UCLA 5
	33	SAUNDERS, John		6-2	196	25	4	Toledo4
	35	SCHREIBER, Larry	RB	6-0	209	27	5	Tennessee Tech14
	4,000	SCOTT, Eric			192	22	R	Illinois State 0
	16	SIMS, Mark			255	23	R	San Diego State 0
	16	SNEAD, NormSNOW, Eddie			190	36	R	Wake Forest 3
	11	SPURRIER, Steve	OR.	6-2	198	30	9	Texas Southern 0
	100	SWAYDA, Wayne			240		R	Washington State 0
	1551	TALLEY, Jimmy	c	6-2	235	23	R	East Texas 0
	44	TAYLOR, Bruce	CB	6-0	189	. 27	6	Boston University14
		TERRIZZI, Mike	OB-P	6-3	205	21	R	Purdue 0
	****	TOOMAY, Craig	G	6-5	250	22	R	San Jose Stata 0
	52	VANDERBUNDT, Skip	LB	6-3	223	28	7	Oregon State14
	35	WAGNER, Joe			185	24	R	WiscLaCrosse 0
	18	WASHINGTON, Gene			185		7	Stanford14
	67	WATSON, John	G	6 5	245	26		1410 LTL TIMBUTATULISH LIFE MATERIAL AND A PART OF A LIFE AND A STATE OF A LIFE AND A STATE OF A LIFE AND A LI
	74	WEBB, Jimmy	WP.	6-0	248		R	Mississippi State 0
	85	WEST, Robert	wp	6-0 6-3	190	25	R	TO YOU NEED ALL SEEDS TO LEAD OF THE SEED OF THE SEEDS AND THE SEEDS AN
	24	WILLIAMS, Del	PR		195	23	2	San Diego State10 Kansas13
	13	WITTUM, Tom	P.K		190	25		Northern Illinois14
	13	ZARKOVICH, Vince					R_	U.S. International 0
	1 5 4 5 -	-convertisely Ames "	received being	T			marie Harry	

ROSTER NOTES

The eventual roster for each NFL team in 1975 will be 43 players. There will be no so-called "taxi" squad. All 43 will be carried on the active roster. Cutdown dates to reach the eventual 43-man limit are as follows:

Tuesday, Aug. 12 — 60 Tuesday, Aug. 19 — 55 Tuesday, Sept. 2 — 49 Tuesday, Sept. 9 — 46 Monday, Sept. 15 — 43

After the cut has been made to 49, there will be no recall allowed, nor will there be withdrawal of claims allowed.

The 49er roster carried in this press guide lists a total of 119 players, 47 veterans, 21 drafted rookies and 51 free agents...

g p g

On the 1975 49er roster there are six veterans in double figures as far as NFL experience is concerned. Tackle Len Rohde begins his 16th year, Quarterback Norm Snead and Cornerback Jimmy Johnson both go into year No. 15, Kicker Bruce Gossett begins his 12th season, and both Safety Mel Phillips and Offensive Lineman Randy Beisler are entering their 10th year.

FORTY NINER PROSPECTUS - 1975

A variety of available weaponry, a solid cadre of good veterans and a significant addition of young talent to the roster all make it apparent that the San Francisco 49ers could become, rather rapidly as a matter of fact, one of the more interesting teams in the NFL's 1975 title chase.

Not the least of a number of causes for a positive 49er view of 1975 is last year's strong finish in which the club pulled itself free of a seven-game losing streak to win four of its final five games and climb to second place in the NFC's Western Division final standings.

During that turn-around, San Francisco scored 14 touchdowns, with rookie quarterback Tom Owen at the controls, while a resurrected defense allowed only four TDs and accomplished back-to-back shutouts over Chicago and Atlanta along the way.

At season's end the 49ers ranked sixth in the NFC in total offense, fourth in rushing offense (highest since their 5th-place finish in 1971 when they won their second Western Division title), and 10th in pass offense.

Defensively, San Francisco ranked eighth totally, 11th against the rush and third against the pass.



TOM OWEN

The rise to fourth in rushing offense (1,981 yards) accomplished a jump from 13th in that category in 1973 and Wilbur Jackson (eighth-ranked among individual runners in the NFC) became the first rookie to lead 49er ground gainers since 1965.

Both Owen (88 completions in 184 attempts, 1,327 yards and 10 TDs) and Jackson (705 yards on 174 carries) were named to the NFL All-Rookie team and Jackson was NFC "Rookie of the Year" on the majority of selections.

Owen, a strong-armed, tough and determined youngster from Wichita who surfaced from being a 13th-round draft choice, is currently the leading candidate to establish stability at quarterback, stability that was disrupted when Steve Spurrier was injured (shoulder separation followed by surgery) in the final pre-season game of 1974.

San Francisco used live quarterbacks, including veteran Norm Snead, acquired in trade from the New York Giants, last year before Owen claimed the job in the final stages of the season.

Spurrier, who threw only three passes all year, and Snead, who performed well in spot situations (he played in only six quarters, completed 30 of 48 passes for 368 yards and two TDs while limited by a sore knee) are the only other quarterbacks on the veteran roster.



WILBUR JACKSON

Jackson, San Francisco's No. 1 draft choice from Alabama, heads up a potentially brilliant set of young running backs with last year's co-starter Larry Schreiber, the greybeard of the lot going into his fifth year, and Del Williams, Sammy Johnson and Manfred Moore, all of whom were rookies last year.

In addition, San Francisco dra'ted powerback Wayne Bullock (5th), from Notre Dame, and has signed high-rated Kermit Johnson, UCLA's all-time ground gaining All-American, whose rights they obtained in the 1974 draft.

Williams, who backed up Jackson last year, averaged 5.6 yards a carry and had the club's longest run from scrimmage, a 71-yard TD romp against Oakland. Sammy Johnson was Schreiber's relief

and averaged 5.4 yards per try in the role.

Each of the returning backs is also considered a good receiver and the 49ers like to throw in their direction.

Traditionally, San Francisco quarterbacks have always had good receivers to throw to and

with brilliant Gene Washington and emerging star Terry Beasley, both at wide receiver, and Tom Mitchell at tight end, the situation still exists.

Obviously, the unsettled quarterback situation in 1974 kept their totals down, but as a group they caught 9 of the team's 15 TD passes and averaged 16.8 yards per reception.

Washington, going into his seventh year, caught 17 of his final season total of 29 in the second half of the season, wound up with a 21.2-yds, per catch average and six touchdowns.

A potentially brilliant addition comes in the swift form of former Air Force Academy All-American Ernie Jennings. The 49ers drafted Jennings in 1971 taking a chance that he might want to play after his military commitment. He did and will bring, somewhat matured, the talent that enabled him to catch 74 passes for 1,289 yards and 17 TDs as an Air Force senior.

Backing up Mitchell at tight end will be 3rd-year man Al Chandler, acquired from Cincinnati in the off-season, and 9th-round choice Dan Natale, of Penn State.

For the past three seasons San Francisco's offensive line has had to survive a siege of injury, but that hasn't been all bad because survive it has and, in many ways, like Pollyanna, has become "better and better."



GENE WASHINGTON

In 1974, for example, the coaching staff was forced to do an almost weekly patch up job across the offensive front. At one time both starting guards, Woody Peoples and John Watson, were out of action, center Forrest Blue missed two games (but still made the Pro Bowl) and tackle Cas Banaszek played hurt most of the year. Big Randy Beisler filled in everywhere, though he, too, was hurt some.

Only veteran tackle Len Rohde, in his 15th year, remained fairly well intact, but he had to shrug off infirmity in order to establish his team record of 208 consecutive games played in his career.

What good has come from all this adversity is that now, because they have had to play under pressure, young men such as Watson, going into only his fifth year, Jean Barrett, into his third season, Bob Penchion, into his fourth, and last year's rookie standout, second-round choice Keith Fahnhorst, can be counted upon to perform reliably as their learning process continues.

The 49ers hope to furnish further depth to this unit with the addition of giant Jeff Hart, 6-5, 266, a third-round choice from Oregon State.



JOHN WATSON

In the 1975 draft San Francisco selected with a concentration on defense, particularly in the line, by making Mississippi State's big Jimmy Webb, 6-5, 248, their No. 1 choice, Wayne Baker, 6-6, 260, of Brigham Young, a third-round selection and Cleve!and Elam, Grambling's 6-3, 260-pound defensive end, a fourth-round pick.

Both Webb and Baker are tackles which means there will be a trio of large young men challenging incumbents Bob Hoskins and Bill Belk, the third candidate being UCLA's Bill Sandifer, 6-6, 278, himself a first-round choice from the 1974 draft.

Sandifer was hurt in a college all-star game before ever reporting to the 49ers last year, had knee surgery and did not play at all until late in the year. When he did begin work, however, he made a strong impression.

At the defensive end positions the high-quality tandem of Cedrick Hardman and Tommy Hart still prevail, healthy and moving into what should be the prime years of their careers. Hardman is entering year six and Hart year eight. Belk and Rolf Krueger are veteran backups and the aforementioned Elam could mount a strong challenge.

Skip Vanderbundt, former right side starter, shoulders the burden of replacing the retired Dave Wilcox on the left side of the 49er linebacking setup. Vanderbundt, entering his 7th season, played the position in relief of the ailing Wilcox last year and did what his coaches felt to be an outstanding job.

Wilcox's retirement and Vanderbundt's subsequent ascension to the job focuses attention on the backup positions to be battled for by veterans Billy McKoy and Ceaser Belser and rookie draftees Preston Kendrick (8th) and Dale Mitchell (13th).

McKoy saw action in all 14 games last year.

Young Willie Harper, whose first two campaigns have been outstanding, may make a move toward All-Pro status this year. He will return as the right side starter.

In the middle, nine-year veteran Frank Nunley reclaimed his starting job in 1974, performed well in directing a defensive climb from 10th-ranked in 1973 to eighth last year in the NFC.

Behind Nunley will be Penn State's Tom Hull, back for his second year, and there will probably be a challenge from Greg Collins, 6-3, 228-pound second-round choice from Notre Dame.

There was further good news for the 49er defense with the expected return of Jimmy Johnson, an institution as the club's starting left cornerback.



SKIP VANDERBUND

Despite the fact that he had one of his best seasons in the past three years and was selected to the post-season Pro Bowl, the 37-year-old Johnson had considered retirement, but indications now are that he will return for year No. 15 as one of the best cornerbacks ever to play in the NFL.

On the right side, Bruce Taylor, as is the way with quality athletes, has improved steadily and 1974 was generally conceded by his coaches to have been his best year. The challenges don't come his way as often as they used to and his strong performance was a key factor in San Francisco's third-place finish on pass defense last year.

Nobody has suffered more misfortune in recent seasons than San Francisco's well-regarded strong safety Mel Phillips. Mel broke an arm in 1972, the same arm again in 1973 and, last year, broke both arms and played in only six games.

But he'll be back, cast-free, for his 10th season. Last year young Windlan Hall, originally scheduled to be the starting free safety, moved in for Phillips and did a fine job, while thirdyear man Ralph McGill and rookle Mike Holmes handled the free safety chores. Holmes made some All-Rookie team selections on the basis of his work. McGill was the club's interception

leader with five for the year. He also played some corner.

And, this year, San Francisco reclaimed former No. 1 draft choice Tim Anderson, a hard-hitter from Ohio State who was the club's first choice in 1971. Anderson has had four good years in Canadian football and is expected to offer some immediate help to the 49ers. At the moment, he is projected at strong safety, but will probably also get a look at corner.

Kentucky State, was the first defensive back selected by San

In the area of specialty teams the 49ers have veteran Bruce

From this year's draft, fourth-round choice Frank Oliver, from Francisco.

JIMMY JOHNSON

Gossett as their incumbent field goal man. Gossett, like virtually every other kicker in the league, had a little problem adjusting to the new kicking rules last year, but still led the team in scoring (58 points), now ranks as one of the few men ever to score more than 1,000 points in a career. Bruce has 1,021 in 11 seasons.

Punter Tom Wittum enhanced his position in his second season after leading the NFC as a rookie. Wittum, also a place kicker who handled kickoff chores last year, averaged 41.2-yds per punt, finished second in the NFC and was the conference punter in the Pro Bowl for the second time.

The 49ers drafted for kicking depth when they selected the nation's top kick scorer from the colleges last year, Maryland's Steve Mike-Mayer, in the third round, Mike-Mayer, a soccer-style kicker who had 79 points and was the kickoff man for the Terrapins as well, is the brother of Atlanta kicker Nick Mike-Mayer.

Kick return men abound with Holmes, Manired Moore and Jackson all having done kickoff return duty last year and having averaged 24.5, 22.1 and 20.6 yards a try, respectively.

Moore, Ralph McGill, Holmes and Bruce Taylor are all better than adequate punt returners, with McGill and Taylor each having led the NFC in the department at one time or another in their careers.

Moore impressed last year when he returned one 88 yards for a touchdown against Atlanta to record the second-longest punt return in the club's history.



TOM WITTUM

BY POSITIONS . . .

OFFENSE

Receivers: Fine veteran Gene Washington, speed burner Terry Beasley and tough tight end Tom Mitchell are all high-quality performers. With a stabilized QB situation they could become a highly-productive unit with good depth coming from veterans Mike Bettiga and Robert West and well-regarded rookie Ernie Jennings, at wide receiver, and 3rd-year man Al Chandler, acquired in an off-season trade from Cincinnati, at tight end. Strong unit with speed and top talent.



TOM MITCHELL

Running Backs: Again, another unit with good depth—and youthful talent. Wilbur Jackson, despite a slow start last year because of injury, proved to be everything the 49ers thought he was when they made him their No. 1 draft choice, and the other rookies, Del Williams, Sammy Johnson and Manfred Moore, all proved excellent choices. Williams, a fast, nifty runner, could make a wide receiver and all of the rookies impressed as pass catchers. Reliable Larry Schreiber, last year's starter with Jackson, returns for just his fifth season. The 49ers drafted powerback Wayne Bullock, of Notre Dame, in the fifth round and signed UCLA's all-time leading ground gainer, Kermit Johnson, whom they drafted seventh in 1974.

Donnie Layton, from South Carolina State, was a 10th-round draftee this year. Young group with great promise, both as a group and individually.

Quarterback: Tom Owen's emergence in the second half of the 1974 season marked him as the top prospect for 1975. In all, he started seven games, proved an accurate, strong thrower with the ability to take punishment and survive. The physical punishment (he was sacked 25 times for 202 yds.) should lessen after his year's experience with both his own

receivers and the NFL pass rush. Owen, who completed 88 of 184 pass attempts (47.8%) for 1.327 yards, 10 TDs, was named to the NFL All-Rookie team. Steve Spurrier was scheduled to be last year's starter but was injured in the final pre-season game (shoulder separation followed by surgery) and played hardly at all. Norm Snead came to the 49ers via trade from the New York Giants prior to the seventh game of the regular season, played in only

three games (six quarters, in all) for San Francisco, but played well despite knee problems. After Spurrier's injury, the 49ers used five quarterbacks in all last year, but the situation seems to be settling down heading into 1975. There are no drafted OBs in San Francisco's roster, but five free agents will report to training camp -Craig Kimball, San Jose; Bill August, Brigham Young; Eric Scott, Illinois State; Mike Terrizzi, Purdue; and Joe Wagner, Wisc .- La-Crosse. Owen has the edge because of more playing time in '74, but Spurrier and Spead are both highly capable-and both will report healthy. Stability is the key.



NORM SNEAD

Line: With everybody healthy this is an outstanding unit. The long-time veterans-tackles Len Rohde and Cas Banaszek, guards

John Watson, Woody Peoples and Randy Beisler, center Forrest Blue-are all superior players, and the younger performers such as Jean Barrett, 6-6, 254, who started four games (two at guard, two at center) last year, Keith Fahnhorst, 6-6, 255, and Bob Penchion, 6-6. 252, played quite a bit, and well, last season. They offer good depth, could challenge for starting jobs. Third-round choice Jeif Hart, 6-5, 266, from Oregon State, and ninth-round selection Ceaser Douglas, 6-5, 272, from Illinois Wesleyan, are the top rookie prospects. Good personnel with the right combination of veteran experience and young talent.

DEFENSE

Line: At end, veterans Cedrick Hardman and Tommy Hart are a superb tandem in the prime of their playing careers. Veteran backups are reliable Bill Belk, who actually started at tackle most of the '74 season, and Rolf Krueger. Top rookie candidates are fourth-round choice Cleveland Elam, 6-3, 225, from Tennessee State, and eighth-round choice Preston Kendrick, 6-2, 217, from Florida, Kendrick, however, may play linebacker. At tackle, incumbents Bob Hoskins, who had a good year in '74, and Bill Belk, converted end who shared starting time with Stan Hindman last year, will face a challenge from last year's first-round choice Bill Sandifer, 6-6, 278, and this year's first-round choice Jimmy Webb, 6-5, 248, from Mississippi



BOB HOSKINS

State, along with third-round choice Wayne Baker, 6-6, 266, from Brigham Young, Sandifer, from UCLA, played some in the latter stages of the 1974 season after recovering from pre-season knee surgery. Infusion of top-grade new talent should make this a strong, durable and effective unit.

Linebackers: Former right-side starter Skip Vanderbundt takes over on the left at the spot vacated by Dave Wilcox's retirement. A strong performance from him is important. Willie Harper, going into his third season, may make a move toward All-Pro consideration on the right side. Frank Nunley reclaimed his starting job in the middle and played well in '74, with Penn State rookie Tom Hull seeing quite a bit of time in a backup role. Billy McKov and Ceaser

Belser were the other backup men. The 49ers took Notre Dame's Greg Collins, 6-3, 228, in the second round with the idea of working him as a middle backer. Chief aim here will be to toughen up defense against the run.

Secondary: Jimmy Johnson, returning for year number 15, had an outstanding '74 season at left cornerback, the first fully-healthy year he has had in awhile. He was selected to the

Pro Bowl. Bruce Taylor, who returns for his sixth season, had what coaches considered his best year. 49ers brought in Hugo Hollas and John Saunders as backup men, and rookie Mike Holmes and Ralph McGill also saw some reserve duty as corner men. At strong safety, outstanding Mel Phillips, who goes into his 10th season this year, broke both arms and played in only six games. Tough Windlan Hall, originally scheduled as starting free safety moved

into the strong position and did a good job, while McGill and Holmes shared the free position with McGill at the starter most of the time. McGill led the club in intercepts with five. Holmes was named to a number of All-Rookie teams. Biggest change here may come from San Francisco's reclamation of Tim Anderson, former Ohio State All-American, whom the 49ers had drafted No. 1 in 1971. Anderson has since played four years in Canada, but is now a 49er rookie and a probable strong safety candidate. The 49ers drafted three defensive backs—Frank Oliver, Kentucky State, 4th; James Johnson, Tennessee State, 9th; and Gene Hernandez, TCU, 11th. Despite some patchwork last year because of injury, this unit was chiefly responsible for 49ers' 3rd-place ranking in NFC pass defense.



CEDRICK HARDMAN

SPECIAL TEAMS

Good kick returners among the veterans with Bruce Taylor and Ralph McGill each having led the NFL in punt returns at least once in their careers, and Manfred Moore, Mike Holmes and Wilbur Jackson all having done good duty in the kickoff return assignment last year. Holmes averaged 24.5 yds, to lead 49er kickoff return men, while Moore, who had an 88-yd. TD return, topped punt returners with a 29.8 average. Among the rookies only defensive back Frank Oliver has had much kick return experience.

Tom Wittum, in his second season, was the NFC Pro Bowl punter for the second time. He was the conference's top punter as a rookie, second last year with a 41.2 average. Wittum is also a place kicker and handled 49er kickoffs last year. Field goal specialist Bruce Gossett, who led the club with 58 points last year to become one of the few men to have scored more than 1,000 points (1,021) in their career, returns for his 12th year, and San Francisco drafted (3rd round) Maryland's Steve Mike-Mayer, a strong-legged soccer styler, who led the nation's collegiate kick scorers in '74 with 79 points.



JEAN BARRETT



BRUCE GOSSETT

TENTATIVE PERSONNEL CHART

(Final 1974 Starters Listed in CAPS)

OFFENSE

- Wide Receivers: DANNY ABRAMOWICZ, GENE WASHINGTON. Other veterans—Terry Beasley, Mike Bettiga, Ted Kwalick, Robert West. Rookies—Ernie Jennings (10-'71), David Henson (14), Stephen Barron (FA), William Cook (FA), Mike Gunnels (FA), Kenneth Lege (FA).
- Tight Ends: TOM MITCHELL, Other veterans—Al Chandler, Rookies—Dan Natale (9b), Rich Lavin (15), Vince Zarkovich (FA).
- Tackles: LEN RHODE, CAS BANASZEK. Other veterans—Jean Barrett. Randy Beisler, Keith Fahnhorst. Rookies—Jeff Hart (3a), Ceaser Douglas (9c).
- Guards: WOODY PEOPLES, JOHN WATSON. Other veterans—Randy Beisler, Ed Hardy, Bob Penchion. Rookies—Armando Barragan (FA), Mike Kubowicz (FA), John Nielsen (FA), Robert Olson (FA), Craig Toomay (FA).
- Centers: JEAN BARRETT. Other veterans—Forrest Blue. Rookies—John Nielsen (FA), Bill Reid (FA), Jimmy Talley (FA).
- Quarterbacks: TOM OWEN. Other veterans—Norman Snead, Steve Spurrier. Rookies—Bill August (FA), Craig Kimball (FA), Eric Scott (FA), Mike Terrizzi (FA), Joe Wagner (FA).
- Running Backs: WILBUR JACKSON, LARRY SCHREIBER, Other veterans—Sammy Johnson, Manfred Moore, Del Williams. Rookies—Wayne Bullock (5), Kermit Johnson (7-'74), Donnie Layton (10), Keith Hall (FA).

DEFENSE

- Ends; CEDRICK HARDMAN, TOMMY HART. Other veterans—Bill Belk, Rolf Krueger. Rookies—Cleveland Elam (4a), Preston Kendrick (8), Ron Hardy (FA), Stan Parker (FA), Mark Sims (FA), Bob Noble (FA).
- Tackles: BILL BELK, BOB HOSKINS. Other veterans—Stan Hindman, Rolf Krueger, Bill Sandifer. Rookies—Jimmy Webb (1), Wayne Baker (3c).
- Linebackers: DAVE WILCOX† ((left), FRANK NUNLEY (middle), WILLIE HARPER (right). Other veterans—Ceaser Belser, Tom Hull, Billy Mc-Koy, Skip Vanderbundt. Rookies—Greg Collins (2), Dale Mitchell (13), Dusty Birkenbuel (FA), Ron Bordigioni (FA), Randy Clark (FA), John Farrar (FA), Mike Hanna (FA), Ray Nester (FA).
- Secondary: JIMMY JOHNSON (1cb), BRUCE TAYLOR (rcb), WINDLAN HALL (ss), RALPH McGILL (fs). Other veterans—Hugo Hollas Mike Holmes, Mel Phillips, John Saunders. Rookies—Tim Anderson (1-71), Frank Oliver (4b), James Johnson (9a), Gene Hernandez (11), John Blanchard (FA), Edward Jones (FA), Fred Khazaly (FA), Gregory Mathis (FA), Dennis Downey (FA).
- Kickers: BRUCE GOSSETT (k), TOM WITTUM (k&p), Other veterans— None. Rookies—Steve Mike-Mayer (k-5), Armando Barragan (p-FA), Mike Terrizzi (p-FA).
- *Waived *Retired
- NOTE—Regular center Forrest Blue was recovering from injury, played but did not start final game.

PLAYER BIOGRAPHIES

The Veterans

(Ages shown in parentheses as of 9/1/75)

No. 79 CASIMIR JOSEPH BANASZEK (BANA-zek)



Off-Season NFL Yr. Ht. Wt. College Residence 256 Northwestern T 12/24/45 (29) 6-3 San Carlos, Calif.

Joined 49ers: 1b-'67 (Ia was Steve Spurrier). Activated in '68.

PRO: Turned in a full season of action in 1974 after having been hobbled by recurring leg problems the previous two years. Going into his 8th season generally recognized as one of the most effective tackles around. Superior pass blocker. Drafted originally as a linebacker, but an ankle injury kept him out of what would have been his first season (1967). Returned the next year scheduled to play tight end, but trade and injury opened a tackle position

and he moved into a starting job, which he has never relinquished.

COMMENT: From Coach Dick Nolan—"Game in and game out, Banaszek comes up against the opposition's toughest rusher and invariably does a great job. When he's healthy,

there aren't many any better anywhere."


COLLEGE: Was a tight end for three seasons at Northwestern, All-Big 10 and played in the North-South game after his senior year. Earned three varsity letters and holds Northwestern's career record for pass receptions at 88. Earned one baseball letter at 1st base. Came to college from Gordon

record for pass receptions at 88. Itarned one baseball letter at 1st base. Came to conege from Gordon Tech high school in Chicago where he earned three letters each in football, basketball and baseball. Was All-State and MVP in both football and basketball.

PERSONAL: Born in Chicago. Is one of five children (2 brothers, 2 sisters). Is married and he and wife, Dianu, have a daughter, Jennifer Lynn (4/15/69), and a son, Casimir III (8/4/71). Now lives full time in The Bay Area, plays with the 49er basketball team in the off-season. Is an outstanding golfer. He and offensive line mates Len Rohde and Randy Beisler are in business to-

gether, a cocktail lounge in Los Altos, Calif.

No. 77 JEAN (Gene) MARTIN BARRETT, JR.



PRO: Has developed into a versatile and reliable performer who may be ready to make his move toward a starting job. He will probably be considered a guard candidate this season, although will still get some training camp work at both tackle and center. Two years ago started some games at tackle and, last year, started at center and started at guard when mjury took its toll of the regulars. Played in all 14 games last year. Considered a fine young prospect. COMMENT: From Barrett regarding the different positions he's been

called on to play-"No. I don't prefer one over the other, although I guess it would be better for me to find one position and really work on it. One thing about a different job all the time, though, you

to find one position and really work on it. One thing about a united by the don't have any bad habits to break."

COLLEGE: Started three years at Tulsa, finished his career as an All-Conference choice and played in The Blue-Gray Game, the Coaches' All-America Game and The College All-Star game after his senior year. Was the biggest player on the Tulsa squad in his senior season.

PERSONAL: Born in Ft. Worth, Tex., but graduated from W. T. Whitte HS in Dallas. Was the

first football player ever to receive an athletic scholarship from that school. Has younger brother and sister. Is married, and he and wife, Jane, are parents of a son, John Carl (9/19/73), Lives in Tulsa on the off-season where he operates a football camp for junior high school youngsters and is involved. in a land development company.



No. 83 TERRY PAUL BEASLEY

Off-Season POS. Wt. College 186 Auburn NEL Yr. Residence WR 2/5/50 (25) 5-11 Prattville, Ala.

Joined 49ers: No. 1 choice prior to 1972 season.

PRO: Put in his first full season unfettered by injury in 1974 and made a strong impression. Shared time at the position as a play-calling messenger Fut caught 17 passes for 253 yards, a 14.9 per catch average, and three TDs.

Missed all of the 1973 season with a shoulder injury and was active for only
eight games in his rookie year. Has great speed and is an outstanding pass

catcher who moves well with the ball after the catch.

COMMENT: From Beasley—"There's such a thing as confidence which makes a receiver grow up. What I really like to do is get into that endzone.

There's nothing like scoring to build up confidence,'

(continued on next page)

(Ages shown in parentheses as of 9/1/75).

TERRY BEASLEY (continued)

COLLEGE: Consensus All-American in 1971 after a 3-yr, collegiate career in which he caught 145 passes for 2,507 yds, and 29 TDs. Total TDs and total yardage are both SEC career records. Averaged a TD for every 5 passes caught in college. Scored 12 TDs in each of his last two seasons, an Auburn record. As indoor track man set Auburn record of 6.1 seconds in 60-yd, dash, In Sugar Bowl against Oklahoma, caught six passes for 117 yards.

PERSONAL: Born in Montgomery, Ala., played both defensive back and split end at Robert E. Lee HS earning two varsity letters. Three-year track letterman as a sprinter winning state titles in 60, 100 and 220-yd. dashes. Has three brothers. Married and he and wife. Joanne, are parents of two daughters, Wendy (3/22/71) and Tara Britney (5/27/73). Terry is involved in a landscaping business in the off-season,

TERRY BEASLEY'S 49er RECORD:

	REC	EIVING		
Year 1972	Caught	Yards 20	TDs	Longest 20
1973	(Injured)			
1974	17	253	3.	68
Totals	18	273	- 1	68



No. 65 RANDALL (Randy) LEE BEISLER (BY-sler)

Off-Season Wt. College Pos. Born Ht. Residence 10/24/44 (30) 6-5 244 Indiana Woodside, Calif. Joined 49ers: Just before first league game of 1969 season via trade that

sent George Mira to Philadelphia Eagles.

PRO: Played both guard and tackle last year as injuries plagued the offensive line. Was a defensive lineman for three seasons at Philadelphia but was switched to offense when he joined the 49ers prior to the 1969 season. Took over as a starting guard in 1970. Very strong, with good quickness and speed. Was Philadelphia's 1st-round draft choice in the 1966 draft.

COMMENT: From Beisler regarding football fundamentals-"You could give your Sunday opponent a copy of your game plan, and he still wouldn't be able to stop you if you blocked and tackled and executed plays right."

COLLEGE: Outstanding collegian who served most of his playing time as a defensive end and attracted All-America attention. Wound up his college career as a defensive end in the North-South All-Star Game, the Senior Bowl and the College All-Star Game.

PERSONAL: Born in Gary, Ind. Is married and he and wife, Judy, are the parents of two daughters, Candice Elizabeth (2/18/69) and Devon (5/24/72). Randy is associated with teammates Len Robde and Cas Banaszek in a cocktail lounge in Los Altos, Calif. Randy also holds a California real estate liscense. Plays a lot of tennis in the off-season and basketball with the 49er team.



No. 72 WILLIAM ARTHUR BELK

Off-Season Wt. College NFL Yr. Residence Вогл Hi. DE-DT 2/19/46 (29) 6-4 242 Md.-Eastern Shore 8 Lancaster, S.C.

Joined 49ers: No. 6a prior to the 1968 season.

PRO: Played in all 14 games last year and started most of them at defensive tackle. A versatile performer who has seen action as a starter at both defensive end and defensive tackle during his career. Reliable and very intelligent player who provides an exceptionally strong pass rush. Returned a fumble 19 yards for a touchdown in last season's final game against New Orleans. It was the 2nd TD of his career, the first having come on a pass interception in his rookie year

COMMENT: From Coach Dick Nolan-"What I like about Bill is that he's very smart. He knows exactly what he's doing out there and can adjust to any situation.

COLLEGE: Played tight end and defensive end in earning 4 letters at Maryland State, Was All-Conference in 1966-67. Co-captain of the squad in his senior year, made the honor roll and the Dean's list, worked on the college newspaper and yearhook. Graduated with a degree in business education. PERSONAL: Born in Lancaster, S.C., where he still makes his home. One of eight children (4 brothers, 3 sisters). Married, wife's name is Linda and they are the parents of a son. Alex (8/21/73). Bill owns an auto and sporting goods store in Lancaster. Lists fishing, bowling, camping as hobbies.

(Ages shown in parentheses as of 9/1/75)



No. 50 CEASER EDWARD BELSER

Pos. Born Ht. Wt. College NFL Yr. Residence LB 9/13/44 (31) 6-0 205 Arkansas AM&N 8 Kansas City, Mo.

Joined 49ers: From Kansas City late in 1974 season.

PRO: Served on special teams the last three games of 1974 after being picked up from Kansas City. Drafted on the 10th round by Washington prior to the 1966 season. Played two years in Canada with the Edmonton Eskimos and five years with Kansas City. Considered an excellent special teams performer. Has played some defensive back and served as a kick returner with the Chiefs.

COLLEGE: Three-year letterman and starter at Arkansas AM&N where he was All-Southwestern Athletic Conference in both his junior and senior

seasons. Played both linebacker and in the defensive backfield.

PERSONAL: Graduated from Carver High School in his hometown of Montgomery, Ala, where he was an all-around athlete lettering in football, basketball and track and field. Married, wife's name is Evelyn and they are the parents of two children, daughter Cecilia, 9, and son Jason, 5.



No. 80 MICHAEL JOHN BETTIGA (Bet-TEE-ga)

Pos. Born Ht. Wt. College NFL Yr. Residence WR 9/10/50 (25) 6–3 193 Cal St.-Humboldt 2 Eureka, Calif.

Joined 49ers: No. 15 prior to the 1973 season,

PRO: An excellent all-around athlete who played in 10 games last season. Adds depth to the receiving corps and plays on special teams. Did not play during the 1973 season but put on needed weight and showed great improvement in 1974.

COLLEGE: Started for two seasons at Cal State-Humboldt, eaught 81 passes for 1,461 yan.s (18-y s.-per-catch avg.) and 13 TDs. Spent first two years of college career at College of Redwoods (Visalia, Calif.) where he carned two varsity letters each in basketball and track, one in football.

At Humboldt earned two letters in football, basketball and track, was All-Conference in both foot-

At Humboldt earned two letters in football, basketball and track, was All-Conference in both football and basketball and All-American in track in both his junior and senior years. In 1972 was NCAA college division champion in the 120-yd, high hurdles. Covered the distance in 13.8 seconds.

PERSONAL: Born in Scotia, Calif., went to Fortuna Union HS in Fortuna, Calif. Did not play high school football, but earned two basketball letters and four in track. Has two hrothers, one sister. Married, wife's name is Yvonne and they have a daughter, Maren (11/27/71). Mike teaches physical education at College of the Redwoods in the off-season.



No. 75 FORREST MURRELL BLUE
Pos. Born Ht. Wt. College
C 9/7/45 (29) 6-5 261 Auburn

NFL Yr. Residence 8 Los Altos, Calif.

Joined 49ers: No. I draft choice prior to the 1968 season.

PRO: An All-Pro center and Pro Bowl selection for the past four years. Despite some injury problems, has missed only two games in the last six seasons. Missed those two games last year when he fractured his nose and a cheek bone on the same play. Has scored one TD as a pro, a 25-yd. fumble return against New England in 1971.

COMMENT: From Forrest Blue on blocking responsibilities—'On running plays we stress area blocking rather than man-to-man. Our job is to clear a designated area. It prevents confusion and missed assignments if the

opposition suddenly decides to attack from different areas by stunting. That's why our backs so often shift directions. They're taught to run to daylight, specifically to a cleared area."

COLLEGE: Earned 3 varsity letters at center and some All-American recognition in his senior year. Played in the Blue-Gray, Senior Bowl and College All-Star post season games. Auburn captain his senior year. Also played baseball at Auburn, graduated with a degree in economics.

PERSONAL: Born in María, Tex., but grew up in Tampa, Fla. Married, wife's name is Anne, and they are parents of two daughters, Brandi Nichole (11/13/70) and Britney Lyn (11/5/72). Has a sales development and manufacturing company in Sunnyvale. Lists hobbies as golf, hunting and fishing.

(Ages shown in parentheses as of 9/1/75)



ALBERT M. (AI) CHANDLER

Ht. TE 11/18/50 (25) 6-3 229 Oklahoma Oklahoma City, Okla. Joined 49ers: In trade (draft choice) from Cincinnati prior to 1974 season. PRO: Drafted in the 2nd round by the Bengals in the 1973 draft but has played very little as a tight end, but quite a lot with the special teams. Rated as an outstanding blocker. Playing behind Bob Trumpy with the Bengals, Chandler caught no passes as a rookic, only one for nine yards

Off-Season

COLLEGE: Played on the same University of Oklahoma teams as Greg Pruitt and was named to several All-America teams. Was All-Big Eight in both his junior and senior years.

PERSONAL: Born in Oklahonca City where he was an outstanding athlete at Douglass High School. Not married.



No. 71 KEITH VICTOR FAHNHORST (FAHN-horst) Off-Season Wt, College 266 Minnesota NEL YE Residence 2/6/52 (23) 6-6 New Brighton, Minn. Joined 49ers: No. 2a (Del Williams was 2b) in draft prior to 1974 season.

PRO: Played tight end (his college position) during the pre-season of his rookie year but was working permanently at tackle where the 49ers had projected him by the time the league season began and is now considered one of the top young linemen to come into the NFL in quite awhile. Illness cost him some weight and strength during the latter stages of the season. but he never missed a game and turned in some strong special teams work. The problem overcome, he put on weight and worked on a strength program in the off-season.

COMMENT: From Coach Dick Nolan—"When this guy blocks he really fires out. He rolls up people like window shades." From Fahnhorst about his added weight—"I fires out. He rolls up people like window shades. From Falinhorst about his added weight—"I worked out on Nautilius machines at the University (Minnesota) at least three times a week after my weight started coming back (he was down to 231 at season's end in 1973), so I'm in shape. The added weight is all muscle. I know what's expected of me and I'm going to give it my best shot."

COLLEGE: Was regular tight end at Minnesota for three years, but, in the Gophers' run-oriented offense, caught only 28 passes for 416 yards and one TD during the three seasons. Was such a deviation of the property of the control of the c astating blocker, however, that he was All-Big 10 as a senior, played in the East-West Game and the

Senior Bowl. Majored in psychology.

PERSONAL: Born in St. Cloud, Minn. Went to St. Cloud Tech and earned three varsity letters as a tight end—linebacker, two as a basketball center and three as a discus thrower in track. Has two brothers and a sister. Married in the off-season, wife's name is Susan, Keith continued studies at

Minnesota in the off-season.



No. 30 DANIEL BRUCE GOSSETT

Born College Residence 220 Richmond 11/9/41 (33) 12 Cupertino, Calif. Joined 49ers: From Rams in trade (Kermit Alexander, draft choice) prior to 1970 season.

PRO: Like virtually every other place kicker in the NFL last year, Gossett PRO: Like virtually every other place kicker in the NFL last year, Gossett had some trouble adjusting to the new rules, plus he had the added handicap of having three different holders (Joe Reed, Tom Wittum, Hugo Hollas) during the season. Nonetheless, he hit 11 of 24 field goal attempts and 25 of 27 PATs in 1974 to bring his career total to 1,031 points to now rank 3rd among active scorers in the NFL at 1815 88 points totaled in 1974 were the lewest in his career for a single season. In his career he has hit 96.6% in 60 82% in VGs (21) of 360). His personal record for field weel distance is 5.1

PATs (376 of 383) and 60.8% in FGs (219 of 360). His personal record for field goal distance is 54 yards (also a 49er record) against New Orleans in 1973. In that same season he had a consecutive FG streak of 13 over a five-game period that ranks as the 2nd-longest such streak in NFL history (Jan Stenerud had one of 16). Cossett also holds the 49er single-game FG record, five for five against

Denver in 1973

COMMENT: From Gossett-"I realize I'm not going to make all of my kicks, that would be un-COMMENT: From Gossett—"I realize I'm not going to make all of my kicks, that would be unrealistic, but the longer I have to work with a holder the better chance I have. The holder is about 85 percent of the success in field goal kicking, especially from outside the 25-yd. line. He has to get the ball down fast, laces facing away. It's a matter of timing and the center has a big part, too, because the snap has to be good. The sooner the ball is down, the better chance the kicker has."

COLLEGE: Gossett played for three different colleges in Virginia and Pennsylvania, wound up as a punter and place-kicker at Richmond.

PERSONAL: Born in Canonsburg, Pa. and attended Cecil Township HS. Now lives in Cupertino, Calif., and has been active in The Bay Area as chairman of the annual March of Dimes pro athlete decathlon, has done Chamber of Commerce public relations work and been the "color"

(continued on next page)

(Ages shown in parentheses as of 9/1/75)

BRUCE GOSSETT (continued)

commentator on area broadcasts of profesisonal soccer. Married, and he and wife, Teanette, are parents of two children, daughter Kimberly Renae (4/12/60), and son Danny (11/4/66). Is marketing director for a savings and loan company in the off-season.

GOSSI	ET'S	SCOR	LING	REC	ORD	GOSS	ETT'S	FIEL	DGOA	LACC	URA	CYREC	ORD
	XPA	XPM	FGA	FGM	Pts.		1-19	20-29	30-39	40-49	50-59	Total	Long.
1964	33	31	24	18	85	1964	4-4	3-6	6-8	3-4	0-2	18-24	44
1965	32	30	26	15	75	1965	6-7	2-3	3-6	4.9	0-1	15-26	49
1966	29	29	49	28	113	1966	14-14	5-8	7-14	2-13	0-0	28-49	48
1967	48	48	43	20	108	1967	5.5	9-13	2-10	4-10	0-5	20-43	47
1968	37	37	.3.1	17	88	1968	5-6	8-10	4-7	0-7	0-1	17-31	.37
1969	36	36	34	22	102	1969	7-7	8-8	6-7	1-11	0-1	22-34	44
1970	41	39	31	21	102	1970	5-6	7-7	2-5	7-10	0-3	21-31	48
1971	32	32	36	23	101	1971	7-7	5-5	6-13	5-11	0-0	23-36	48
1972	42	41	29	18	8.5	1972	4-4	4-5	4-4	5-12	1-3	18-29	50
1973	26	26	33	26	104	1973	4-4	9-12	8-9	4-7	1-1	20.05	54
1974	27	25	24	11	58	1974	2.2	5-7	2-3	2-12	0-0	11-24	46
Totals	383	376	360	219	1031	Totals	63-66	67-74	50-86	37-106	2-17	219:360	54



No. 43 WINDLAN EDSEL HALL off-Season Wt. College 175 Arizona State Pos. Born Ht. Residence 3/11/50 (25) 5-11 San Jose, Calit.

Joined 49ers: No. 4 choice prior to 1972 season.

PRO: Rapidly becoming recognized as one of the hardest-hitting defensive backs playing. Though small for the task, Hall took over for injured Mel Phillips as starting strong safety last year and did an outstanding job. Had been scheduled as starting free safety, a job which he had won in the 1973 season. Has also played cornerback. Has intercepted two passes, one his rookie year, one in 1973, but has scored two TDs, both on recoveries. His 66-yd, return of a lumble recovery against Philadelphia in 1973 ranks 3rd on the 49er "longests" list.

COMMENT: From Hall-"I've always been small for this game. In college I was one of the lightest guys on the team at 165 pounds. But I've never looked at my weight as a big thing. Most runners are shedding tacklers or looking for openings when I get to them. I usually have momentum built up so when I hit them I weigh as much as they do."

COLLEGE: Gained the optimum respect as a collegiate cornerback in that opponents didn't throw in his direction very much. Starter for three years. Senior year was credited with 54 massisted tackles, 19 pass deflections and six interceptions. Majored in mathematics at ASU, with secondary education and physical education as minors.

PERSONAL: Born in Los Angeles, but graduated from Gardena, Calif., High School, Has three brothers, one sister. Brother Reedy also played defensive back at ASU and received a tryout as a free agent with the 49ers last year. Windlan is not married.



No. 86 CEDRICK WARD HARDMAN Off-Season Ht. Pos. Born Wt. College Residence 10/4/48 (26) 6-4 251 North Texas Redwood City, Cal. 6 Joined 49ers: No. 1a prior to the 1970 season (1b was Bruce Taylor).

PRO: Begins his 5th year as a 49er starter. Recognized as one of the most formidable pass rushers in the NFL. In five seasons has been credited with 61 single-handed QB sacks. Has tremendous speed and agility combined with size. Had knee surgery in 1972, but is fully recovered. Started in the Pro Bowl after the 1971 season.

COMMENT: From Hardman-"I kinda play like I live-one day at a time. The only career goals I set concern the upcoming game. I have to beat my man and do the job I'm supposed to do. If I can do that, whatever long-range goals there are will be reached."

COLLEGE: Late-blooming college performer who finally settled at defensive end as a senior and turned in a sensational final year. Originally reported to North Texas State as a 5-11, 185-pound ireshman, worked at both offensive and defensive back. By his junior year, however, he weighed 240, stood 6-3 and became an immediately successful defensive lineman. As a senior, he was AU-MVC, played in both Blue-Gray and Senior Bowl games, in each of which he was selected the outstanding defensive player. (continued on next page)

(Ages shown in parentheses as of 9/1/75)

CEDRICK HARDMAN (continued)

PERSONAL: Born in Houston, Tex., where his family still lives. Graduated from Houston's Carver HS where he was a hasketball player (guard and forward), a baseball player (pitcher) as well as a football player. Now lives in The Bay Area with wife, Carolyn, son Clayton and daughters Trenay and Tyesha. Tyesha was born this past off-season. Has done some acting for both movies and television.



No. 63 EDGAR C. HARDY Off-Season Pos. Born Wt. College Residence 3/11/51 (23) 6-4 242 Jackson State 3 Redwood City, Cal. Joined 49ers: No. 7 choice prior to the 1972 season.

PRO: Missed all of last season, the second consecutive year he has been bedeviled by knee problems. Has unusual speed and quickness, considered

especially effective as a pulling guard.

COLLEGE: Lettered four years at guard at Jackson State. Majored in education and made the college honor roll three of his four years. Earned

award as outstanding downfield blocker. PERSONAL: Born in Hagee, Miss., graduated from Harper HS in Mendenhall, Miss. Has three brothers, four sisters. Lives in Redwood City, Calif., in the off-season. Worked in San Francisco's juvenile hall in the

off-season. Married, wife's name is Fannie.



No. 59 WILLIE MILES HARPER Off-Season Born Wt. College NFL Yr. Pos. Ht. Residence 7/30/50 (25) 6-2 215 Nebraska San Jose, Calif. 3 Joined 49ers: No. 2 choice prior to the 1973 season.

PRO: Has developed into what his coaches think is one of the fine young linebackers in the game. Became a starter in the fourth game of his rookie season after the regular was injured and has not relinquished the job. Started and played in all 14 1974 games. Has great speed and range and is a sure

COMMENT: From Harper, a defensive end in college—"After a couple of years at linebacker, I think I'm beginning to be a little comfortable in the position. Actually, it wasn't that rough a transition. I played what we called an 'up' end in college and did a lot of the same things a linebacker does. What I need to do now is improve in all areas and polish my knowledge of our overall defense." COLLEGE: Consensus All-America defensive end for two years after earning sophomore Lineman of the Year honors. Earned three varsity letters at Nebraska, played some middle guard and running back before settling in as a defensive end. Had a career record of 178 tackles (90 unassisted), including 40 in which he threw opposing ball earriers for a remarkable 258 yards in losses.

PERSONAL: Born in Toledo, Ohio, earned two football letters, three in basketball and one in track (discus) at J. W. Scott High School. Football coach there was former Nebraska and Cardinal great, Bill "Thundor" Thornton. Has one brother, four sisters.



No. 53 TOMMY LEE HART Pos. Born Ht. Wt. College

249 Morris Brown 11/7/44 (30) 6-4 Atherton, Calif.

Joined 49ers: No. 10 choice prior to 1968 season.

PRO: Starting left defensive end for the past five seasons, Hart has developed into one of the most dependable and effective players on the 49er roster. In his five seasons as a starter he has averaged 15 single-handed sacks roster, in his nive seasons as a starter he has averaged 15 single-handed sacks and 76 unassisted tackles a season, an outstanding and consistent performance. Opponents' respect shown by his having drawn 121 doubleteam blocks in 1974 play. Has great speed (4.7 seconds for 40 yds. in gear), ran a fumble recovery 63 yds. for a TD four years ago against St. Louis. Came to the 49ers as a 213-pound linebacking prospect. Maintains a rigid weight training

Off-Season

Residence

comment: From Hart on leadership—"I like to let my actions speak for me, I'm kind of quiet. Sometimes I do get emotional and say how I feel. I think you can talk all you want, but you still have to do it out there on the field; if not, you're not doing a thing."

College: Earned four varsity football letters as a "both ways' performer, playing offensive guard and offensive tackle, defensive tackle and defensive end. He was All-Conference three years.

guard and othersive tackle, defensive tackle and defensive that the was Alt-Colletence three years, second-team NAIA All-American his senior year. Also has three letters in track as a sprinter/shot putter. Had a :09.7 in the 100-yd, dash, :48.0 in .440-yd, dash.

PERSONAL: Born in Macon, Ga., one of 8 children (2 brothers, 5 sisters). Attended Ballard Hudson High School in Macon, Married, wife's name is Cherrie, and they have three daughters, Sebrina (12/6/65), Ywakita (10/21/68) and Tanya (12/27/71). Tommy has worked as a counselor at the Youth Guidance Center for the past several years in the off-season.

(Ages shown in parentheses as of 9/1/75)



No. 20 MICHAEL RAPHAEL HOLMES

Pos. Ht. Wt. College NFL Yr. 6-2 11/18/50 (25) 193 Texas Southern

Texas City, Tex.

Off-Season

Off-Season

Uniontown, Pa.

Residence

Residence

Joined 49ers: No. 1 draft choice prior to 1973 season, not active until 1974. PRO: Played in 13 games last year, some of them as starting free safety.

Intercepted three passes and returned them 26 yards. Was top 49er kickoff return man with 25 for 612 yds and a 24.5 average. Ranked 6th in the NFC in that department. Also returned nine punts for 45 yards. Was named to All-Rookie team by Pro Football Weekly, Was considered a rookie last season because injury had prevented him from officially reporting to the 49cr camp for 1973. Fluid, smooth athlete with outstanding speed, great agility

and jumping ability.

COLLEGE: Set a Texas Southern career record for interceptions at 20 over a four-year period as a varsity starter. Also set the school's single-season record of nine as a junior. Called the team's defensive signals as a senior, unusual for a free safety. In his first year ITSU, Holmes was the only freelman starter, intercepted six passes as a safety. Switched to receiver as a sophomore and hecame the team receiving leader with 23 catches for 354 yards. Back at safety the next year he intercepted nine passes, then five more as a senior to set his record. Was selected to play in the College All-Star Game, but injury forced him out,

PERSONAL: Born in Galveston, Tex., and carned three varsity letters each in football and busket-ball, two in baseball as a third baseman. Played at Ball High School in Galveston, where he was 1 orn, but actually grew up in Palmetta, La., before his family returned to Galveston. Married, wife's name is Rosa. They have a daughter, Lisa Michele (4/6/72).



No. 56 ROBERT JUAN HOSKINS Off-Season Pos. Born Ht. Wt. College NEL YE. Residence 6-3 251 Wichita Redwood City, Cal. 9/16/45 (30)

Joined 49ers: No. 16 draft choice prior to 1969 season, activated in '70.

PRO: San Francisco's top defensive tackle last year after an inspirational victory over Hodgkin's Disease in the off-season between the 1973 and 1974 seasons. Despite major surgery and treatment, he never missed a game in 1974, started all 14 games. Joined the 49ers as rookie offensive guard, was switched to defense prior to the 1971 season. Scored the clinching TD in the NFC playoff game four years ago against Washington when he recovered a fumble in the end zone. Played defensive end and tackle for Seattle in the old Continental League for a year before joining the 49ers.

COMMENT: From former 49er defensive line coach Paul Wiggin (now

head coach, KC Chiefs)—"Bob graded out as consistently our most reliable defensive lineman last year. His techniques were good, he used his strengths well. No question he came back all the way

and did a fine job for us."

COLLEGE: Played one season of varsity football at Wichita State University as a fullback and defensive end before going into the Continental League. Also carned a varsity letter in track as a

PERSONAL: Born in Highland, Ill., went to Edwardsville, Ill., HS where he also lettered in baseball and track. Has three sisters, five brothers. Married, he and wife, Carolyn, have two sons, Steven (4/6/62) and Robert J. III (2/15/68), and two daughters, Jacqueline Christene (3/5/60) and Kathryn Denise (8/7/63). Works for Bank of America in the off-season.



No. 54 THOMAS M. HULL Wt. College 229 Penn State Born Ht. 6/30/52 (23) 6-3

Joined 49ers: No. 12 draft choice prior to the 1974 season.

PRO: Played in 13 games last year, most of the time as a special teams member, but did see quite a bit of action at middle linebacker and was credited with a good learning year by his coaches. Highly-intelligent player with good defensive instincts. Strong tackler.

COMMENT: From Hull-"I'm a high tackler, normally. I really enjoy a good, high hit, but in the pros even those players considered as smaller backs are hard-hitting as well as quick. I've had to drop down lower to insure the tackle."

COLLEGE: In senior year at Penn State was starting inside LB on team's nationally 3rd-ranked defensive unit. Was credited with 92 tackles and two interceptions, one intercept with a 27-yd, return for a TD against Pitt. Played in the 1972 Cotton Bowl in the Penn State win over Texas, and in the exciting 1974 Orange Bowl win over LSU. Graphics design major at

PERSONAL: Born in Cumberland, Md., but went to high school in Uniontown where he earned three letters each in football and basketball, one in baseball and two in track (HJ,LJ). Married, wile's name is Lauren, and they are parents of two children, son Eric (7/25/70) and daughter Allison (1/20/73).

(Ages shown in parentheses as of 9/1/75)



No. 40 WILBUR JACKSON

Wt. College Bern Pos. 11/19/51 (23) 6-1 205 Alabama

Joined 49ers: No. 1a-74 (1b was Bill Sandifer).

PRO: Scored a sensational rookie season despite the fact that he reported to training camp with a severely injured ankle and was never really 100% to training camp with a severely injured ansite and was never least 100 % through the season. Was everything he was expected to be, the bum ankle notwithstanding, as he rushed for 705 yards in 174 carries, 4.1 per carry average, caught 23 passes for 190 yards and two TDs, returned five kickoffs for 103 yards. Had a longest of 64 yds. against Detroit and has three games in which he rushed for 91 yards (14 carries vs. St. Louis; 14 carries vs. Detroit; 19 carries vs. Cleveland). Was named "NFC Rookie of the Year" by Sporting News and to the All-Rookie team by Pro Football Weekly. Was first rookie to lead 49er rushing since Ken Willard did in 1965

COMMENT: From Wilbur Jackson—"Last year proved what every running back knows—you don't go anywhere if your line isn't 100 percent. We have some fine linemen, but, last year, because of injury, the coaches had to make changes almost every week. We couldn't get our timing down. I know I can run. It's blocking I have to concentrate on, I felt I improved last year, I'm picking un

lineLackers better on blitzes. Where I still need work is on blocking for running plays.

COLLEGE: At Alabama, despite the fact the team rotated its backfeld units, Jackson amassed a 3-yr. total of 1,537 yards on just 212 carries for a brilliant 7.2-yds. per carry average. Scored 17 TDs. Was a member of Alabama's Orange (1972), Cotton (1973) and Sugar (1974) Bowl teams (the Tide was 32-1 during his tenure there), as well as the Scnior Bowl in 1974. Injured in the Coaches All-America Game.

PERSONAL: Born in Ozark, Ala., graduated from Carroll High School there where he earned two letters as a wide receiver, three as a basketball forward and two as a baseball outfielder. Not married.

Has the brother, two sisters. Family still lives in Ozark.



No. 37 JAMES EARL JOHNSON Born Wt. College CB 3/31/38 (37) 6-2 187 UCLA

Off-Season Residence 15 San Carlos, Calif.

Off-Season

Ozark, Ala.

Residence

Joined 49ers: First of three first-round draft choices (Bernie Casey, Billy Kilmer were the others) prior to the 1961 season.

PRO: The most respected 49er of them all, Jimmy came back from an injury-searred 1973 season to have one of his better years in 1974, and one of his better years is about as good as they get. Last year intercepted three passes and returned them 50 yards to bring his career totals to 44 interceptions for 598 yards returned, both figures 49er team records. Was named to the Pro Bowl for the fifth time. Won the PFWA George Halas Award (denoting courageous play) following the 1971 season. Last year was his 13th as a 49er defensive secondary starter, now ranks fourth among the top 10

active interceptors in the NFC, which also makes him the fourth-leading active interceptor in the NFL. Broke in as a rookie defender, intercepted five passes and returned them 116 yards. Switched to offensive the following year, wound up the team's leading receiver with 34 catches for 627 yards, four TDs. Went back to defense in 1963. Won the 49ers' Len Eshmont Award after the 1969 season. COMMENT: From Fred Biletnikoff, Oakland Raiders-"He's still as good a defensive back as any playing because he still covers by relying on his quickness and reactions, the physical things. Not many people challenge him. The number of years he has played hasn't taken anything away from him to be a superposed by the control of the superposed hasn't taken anything away from him to be a superposed by the superposed hasn't taken anything away from him to be a superposed by the superp

COLLEGE: Played wingback and defensive back in earning 3 varsity football letters at UCLA. one at Santa Monica City College. Also was an outstanding track man at UCLA with a :13.9 flight of high hurdles and a 25-foot broad jump to his credit. Was an honor roll student in his junior and

PERSONAL: Born in Dallas, Texas, but graduated from Kingsburg. (Calif.) High School. Has two vothers (including former Olympic decathlon champ, Rafer) and two sisters. Enjoys off-season travel, has toured Europe, parts of the Orient and Pacific, Africa and South America. Married, wife's name is Gisela.

	JOHN	SON'S 49er	CAREER	RECORD:	INTERCE	PTIONS	
Year	No.	Yards	TDs	Year	No.	Yards	TDs
1961	5	116	0	1969	5	18	0
1962	(Pla	yed offense. S	ee above.)	1970	2	36	1
1963	2	36	0	1971	3	16	0
1964	3	65	0	1972	4	18	0
1965	- 6	47	0	1973	4	46	0
1966	4	57	1	1974	3	50	0
1967	2	68	0		-		-
1968	1	25	0	Totals	44	598	2

(Ages shown in parentheses as of 9/1/75)



No. 48 SAMUEL LEE (Sammy) JOHNSON

Off-Season Pos. Born Wt. College 223 North Carolina NFL Yr. Residence High Point, N.C. 9/22/52 (22)

Joined 49ers: No. 4b. 74.

PRO: Impressive rookie performance in which he carried the fall only 44 times but managed 237 yards for a 5.4 per try average and two TDs. First

time he handled the ball in regular season play resulted in a 9-yd. sprint for a TD against New Orleans. Also caught 11 passes for 106 yards, returned two kickoffs for 31 yards. Good speed, balance and excellent moves.

COMMENT: From Johnson-"I was a quarterback and linebacker before they made me a runner at North Carolina, I was a first and third down specialist and I carried the ball every time I went into the game, so I know that I still have a lot to learn about blocking. I don't see any reason why I can't do it. It's just a

matter of desire and application."

COLLEGE: As a senior at North Carolina gained 1,012 yards, scored eight TDs in just 180 carries. Lettered three years at North Carolina as a halfback, but also played some linebacker as a sophomore. Captained the team as a senior. Also won a track letter as a discus thrower. Came to NC as a quarterback.

PERSONAL: Born in Burlington, N.C. Was a prep All-American as a QB at High Point Central HS. Played guard and forward in basketball, centerfield and pitcher in baseball and competed in the

long jump, high jump, discus and shot put in track. Single.



ROLF FRANK KRUEGER No. 78

Off-Season Wt. College 253 Texas A&M Pos. Born Ht. Residence DT 12/8/46 (27) 6-4 7 Redwood City, Cal.

Joined 49ers: Off-season trade (draft choices) from St. Louis prior to

the 1972 season.

PRO: Had a long bout with injury last year and saw action in only nine games, but underwent a strenuous off-season rehabilitation program and is fully recovered from last year's woes. Has played both at DE and DT since coming to San Francisco after playing out his option with the St. Louis Cardinals in 1971. Was a 2nd-round draft choice at St. Louis prior to the

COLLEGE: Followed older brother Charlie's footsteps at Texas A&M where he was an outstanding defensive lineman, a three-year letterman and

an All-American in his senior year.

PERSONAL: Born in Bryan, Texas, where he went to high school and was recognized as one of the top prep players in the state. Now lives in the Bay Area full time. Like Charlie, Rolf is an active hunter and fisherman. Single.



No. 49 RALPH LOUIS McGILL

Pos. Born Wt. College Ht. 4/28/50 (25) 5-11 183 Tulsa

Off-Season Residence Houston, Tex.

Joined 49ers: No. 2a (Jean Barrett was 2h) draft choice prior to 1972 SERSON.

PRO: Coming off a good 1974 performance in which he finished the year as starting free safety, led the club in interceptions (5) and returned 20 punts

for 171 yards. In his three-year career to date has returned a total of 64 punts for 571 yards and an 8.9 average to rank 12th among active punt returners in the NFC. Has also done some kickoff returning for the 49ers, but not last year. As a rookie at Atlanta (10/29/72), he fied NFL record and set 49er record for number of punts returned in a single game with nine for 109 yards in returns. Longest in his career thus far has been 54 yards.

Happy-go-lucky guy with the biggest smile in the NFL.

Happy-go-lucky guy with the biggest smile in the NFL.

COMMENT: From McGill on his habit of having a lot to say during a game—"I talk all the time because I want the other players to think about me instead of the ball. That's when you get yourself in trouble, when you start to worry about what I'm going to say instead of what I'm going to do. I've always been like that, but I really don't like to fight. You can get hurt fighting."

COLLEGE: Two-year Tulsa letterman after transferring from Northeastern (Okla.) where he was a junior college All-American. Returned 28 punts for 285 yards and one TD, 21 kickoffs for 500 yards and a TD, and had two interceptions for 71 yards returned in his senior year. Played in the East-West Carno. Senior Bard.

East-West Game. Senior Bowl.

PERSONAL: Born in Thomasville, Ga., but graduated from Sebring High School, Sebring, Fla., where he also played baseball. Has two brothers, two sisters. Married, wife's name is Janice, and they have a daughter, Toran Yvette (2/8/73).

(Ages shown in parentheses as of 9/1/75)



WILLIAM EDMOND (Billy) McKOY No. 58

Off-Season Ht. NFL Yr. Residence Pos. Wt. College Born 6-3 Purdue LB 7/17/48 (27) 226 5 San Mateo, Calif.

Joined 49ers: As free agent prior to 1974 season.

PRO: Saw action in all 14 games last year primarily as a special teams performer but is considered a reliable backup linebacker and did quite a bit of work in that role. Was a 5th-round draft choice of the Denver Broncos in the 1970 draft. Traded by the Broncos to Houston prior to the 1973 season, stayed with the Oilers through 1973, but waived in 1974 and picked up by the 49ers.

COLLEGE: Was a 2-yr. starter at Purdue where he played both linebacker and defensive end. Was also tried as tight end in his sophomore season.

Graduated with BA in physical education.

PERSONAL: Born in Winston-Salem, N.C., and graduated from Atkins HS in his hometown,



No. 84 THOMAS GORDON MITCHELL

Off-Season Pos. Ht. Wt. College NFL YE Residence Born 6-3 215 Bucknell 0 Reistertown, Md. TE 8/22/44 (31)

Joined 49ers: In trade from Baltimore (draft choices) prior to 1974 season. PRO: Became starting tight end at the outset of the 1974 season and turned in a good year, both as a receiver and blocker. Caught 19 passes for 262 yards with biggest day being three catches for 39 yards against Oakland. Had a strong six-year career, during which he beat out both John Mackey and Raymond Chester for the starting job, with Baltimore after being No. 1 draft choice of the Oakland Raiders prior to the 1966 season. Joined the Colts in 1968. His career totals now read 175 catches for 2,349 yards (13.7 avg.) and 20 TDs. Best year so far was 1972 with 40 catches for 494 yards and four TDs. Best single game was against Jets in 1972 when he caught cight passes for 114 yards. Played some wide receiver for the Colts.

COMMENT: From Mitchell concerning 49ers' 1974 passing game—"A young quarterlack tends to shy away from going to the tight end because he realizes there are all kinds of people like linebackers and the free safety roaming around in the middle. Because of his inexperience, he has trouble reading where they are. As he plays more and becomes more sure of himself, he begins to utilize his tight end more.

COLLEGE: Was the leading collegiate receiver in the East during all three varsity seasons at Bucknell compiling 2,358 yards and 18 TDs with 173 receptions. Bucknell's all-time leading receiver. First team Little All-America junior and senior years.

PERSONAL: Born in Newport, R.I., but went to Plymouth-Whitemarsh High School in suburban Philadelphia. Married, wife's name is Ella. They have two daughters. A scratch golfer, Tom owns and operates, with his father, a golf complex in the Baltimore area.

MITCHELL'S CAREER RECORD:

RECEIVING (First year with Oakland, 1968 through 1973 with Baltimore)
Year Caught Yards TD Year Caught Yards 1966 301 1972 40 494 1968 6 117 ä 1973 1969 g 1974 199 19 262 1970 20 261 4 1971 o 402 Totals 2349



MANFRED MOORE No. 45

Off-Season

Pos. Ht. Wt. College NFL Yr. Born Residence RB 12/22/50 (24) 6-0 194 So. California 2 Reseda, Calif.

Joined 49ers: No. 9 draft prior to 1974 season.

PRO: Sound, solid ball player who made a strong impression as a rookie not just because of running ability, but also blocking ability and consistently intelligent play, particularly as an outstanding special teams man. Carried just 10 times for 24 yards, but seored the 49ers' first TD of the 1974 season on a 3-yard run against New Orleans. Caught 2 passes for 29 yards, returned 18 kickoffs for 397 yards, longest of 51, and returned five punts for 149 yards, longest being 88 yards for a TD against Atlanta (11/24/74). That ranks as the 2nd-longest punt return in 49er history. Tough wedgebreaker.

COMMENT: From Moore on wedge-breaking-"There are two wedges to get by, the first set of five guys and then the guys directly in front of the returner. The first group you can get by on just

(continued on next page)

(Ages shown in parentheses as of 9/1/75)

MANFRED MOORE (continued)

speed, unless someone gets you from the side. Several things can happen when you reach the next group. My initial thought is to try and knock the blockers back into the ball earrier. I just try to get some kind of a hit on as many blockers as I can."

COLLEGE: Earned three letters at Southern California, was starting fullback through most of his senior season. Career totals 103 carries for 517 yards, 27 pass receptions for 229 yards. Was utilized primarily as a blocking back.

PERSONAL: Born in Martinez, Calif., but grew up in Southern California and went to San Fernando High School where he was a prep All-American. Married, wife's name is Ann, and they have two sons, Jason. 5, and Darrell, 2. Manired worked in the administrative offices of the USC medical center in the off-season.



No. 57 FRANK HEMBRE NUNLEY Dff-Season Pos. Born NFL Yr. Ht. Wt. College Residence LB 10/1/45 (29) 6-2 230 Michigan 9 Los Altos, Calif.

Joined 49ers: No. 3 draft choice prior to the 1967 season.

PRO: Like so many 49ers last year, Nunley was somewhat hobbled by injury, missed a game, but managed to stay in action through most of the season. Was starting middle linebacker and was second on the squad in interceptions with four and 30 yards in returns. His career interception total now stands at 12 for 104 yards. Intelligent player noted for his unending enthusiasm.

COMMENT: From Nunley regarding his philosophy on defensive signal ealling-"I study the NFL offenses as much as any defender in the game, but.

I make a mistake, but I always try something I think will work. There are times when you gamble and it pays off. There are other times when it doesn't, but you can't let yourself get too conservative." COLLEGE: All-Big 10 for two years in carning three varsity letters at Michigan as a linebacker. Played on Michigan's Rose Bowl team, in Blue-Gray and Senior Powl games. Also lettered in

haseball. Majored in education.

PERSONAL: Born in Florence, Ala., but grew up and attended high school in Belleville, Mich. Now lives full time in The Bay Area (Los Altos), and works with Bank of America in the affiseason. Has a younger sister. Married and he and wife, Lynn, have two sons, Frank III (9/2/70) and James Christic (11/5/71).



WILLIS THOMAS (Tom) OWEN No. 14 Pos. Born Ht. Wt. College 194 Wichita 6-1 9/1/52 (22)

Off-Saason NEL YE Residence 2 Redwood City, Cal.

Joined 49ers: No. 13 draft choice prior to the 1974 scason.

PRO: Emergence in the second half of the 1974 season marked him as a top prospect as NFL quarterback. Started seven games in 1974, proved an accurate, strong thrower who can take punishment and survive. More traditional drop-back QB than scrambler, Owen completed 88 of 184 pass attempts (47.8%) for 1,327 yards and 10 TDs as a rookie, was the starting QB in the five final games, four of which San Francisco won. Higgest probfem of course, was inexperience, he was sacked 25 times for 202 yards in losses, but showed courage and toughness, as well as a strong arm. Was named to the All-Rookie team by Pro Football Weekly at the conclusion of the season.

COMMENT: From Steve Tensi, former pro QB and Owen's college coach-"What Tom was able to do last year came as no surprise to me. I always figured that, if we had had any help for him at Wichita, he would have been a cinch All-American. As it was he did a fine job even though he was running for his life much of the time."

COLLEGE: As Wichita senior completed 47% of his passes for 1,300 yards and eight TDs. Was three-year starter at Wichita becoming the QB following the tragic air crash that virtually wiped out the school's football team. Once threw two TDs in the final two minutes to win a game against Arkansas, 14-12.

PERSONAL: Born in Shreveport, La., but went to Turner High School in Kansas City, Kans., where as a senior he completed passes for more than 1,700 yards, 12 TDs. Turner officially retired his jersey (No. 9) during a "Tom Owen Day" ceremony there this past off-season. Tom moved to Redwood City after completing off-season work at Wichita last summer. Single.

(Ages shown in parentheses as of 9/1/75)



No. 66 BOB PENCHION

Pos. Born Ht. Wt. Collège NFL Yr. Residence G 8/11/49 (26) 6-6 252 Alcorn A&M 4 Sheffield, Ala. Joined 49ers: Tust before first league game of 1974 season via a trade with

Buffalo for a draft choice.

PRO: Played in seven games last year, filling in ably when injuries decimated the offensive line. Can play tackle as well as guard. Selected on the 5th round of the 1972 draft. Outstanding size, good speed and quickness. Expected to improve with experience.

COMMENT: From Bob Penchion—"I have had a chance to sharpen my play in our practices against Cedrick Hardman and Tommy Hart. It helps

me in the games having been in front of those guys all week."

COLLEGE: Selected to several All-America teams as a guard and tackle at Alcorn. Teams on which he played had an overall record of 30-12. Chosen to play in the Senior Bowl game.

PERSONAL: Earned B.S. degree in Health and Physical Education. Wants to become a professional in the field of recreation, also interested in teaching and coaching. Bob is married, wife's name is Clara. Lists music and traveling as hobbies. Born in Town Creek, Ala.



 No. 69
 WOODROW (Woody)
 PEOPLES
 Dff-Season

 Pos.
 Born
 Ht.
 Wt. College
 NFL yr.
 Residence

 G
 8/16/43 (32)
 6-2
 258
 Grambling
 8
 Birmingham. Ala.

Joined 49ers: Free agent prior to the 1968 season.

PRO: Injuries limited Woody to 10 games last season. Has been a starting guard for the last six years and played in the Pro Bowl after the 1972 and 1973 seasons. Strong and fast, is considered a model pulling guard. Spent two years in the service before coming to the 49ers as a free agent. First Grambling player the 49ers ever had.

COMMENT: From Woody Peoples on the 49er offensive line—"We are certainly improved. Line Coach Dick Stanfel has taught us proper blocking techniques which have helped our running game."

COLLEGE: Three-year varsity letterman guard for Grambling, and allleague choice in his senior year. Played in the Orange Blossom Classic. Last college season was in 1965. Majored in business and social science.

PERSONAL: Born in Birmingham, Ala., oldest of four brothers. Woody has business interests there. Married, wife's name is Viola and they have two daughters, Tracy, 9, and Danielle, 4.



Joined 49ers: No. 5 draft choice prior to the 1965 season.

PRO: One of the hardest hitters in the game. Has broken his right arm in each of the last three seasons but played anyway with a cast on the arm until last season when both his arms were broken. The double breaks limited him to six games. Both arms are now healed as Mcl enters his 10th year with the 49ers. Very tenacious defender, voted the 49ers Len Eshmont Award in 1973 for courageous and inspirational play. Has started at strong safety for five years. Intercepted one pass last season returning it 27 yards to bring his career interception to seven for 89 yards, including one for a 35 yd. TD.

COMMENT: From Mel Phillips— "When you come into the league, it's because you want to play football, and you can't play this game without pain. The faster you learn this, the better off you'll be. My daughter Paulette had seen my cast so much, she thought every 49er was supposed to get one. She knows now it isn't part of the equipment."

COLLEGE: Lettered two years as halfback and played both offense and defense on team that won the CIAA championship for North Carolina A&T. In the title game he intercepted two passes, secred two TDs. As a senior at A&T. carried the ball 100 times for 648 yards, 11 TDs. caught 19 passes for 277 yards, 4 TDs. Also carned two swimming letters. All-CIAA in football as a senior.

PERSONAL: Born in Shelby, N.C. Has an older brother. Has worked, along with teammate Tommy Hart, at the Youth Guidance Center in San Francisco in the off-season. Is a regular with the 49er basketball team in the off-season. Wants to go into physical therapy work when football days are over. Married, he and wife, Patricia, have two daughters, Paulette (6/4/67), and Yvette (5/9/73).

6-4

(Ages shown in parentheses as of 9/1/75)



No. 76 LEONARD EMIL ROHDE Pos. Born Ht. Wt. College

4/16/38 (37)

NFL Yr. Residence 16 Redwood City, Cal.

Joined 49ers: No. 5 draft choice prior to the 1960 season.

PRO: The rugged veteran has played in 208 consecutive regular-season games along with five other playoff games to hold the 49er record in that department. Has been a starting offensive tackle for the 49ers for 13 seasons after seeing some defensive duty in the early stages of his career. His teammates voted him the coveted Len Eshmont Award last season for courageous and inspirational play. Has served as 49er player representative.

248 Utah State

COMMENT: Len Rohde on the 1974 season—"It was frustrating but we never quit and we were never blown off the field. I think this says a lot for the character of the 49ers. It also says a lot for the future of the 49ers. We

the character of the 49ers. It also says a lot for the future of the 49ers. We have some outstanding personnel just starting to come into their own and our running back situation was never better."

COLLEGE: One of a number of outstanding professional football players to come from Utah State, Robde was a 3-year regular and captained the team his senior year. Was All-Conference and team's MVP. Completed work on Master's degree at San Jose State in the summer of 1969.

PERSONAL: Born in Palatine, Ill., and graduated from high school there. Married, and he and wife, Beverly, have a son, Daniel Evans (1/5/69). Len is in business with teammates Randy Beisler and Cas Banaszek in a cocktail lounge in Los Altos, Calif. Len has served as chairman of the Northern California Chapter of the Arthritis Foundation the past two seasons and has sponsored a celebrity golf tournament (in which he does not play, just referees) for the past three years.



No. 60 PATRICK (Bill) SANDIFER

NFL Yr. Residence

DT 1/5/52 (23) 6-5 278 UCLA 2 Oceanside Calif.

Joined 49ers: No. 1-b prior to the 1974 season (1-a was Wilbur Jackson).

PRO: Missed most of his rookie season recovering from knee surgery. Injured the knee in the Coaches' All-America game prior to the 1974 season-Recovered in time to see action in the last five games of the season and was used mainly in passing situations where he impressed with his strong inside pass rush. Tremendous size and good agility, all he lacks is experience.

COMMENT: From former defensive line coach Paul Wiggin (now head coach at Kansas City)—"The first game he played as a pro he showed strength, penetration and pursuit, When you get a guy with these three assets and athletic ability to boot you certainly expect good things to happen."

COLLEGE: Transferred to UCLA from Mira Costa JC. Was named UCLA's MVP on defense his senior year after being credited with 86 tackles for the year. Was chosen as outstanding defensive player in the East-West Shrine Game following the 1973 season.

PERSONAL: Born in Quantico, Va., attended Oceanside (Calif.) HS where he earned three football letters while playing both offense and defense. Also lettered in basketball and track. Has two brothers. Is married, wife's name is Penny, and they have a daughter, Heather, age two.



No. 33 JOHN SAUNDERS

Off-Season Residence

Pos. Born Ht. Wt. College NFL Yr. Residence CB-S 4/29/50 (25) 6-2 196 Toledo 4 Toledo, Ohio

Joined 49ers: Signed as a free agent with four games remaining in the 1974 season.

PRO: Brought in late last year as backup help for the injury depleted defensive backheld. Originally drafted on the 4th-round by Los Angeles in the draft prior to the 1972 season, he was claimed by Buffalo and eventually wound up a starter in the Bills secondary. Adds depth at both cornerback and safety.

COLLEGE: Starred on the Toledo teams that recorded 35 consecutive wins, including a Tangerine Bowl victory over Richmond. All-Mid American Conference performer as a safety.

PERSONAL: Born in Toledo, Ohio and still lives there. Attended Macomber HS in that city and was MVP as a linebacker in football and All-City in basketball. Working toward a degree in history during the off-season. Single.

(Ages shown in parentheses as of 9/1/75)



No. 35 LAWRENCE ANTHONY SCHREIBER

Off-Season

Pos Born Ht. Wt. College NEC Yr. Residents
RB 8/11/47 (28) 6-0 201 Tennessee Tech 5 Woodside, Calif.

Joined 49ers: No. 10 draft choice prior to 1970 season. First activated in 1971.

PEO: Started all 14 games last year and had his best year ever as a 40er. Gained a total of 634 yds. on the ground in 174 carries and was the club's leading pass receiver with 30 receptions for 217 yards. Scored four TDs, three on the ground and one on a pass reception. Took over as a starter in 1972, but missed most of the 1973 season because of a knee injury and subsequent surgery. Very determined runner, has great balance and is toughto stop on the first bit. Gained 106 yards against Atlanta (11/24) last year.

COMMENT: From Larry Schreiber regarding leading the club in receptions—"A lot of them were safety valves, but they were mostly planned, coming off lake draw fullback shoots. We didn't really go to that more than any other year, our backs should get about 30 receptions in a season."

COLLEGE: Amassed an amazing total of 4,421 yards rushing in a 4-year varsity career at Tennessee Tech. Wound up as 4th-leading rusher in college football history. Also scored a total of 32 TDs, all by rushing. Holds NCAA record for times carried ball (877), seven Ohio Valley Conference records and 25 Tennessee Tech records. As a freshman he gained 598 yards; sophomore, 1,050; junior, 1,251; senior, 1,522.

PERSONAL: Born in Covington, Ky., but graduated from Dixic Heights High School in Edgewood, Ky., where he played football, baseball and was a broad jumper and relay man in track. Has two brothers, two sisters. Lists tennis, skiing, fishing and camping as hobbies. Lives in the Bay Area full time in the off-season, has played with the 99cr basketball team for the past two years.

		Rushing					Receivi	ng	
	Atts.	Yds.	Avg.	Lg.	TD	No.	Yds.	LG	TD
1971	34	130	5,3	2,5	0	3	79	46	Ī
1972	118	422	3.6	20	2	31	283	64TD	1
1973	42	163	3.9	13	0	1.2	98	31	0
1974	174	634	3.6	21	3	30	217	16	1
	_	-	-	-		in the second	_	-	\$600
Totals	368	1399	3.9	23	3	70	577	64TD	3



No. 16 NORMAN BAILEY SNEAD

Pos. Born Hr. Wt College NFL Yr. Residence QB 7/31/39 (36) 6-4 215 Wake Forest 15 Yorktown, Va.

Joined 49ers: Trade (draft choices) after 6th game of 1974 season.

PRO: Snead came to the 49ers in the 14th year of an NFL career that began when he was No. 1 draft choice of the Washington Redskins prior to the 1961 season. He spent three seasons as the Redskins' regular QB before being traded to the Philadelphia Eagles for Sonny Jurgensen. Snead was the Eagles' regular QB for seven seasons and then was traded to Minnesoth in 1971. He went to the New York Giants in 1972 and promptly won the NFL passing title and made his third trip to the Pro Bowl. In that season he set an all-time Giant team record for completion percentage at 60.3. Last season Snead played in five of the six Giant games before being traded to

scason Snead played in five of the six Giant games before being traded to the 49ers, completing 67 of 111 passes for 615 vds., a 60.4 percentage, three TDs and seven interceptions. He saw action in three games as a 49er, completing 30 of 48 passes, 62.5 per cent, with two TDs and only one interception.

COLFEGE: All-America quarterback at Wake Forest team MVP two seasons, team captain. Played in the Senior Bowl, Blue-Gray Game, College All-Star Game and the Coaches' All-America Game, Was MVP in the Senior Bowl.

PERSONAL: Born in Halifax County, Va., where he grew up. Outstanding athlete at Warwick: HS in Newport News, Va. Married, wife's name is Susie, and they are the parents of five children. Sheron (2/4/63), Janie (1/22/67), Jeff (6/11/68), Joey (9/8/69), and Cindy (3/2/71).

(Continued on next page)

(Ages shown in parentheses as of 9/1/75)

SNEAD'S CAREER PASSING RECORD:

Year	Att.	Comp.	Pet.	Yards	TDs	Int.	
1961 (Wash)	375	172	45.9	2337	11	22	
1962 (Wash) 1963 (Wash)	354	184	52.0 48.2	2926 3043	13	22	
1963 (Wash) 1964 (Phil)	363	138	48.8	1906	1.5	1	
1965 (Phil)	288	150	52.1	2346	15	13	
1966 (Phil)	226	103	45.6	1275	8	11	
1967 (Phil)	434	240	55.3	3399	29	24	
1968 (Phil)	291	152	52.2	1655	11	21	
1969 (Phil)	379	190	50.1	2768	19	23	
1970 (Phil)	335	181	54.0	2323	15	20	
1971 (Minn)	75	37	49.3	470	- 1	12	
1972 (N.Y.)	325	196	60.3	2307	17	12	
1973 (N.Y.)	235	131	55.7	1483	7	22	
1974 (N.Y.)	111	67	60.4	615		7	
1974 (S.F.)	48	30	62.5	368	3	1	
Totals	4122	21-6	51.9	29,221	187	243	



No. 11 STEVE ORR SPURRIER

III-Season Residence College 203 Florida Gainesville, Fla. QB 4/20/25 (30) 6-1

Joined 49ers: No. 1a (1h was Cas Banaszek) prior to 1907 season.

PRO: Just as Spurrier established himself once and for all as the 49ers' starting quarterback prior to last season, he was felled by an injury one week before the season was to open. He missed virtually the entire year appearing in only two games and throwing just three passes, completing one for two yds. Was the starter through most of the 1972 season after John Brodie was injured early and led the club to its 3rd-consecutive NFC West title. Set a 49er single-game completion record with 31 of 48 attempts for 320 yds, and one TD against Minnesota in 1973. In 1972 he threw five TD passes against Chicago to join Brodie and Frankie Albert as co-holder of the single-game TD passes record. Has served as 49er punter and can place kick if needed.

COMMENT: From Steve Spurrier—"I think reading defenses is overrated. Most quarterbacks don't read the total defense: They're not looking all over the field but in a general area. You usually-have two receivers on the same side of the field, like a back and an end. If one is covered long, you throw to the one who is open short."

COLLEGE: Fabulous college career which terminated with his winning the Heisman Trophy, being named unanimous All-American, playing in the Hula Bowl, Coaches' All-America Game, and College All-Star Game. Set 15 school records at Florida, threw 37 TD passes, set eight Southeastern Conference records and six Sugar Bowl marks. Amassed 5,290 yards in total offense—4,848 by passing. Completed 392 of 692 passes in his three varsity seasons. Brought Florida from behind to victory eight times during his tenure. Also handled team's place-kicking and punting chores.

PERSONAL: Born in Miami Beach, Fla., has one brother, one sister. Went to Science Hill High School in Johnson City, Tenn., where he was all-state in three sports. Married, and he and wife, Jerri, are parents of two daughters, Lisa (5/12/67) and Amy Christine (11/7/69) and a son, Stephen Orr, Jr. (9/26/71). Steve works at a health club, of which he is part owner, in Gainsville in the off-season. Lists golf and tennis as hobbies.

CHIPPIPPIS AGO. PEGAPA.

			PASS	NG				PUNT	ING	
Year	Atts	Comp.	Pct.	Yards	TDs	int.	No.	Yards	Pct.	Long.
1967	50	23	46.0	211	0	7	73	2745	37.6	61 54
1968 1969	146	81	57.3	926	3	11	68 12	2650 468	39.0	51
1970	4	3	75.0	49	1	0	7.5	2877	38.4	58
1971	269	147	25.0 54.6	1983	18	16	2	77	38.5	40
1973	157	83	52.9	882	4	7	1777	********	111111	
1974	3	1	33.3	2	0	0	****		*****	ren
Totals	633	339	53.7	4099	28	41	230	8917	38.3	61

(Ages shown in parentheses as of 9/1/75)



BRUCE LAWRENCE TAYLOR No. 44

Off-Season NEL YE Residence 6-0 187 Boston University 6 Redwood City, Cal. CB 5/28/48 (27) Joined 49ers: 1b-'70 (la was Cedrick Hardman)

PRO: Has been starting right cornerback all five of his pervious seasons and is one of the NFL's top punt returners. Led the NFL in punt returns in 1973 and holds the 49er career record for total yards in punt returns.

in 1973 and holds the 49er career record for total yards in punt returns, 1,141 on 123 returns for a 9.8 average. Intercepted one pass last year and now has a career total 15 for 172 yards returned. Was NFC defensive "Rookie of the Year" in 1970 and started at cornerback for the NFC in the Pro Bowl after the 1971 season. In 1970 he set 49er records for most punt return yardage in a single scason (516), most pun

in 1970 and 55 yards in 1971.

COLLEGE: Earned three football letters at Boston University, was MVP and All America as a senior. Played in East-West Game. Also was considered major league prospect in baseball as an outfielder. Earned one track letter as a sprinter. As a senior led team in scoring (six TDs) despite playing only one down on offense (a 48-yard end around for a TD). Has a 104-yard punt return TD. Majored in history.

PERSONAL: Born in Perth Amboy, N.J. where he attended Perth Amboy HS, earned three football letters, three in basketball, four in baseball. Single. Has two brothers, one sister. Younger brother Bryan, who attended Princeton, was "Rookie of the Year" in the ABA in 1973 as a member of the New York Nets. Bruce is currently chairman of the Sickle Cell Anemia Disease Research Foundation's Northern California Recreation, Education and Culture Division.

TAYLOR'S 49er RECORD

	70.77												
Interceptions	No.	Yds.	Avg.	Lg.	TD	Punt Returns	No.	Yds.	Avg.	Lg.	TD	FC	
1970	3	70	23.3	70	0	1970	43	516	13.0	76	0	10	
1971	3	68	22.7	49	U	1971	34	235	6.9	38	0	10	
1972	2	4	2.0	2	0	1972	21	145	6.9	41	0	8	
1973	6	30	5.0	22	0	1973	15	207	13.8	61	0	0	
1974	Ī	0	0	0	0	1974	10	38	3.8	21	0	2	
	-	-	-	_	-		-	-	-	-	-	-	
Totals	15	172	11.5	70	0	Totals	123	1,141	9.3	76	0	36	



WILLIAM GERARD (Skip) VANDERBUNDT No. 52 Off-Season HE. Wt NFL Yr Born College Residence 12/4/46 (28) 6-3 230 Oregon State Sacramento, Calif.

Joined 49ers: No. 3h (Lance Olssen was 3a) prior to the 1968 season. activated in 1969.

PRO: Heir apparent to the left linebacker spot left open by the retirement of Daye Wilcox. Skip has seen plenty of action as a backup linebacker the last couple of seasons, playing in all 14 games last year. Has a knack of being in the right place at the right time. In 1972 he scored three TDs, two on interceptions and one on a 73 yard return of a recovered fumble. Intercepted two passes last year and returned them 22 yards.

COMMENT: From Skip Vanderbundt—"I can't help but icel a little remorse about Dave Wilcox's decision to retire, he was the team leader on defense. I guess I'm in line to replace Dave since I backed him up there last year. It will be nice to be stabilized in one position for a change."

COLLEGE: Earned three football letters at Oregon State where his checkered career saw him play QB, FB, and LB. As a senior LB was named All-Conference and honorable mention All-America, played in East-West Game, Hula Bowl and Coaches' All-America Game, Also earned two baseball letters at OSU. Majored in social science and education.

PERSONAL: Born in Martinez, Calif., but attended El Dorado HS in Placerville. Married and he and wife, Judy, are parents of two daughters, Whitney Lee (4/16/71) and Piper Christine (1/26/74). Skip owns and operates a landscaping company in Sacramento in the off-scason.

(Ages shown in parentheses as of 9/1/75)



No. 18 GENE ALDEN WASHINGTON

Pos. Wt. College WR 1/14/47 (28) 188 Stanford 6-1

Off-Season Residence 7 San Francisco, Cal.

Joined 49ers: No. 1b (1a was Ted Kwalick) prior to 1969 season.

PRO: Statistically Gene has been hurt the last two seasons by the 49ers' unsettled quarterback situation but he is still regarded as one of the most dangerous deep threats in football. Caught 29 passes last year for 615 yards, an average of 21.2 yards per catch, and six TDs. After six scasons as a starter has now caught 262 passes for 4,834 yards (18.4 avg.) and 39 TDs. Has been All-Pro and a starter in the Pro Bowl four times.

COMMENT: From Jim Shofner, former 49er defensive backfield coach and now head coach of Texas Christian—"There just isn't any legal way that one man can stop him. There isn't anyone in football good enough to cover Gene

man to man. The other teams don't let a down go by without doubling up on him. That makes it much easier for the rest of the offense to work."

COLLEGE: As a Stanford senior he set single-season records for number of catches (71), yards (117) and TDs (8). His 3-yr, totals were 122 catches (a school career record), 1785 yds. (a school career record) and 10 TDs. Began his career as a QB, but suffered a shoulder injury his sophomore year and asked to be switched to receiver. Led Pacific Eight Conference in pass receiving as a junior and was unanimous All-Conference. Outstanding offensive player in East-West Game, played in Hula Bowl, Senior Bowl, and College All-Star Game.

PERSONAL: Born in Tuscaloosa, Ala., but grew up in Long Beach, Calif. Has three brothers, one sister. Graduated from Long Beach Poly, where he was a track man and played baseball in addition to football. Married, wife's name is Cynthia. Gene has had roles in several movies and has done work on fund drives for sickle cell anemia and was the chairman of the annual March of Dimes pro athlete decathlon.

GENE WASHINGTON'S 49er RECORD:

	RE	CEIVIN	G	
Year	Caught	Yards	TDs	Long.
1969	51 53	711	3 12	52TD 79TD
1971	46 46	884 918	12	71TD 62TD
1973 1974	37 29	606 615	6	58 58
Totals	262	4.834	39	79TD



No. 67 JOHN WATSON

Off-Season Pos. Born Ht. Wt. College Residence 1/11/49 (26) 6-4 248 Oklahoma Norman, Okla.

Joined 49ers: No. 7 draft choice prior to 1971 season.

PRO: Took over a starting guard spot last year and, despite injuries, saw action in 13 games. Prior to becoming a starter, was listed as a backup at every position across the interior front line, and even played a little at tight end in one pre-season game in 1973. The amazingly versatile Watson can also snap the ball on kicking situations and play on special teams.

COMMENT: From John Watson regarding the many positions he can play—"It doesn't make any difference to me where I play or who I play against, the only thing I'm concerned with is consistency in my play. I concentrate on avoiding mental errors."

COLLEGE: Lettered three years at the University of Oklahoma where he played both offense and defense during his sophomore and junior years, concentrated on offense as a senior. Majored in special education.

PERSONAL: Born in Palo Alto, Calif., but went to high school at McLain in Tulsa, Okla., where he earned two varsity letters each in football, basketball, and baseball. Married, wife's name is Susan, and they are the parents of a daughter, Lindsay (1/10/75). Works in a sporting goods store in the off-season.

(Ages shown in parentheses as of 9/1/75)



No. 85 ROBERT WEST

WŁ. NFL Yr. Residence Pos. Born Ht. College WR 10/3/50 (24) 6-3 218 San Diego State Raytown, Mo. Joined 49ers: Trade from Kansas City (draft choices) just prior to the first regular season game of 1974.

PRO: Served as backup wide receiver in 1974, seeing action in 10 games. Drafted No. 4 by Dallas prior to the 1972 senson but picked up as a free agent by Kansas City before the season opened. Started several games for the Chiefs in 1972 in place of the injured Elmo Wright. Has great size and speed.

COLLEGE: One of many San Diego State players to graduate to the NFL after playing for Don Coryell, now head coach of the St. Louis Cardi-

nals. Played wide receiver on the opposite side of Isaac Curtis.

PERSONAL: Born in San Diego, Calif. Married, wife's name is Lynda, and they have one child. Has worked in Kansas City in the off-season in a special program securing management training jobs for talented minority students. Received a national award for his work in the office of Minority Business Enterprise.



DELVIN WILLIAMS No. 24

College NFL Yr. Residence RB 4/17/51 (24) 6-0 195 Kansas Foster City, Calif.

Joined 49ers: No. 2b (2a was Keith Falmhorst) prior to 1974 season.

PRO: Another in the 49ers' collection of fast young backs, Delvin saw action in 13 games in his rookie season last year, despite having a cast on his broken right wrist much of the year. Considered to have good enough hands to play wide receiver as well as running back. Gained 201 yards last year on 36 carries for a 5.6 yard average, and scored three TDs, one of them on a spectacular 71 yard burst against Oakland, the 49ers' longest run from scrimmage in 1974. Also caught one pass for nine yards.

COMMENT: From Delvin Williams on the 71 yard touchdown run that tied him with former 49er great Hugh McElbenny for the ninth longest run from scrimmage in the club's history-"That touchdown run was one of the greatest thrills of my life. I got a good block at the line of scrimmage and I saw nothing but daylight. There was a Raider on my heels, but I felt I could outrun him."

COLLEGE: Gained 762 yards as a Kansas senior and caught 33 passes for 253 yards and two TDs. Gained 502 yards as a sophomore, 352 as an injury-bothered junior. Also served as a kickoff return man. Selected for the East-West Game but did not play because of an injury-bothered yout the East-West Game but did not play because of an injury-bothered yout as a senior, be gained 1,806 yards and scored 26 TDs. High School All-American. Also carned one letter as a high

school forward, three as a sprinter in track. Has two brothers, one sister. Single.



No. 13 THOMAS HOWARD WITTUM

Off-Season Residence

141 Wt. Born College NEL YE 1/11/50 (25) 6-1 185 Northern Illinois 3 K-P Round Lake, III.

Joined 49ers: No. 8 prior to 1972 season.

PRO: After spending the 1972 season on the cab squad, Wittum took over the punting chores in 1973 and led the NFC in punting. Last season he placed second in the NFC with a 41.2 yard average on an even 2800 yards in 68 kicks, with a longest of 67 yards. His two year stats of 147 punts for 6,255 yards and a 42.6 yard average make him the top active punter in the NFC, third best in the NFL. Has been selected as the NFC's punter in the Pro Bowl the past two seasons. Is also a good place kicker, but with Bruce
Gossett around, he has not been called upon to place kick for the 49ers. A
good all-around athlete, Wittum had the longest run from scrimmage in the
NFC in 1973 when he taked a punt on 4th down against New Orleans and ran 63 yards before being

caught on the 2 yard line.

COMMENT: From Tom Wittum—"Timing is the key to punting, not strength. It's like trying to hit a home run. Hank Aaron and Billy Williams don't try to kill the pitch, but use relatively easy swings. If strength was all you needed to punt, beek, Cedrick Hardman would be kicking them 100 yards. (continued on next page)

TOM WITTUM (continued)

COLLEGE: Handled all of the kicking chores for Northern Illinois during his three-year variety career. Over that period he punted 221 times for an average of 40.4 yards. In his senior year alone, he punted 74 times for 2,977 yards and a 40.2 average. In one game he punted 11 times, in three others nine times. Over the three-year period he attempted 37 field goals, made 21, converted 50 of 56 extra point attempts. Pour-letterman in baseball, three in football.

PERSONAL: Born in Berwyn, Ill., but grew up and went to high school in Round Lake, Ill., where he carned three baseball letters, two in basketball and two in football at Round Lake High School. An outstanding third baseman, he was offered a contract by the Chicago White Sox after high school. Taught school in Gray's Lake, Ill., in the off-season. Married, wife's name is Susan.

WITTUM'S 49er RECORD:

	1	PUNTING		
Year	No.	Yards	Avg.	Long
1973	70	3,455	43.7	62
1974	68	2,800	41,2	67
	_		-	-
Totals	147	0,255	42.6	67



Pronunciation Guide

Cas Banaszek	BANA-zek	Rich Lavin	LAV-in
Randy Beisler	By-sler	Steve Mike-Mayer	MICK-uh-mayor
Mike Bettiga	Bet-TEE-ga	Dan Natale	Na-TAHL-ee
Keith Fahnhorst	FAHN-horst	Bob Penchion	PEN-shun
Glen Gaspard	GASP-ard	Len Rohde	ROAD-ee
Rolf Krueger	CREW-ger	Larry Schreiber	SHRY-ber

FORTY NINER ROOKIES - 1975

No. 26-WILLIAM TIM ANDERSON, Ohio State

Position Height Weight Born Birthplace Drafted S-CB 6-0 198 8/1/49 Colliers, W. Va. No. 1-'71

Selected by San Francisco as its No. 1 draft choice prior to the 1971 season, but signed in Canada. Played four seasons with Toronto before becoming free agent and signing with 49ers this past off-season. Played cornerback in the CFL, but will probably be projected as a safety by the 49ers. Played safety his first year in Canada, then switched to cornerback. A broken leg cut short his 1972 season, but he was All-League in 1973. Was consensus All-American at Ohio State, where he gained a reputation as an intelligent player and a consistent hard hitter with Buckeye Big 10 and Rose Bowl champion teams. Majored in administrative science at OSU. Born in Colliers, W. Va., graduated from Follansbee H.S., Follansbee, W. Va., where he was All-State two years, once as a halfback, again as a fullback. Gained more than 2,000 yards his final two prep seasons. Earned four varsity football letters, four as a baseball pitcher. Married, wife's name is Dianne. They have a son, Tim, Jr., age 2.

No. 61-WAYNE MITCHELL BAKER, Brigham Young University

Position Height Weight Born Birthplace Drafted DT 6-6 250 7/7/53 Sandpoint, Idaho No. 3c-75

Huge man with great strength who was a three-year starter at BYU, second-team All-American (NEA) and All-Western Athletic Conference after his senior year. Pro scouts and BYU coaches both feel his best football is still ahead of him. Came out of an eight-man football program at Plains HS in Montana where he played tight end, middle guard and offensive tackle. Was also a prep basketball player and weight man in track. Father, Charles, is a lumberjack with whom Wayne works in the summer. Wayne has three younger brothers, all of whom are football players. Single.

Scouts say—"Very strong with outstanding natural athletic ability. Has good speed and balance and is aggressive. Seemed to learn with every play at BYU and should continue to do so. Tough competitor who needs only to perfect his techniques to become an outstanding player."

No. 31-WAYNE RUSSELL BULLOCK, Notre Dame

Position Height Weight Born Birthplace Drafted RB 6-0 232 2/17/53 Newport News, Va. No. 5-75

Power-running fullback type who gained 1,732 yards on 388 carries (4.5 avg.) and 25 TDs in three-year career at Notre Dame. Also caught 24 passes for 235 yards and a TD. Starter final two seasons. Best individual day was 167 yards on 27 carries, scored four TDs against Pittsburgh as a junior. Played prep ball at Carver HS in Newport News where he was a 4-letter man, all as a running back, in football and earned three letters as a weight man in track. Was state champion shot putter in 1971. Also earned letters in wrestling and basketball. Majored in sociology in college. Has two brothers. Not married.

Scouts say—"Very powerful runner. Runs over people. Superior leg strength. Good receiver. Will get you the tough yardage when needed."

FORTY NINER ROOKIES - 1975

No. 55-GREGORY VINCENT (Greg) COLLINS, Notre Dame

Position Height Weight Born Birthplace Drafted LB 6-3 228 12/8/52 Troy, Michigan No. 2-'75

Key defensive performer and two-year MVP for the great Irish teams of the 1973-74 seasons, primarily as middle linebacker. Led Notre Dame in both tackles made and minutes played in both his junior and senior seasons. Chosen first-team All-American by the Football Writers and second team by AP after his senior year. Earned three varsity letters at Notre Dame. Graduated from Brother Rice HS in Birmingham, Mich., where he won two letters as guard-linebacker, also was an outstanding prep hockey player. Has five brothers. Not married.

Scouts say—"Reads and reacts extremely well. Moves to the ball quickly and powerfully. Studys game and individual play situations with intelligence and concentration. Very smart defensive analyst. Tough, good competitor."

No. 90-CEASAR DOUGLAS, Illinois Wesleyan University

Position Height Weight Born Birthplace Drafted T 6-5 272 2/21/54 Chicago, Illinois No. 9c-75

Strong, young player who earned two letters as starter at Illinois Wesleyan, was Associated Press Little All-American and NAIA All-American selection (both first team) after the 1974 season. Transferred to Illinois Wesleyan after two years at Lakeland College in Wisconsin. Also played two years of varsity basketball at Illinois Wesleyan. Played prep football, baseball and was a weight man in track at Lindbloom Tech in Chicago. Has one brother, two sisters. Not married.

Scouts say—"Has good size, speed, agility and blocking strength. Comes off ball well and blocks well downfield. Could carry more weight and not bother him."

No. 81—CLEVELAND ELAM, Tennessee State University

Position Height Weight Born Birtholace Drafted DE 6-3 240 4/5/52 Memphis, Tenn. No. 4a-'75

Strong and mobile defender who lettered four years at Tennessee State. During his career there he played defensive end, defensive tackle, middle and outside linebacker. Tennessee native who starred in both football and basketball at Lester HS in Memphis. Could be a pro linebacker, but scouts feel he will get better and make a fine defensive end. Golf and fishing are Cleveland's hobbies. Has one brother and three sisters. Single.

Scouts say—"Great strength and speed. Superior lateral quickness and catch up speed. Very quick off the mark, sheds blockers quickly, sure tackler and a good pass rusher. Still growing, will probably weigh 250."

No. 41-ROBERT GLEN GASPARD, University of Texas

Position Height Weight Born Birthplace Drafted LB 6-0 220 5/12/52 Winnie, Texas No. 10-'74

Drafted in 1974 but did not sign. Oustanding middle linebacker as a threeyear starter for the University of Texas. Was All-State for two years out of East Chambers High School in his hometown of Winnie, Tex. Married, wife's name is Lynda. They live in Austin, Tex., in the off-season while Glen completes study at the University of Texas.

FORTY NINER ROOKIES - 1975

No. 68-JEFF ALLEN HART, Oregon State University

Position Height Weight Born Birthplace Drafted T 6-5 266 9/10/53 Portland, Oregon No. 3a-'75

Strong, active offensive lineman who earned three letters at Oregon State, was a first-team selction All-Pac Eight, and playd in the East-West Shrine Game following his senior season. In that game he volunteered to face All-American defensive lineman Randy White, of Maryland, and was credited with doing an outstanding blocking job against him. Graduate of South Salem, Ore., HS, where he earned three football letters as defensive tackle and tight end, one as a basketball center. Is an outdoorsman, lists fishing as his favorite hobby. Has one sister. Jeff is single but plans to be married this spring. Father is a dentist in Turner, Ore.

Scouts say—"Very effective blocker, both for pass and run. Has improved steadily each season. Quick learner, determined player. Gets off the line quickly, has good balance, quickness."

No. 21-DAVID LAMAR HENSON, Abilene Christian College

Position Height Weight Born Birthplace Drafted WR 6-3 173 11/21/52 San Augustine, Tex. No. 14-'75

Two-year letterman and starter at Abilene Christian after transferring from Blinn JC in Orange, Tex. Was All-Conference for ACC after his senior season, a year in which he caught 40 passes. Caught 26 as a junior. Had six TDs at ACC, six at junior college. Earned three varsity letters in football and was a sprinter and quarter-miler at Stark HS in Orange, Tex. Has four brothers, five sisters. Single.

Scouts say—"Good body control, fluid runner, good hands. Has good speed and can get deep."

No. 23-LOUIS EUGENE (Gene) HERNANDEZ, Texas Christian University

Position Height Weight Born Birthplace Drafted CB-S 6-2 173 9/22/52 Houston, Texas No. 11-175

Slender, swift defensive back who was a two-year starter at TCU, his senior season under former 49er assistant Jim Shofner, now TCU head coach, Had 14 interceptions in three-year career, led Southwest Conference in interceptions, with seven, as a junior. Was All-State defensive back at West Columbia, Tex., HS with team that had 23-3-1 record over three seasons. Has one brother. Not married. Lists hobby as skiing.

Scouts say—"Has quick feet, back peddles easily. Can turn quickly and run with man. Has good range, good pursuit, good catch up speed. Tackles well."

No. 22-ERNEST RAY JENNINGS, Air Force Academy

Position Height Weight Born Birthplace Drafted WR 6-0 180 1/30/49 Atchison, Kans, No. 10-'71

Comes into professional football after a four-year stint in the Air Force. Drafted 10th in 1971, but it was generally conceded at the time that he would have been selected much higher, probably in the first round, had he not had the Air Force commitment. Has played no organized football in the Air Force. Was first lieutenant at the time of discharge. Was unanimous All-American as a senior, a season in which he caught 74 passes for 1,289 yards and 17 TDs to lead the nation's collegians. In his three-year career at the Academy, Jennings caught 148 passes for 2,393 yards and 28 TDs. Was an honor student at the Academy and selected by the NCAA as an All-America Scholar Athlete. Runs consistent 4.5-second 40-yd. sprints. Played one year of basketball at the Academy. Grew up in Kansas City, Mo., where he was a two-year letterman in both football and basketball and a one-year letterman as a sprinter in track at Central High School. Single.

No. 25—JAMES ALLEN JOHNSON, Tennessee State University

Position Height Weight Born Birthplace Drafted S-CB 6-21/2 195 12/13/50 Columbus, Ga. No. 9a-75

Good size and good speed, four-year letterman at Tennessee State where he played both cornerback and safety. Had 10 interceptions as a collegian. Graduate of Spencer HS in Columbus, Ga., lettered four years as a tight end, four years as a basketball forward. Has three brothers, two sisters. Married, wife's name is Linda.

Scouts say—"Tough player. Gives quick support on the run, reacts well on passing plays. Good special teams man, can return kicks. Good open field tackler."

No. 38-KERMIT DeKOVEN JOHNSON, UCLA

Position Height Weight Born Birthplace Drafted RB 6-1 195 2/22/52 Los Angeles, Cal. No. 7-74

Another reclaimed 49er draftee whose previous commitment to another league was the reason he was drafted seventh rather than in the first round. Played in 1974 for the Southern California Sun gaining more than 1,000 yards on the ground and another 600 yards via pass receptions. Leading ground gainer in UCLA history, rushing for 2,495 yards in three years. In 1973, his senior season, Johnson became the first UCLA back ever to gain more than 1,000 yards in a single season with a total of 1,129 in just 150 carries for an incredible 7.5-yds. per carry average. He was named to all the major All-America teams after that season. Attended Blair High School in Pasadena, where he teamed with running back James McAlister. The two went on to UCLA where they were starters in the same backfield. McAlister is now with the Oakland Raiders. Johnson earned two letters in football and three in track at Blair. Kermit is married, wife's name is Delores, and they have three children, daughters Shawn, 5, and Swastice, 2, and son Kermit, born last May.

No. 51-PRESTON KENDRICK, University of Florida

Position Height Weight Born Birthplace Drafted LB 6-1½ 217 10/4/54 Miami, Florida No. 8-175

Played defensive end throughout in earning three varsity letters at Florida, but is projected as a linebacker by 49ers. In two years as a starter was credited with 19 QB "sacks," forcing nine fumbles and covering three. Was an All-Southeastern Conference selection as a senior. Had no scholarship when he first turned out at Florida. Was prep wrestler as well as football player. Brother, Vince, was running back at Florida. Single.

Scouts say—"Could play middle linebacker, but has always been defensive lineman. Coachable, good toughness, good body control, good lateral movements. Sheds blockers well, is a good tackler."

No. 87—RICHARD PATRICK (Rich) LAVIN, Western Illinois University

Position Height Weight Born Birthplace Drafted
TE 6-514 223 2/16/52 Peorla, Illinois No. 15-75

Big tight end who lettered two years at Western Illinois after transferring from Northwestern. Has excellent hands and was known for making the clutch play at Western. Played quarterback at Spalding HS in Peoria, Ill. and was a standout in basketball and baseball as well as football. Excellent student majoring in sociology. Studies modern novels as a hobby. Has two brothers and four sisters. Single.

Scouts say—"Great height for a tight end and could get up to 245. Has good strength and excellent hands. Runs good patterns and is very smart reading defenses. Deceptive speed."

No. 47—DONNIE O'NEAL LAYTON, South Carolina State College (Orangeburg, S.C.)

Position Height Weight Born Birthplace Drafted RB 6-0 192 9/18/51 Spartanburg, S.C. No. 10-'75

Played both running back and tight end in college, but 49ers project him at running back. Earned two varsity letters in college, caught 19 passes for 410 yards in two seasons in which he was primarily a tight end. Was also a javelin and shot put specialist in track and field, earning four letters in that sport. Graduate of Carver HS in Spartanburg, where he did not play football, but lettered in basketball and baseball. Has five brothers, five sisters. Not married. Lists hobby as music, once appeared in Rose Bowl, as a member of the band.

Scouts say—"Has good build and speed for running back. Played tight end only because team needed him there. Is tough and will block. Moves well with the ball."

No. 10-ISTVAN (Steve) MIKE-MAYER, University of Maryland

Position Height Weight Born Birthplace Drafted 180 9/8/47 Budapest, Hungary No. 3b-'75

Led major college kick scoring in 1974 with 79 points on 34 of 36 PATs and 15 of 25 FGs and is Maryland's all-time leading scorer with 213 points over a three-year varsity career. Longest FG was 54 yards against Villanova as a junior. Once had a kickoff travel 87 yards in the air. Kicked in the Senior Bowl. Soccer-style kicker born in Hungary, went to high school in Italy. Brother Nick is kicker for Atlanta Falcons, Father was pro soccer player in Europe at age 17. Steve has five brothers, one sister. Is not married.

Scouts say-"Very strong leg. Kicks into and through end zone with regularity on kickoffs. Kicks high. Gets to the ball quickly on field goals and extra points. Works very hard."

No. 64-DALE JAMES MITCHELL, Southern California

Position Height Weight Birthplace Drafted. 9/1/53 Oceanside, Calif. No. 13-'75

Lanky linebacker who started three consecutive years for Southern California and was recognized as one of the team's most consistent defensive players. Started in three straight Rose Bowl games for USC, was named the team's outstanding defensive player as a senior. Came to USC from Carlsbad, Calif., HS where he earned three football letters, as a running back, three in basketball and two in baseball. In college made Academic All-American and was a member of the Dean's List.

Scouts say-"Very disciplined player. Should play outside linebacker, and could carry more weight without much trouble. Reads offenses and diagnoses well. Good lateral quickness and has speed to get deep on pass coverage."

No. 82-DANIEL ANTHONY NATALE, Pennsylvania State University

Position Height Birthplace Drafted Weight Born 221 2/15/53 McKeesport, Pa. No. 9b-'75

Highly-rated athlete who struggled with injury (back) in his senior season. missed two games, part of a third, but nonetheless managed to catch 16 passes for 219 yards and a TD to bring his three year totals to 67 catches for 1,038 yards and eight TDs, a 15.5-yd. per catch average. Mentioned on number of All-American selections despite injury-hampered senior year. Rated good blocker and clutch catch man. Three-year starter at Penn State. Outstanding student with business administration major. Captained both football and basketball teams at Serra HS in McKeesport, Married, wife's name is Dianne.

Scouts say-"Good hands and good, strong runner after catch, Strong, doesn't make mistakes. Tenacious blocker."

No. 42—FRANKLIN JUSTICE (Frank) OLIVER, Kentucky State University Position Height Weight Born Birthplace Drafted

3/3/52 Wetumpka, Ala. No. 4b-'75

Swift, tough-tackling player who earned four varsity letters at Kentucky State. ail as a cornerback on defense, and was selected to the NAIA All-District first team and the All-American first team selected by the Pittsburgh Courier, Had nine career interceptions in college; also handled punts and kickoffs. Played prep football at St. Jude HS in Montgomery where he was a four-year letter-

man as defensive tackle, two-year letterman as basketball forward. Has two brothers. Father is a teacher in Montgomery. Lists auto mechanics as chief hobby. Single.

Scouts say-"Good quickness and agility. Great jumping ability, easy, fluid movement. Tough hitter."

No. 62-JAMES ROGERS (Jimmy) WEBB, Mississippi State University Position Height Weight Born Birtholace Drafted 6-51/4 248 4/13/52 Jackson Miss. No. 1-'75 DT-DE

Powerful, quick defensive lineman who played both at end and tackle during his outstanding career at Mississippi State. Was Walter Camp and Kodak All-American after his senior year, played in the Senior Bowl. Was All-Southeastern Conference three years, captain in his senior year. Mississippi State coaches considered him the leader of the defensive unit. Majored in veterinnary medicine and was a top scholar. Active in The Fellowship of Christian Athletes, Born in Jackson, Miss., but grew up and went to school in Florence, where his family owns a dairy farm, Father, Hurst Webb, also played football at Mississippi State. Jimmy earned three varsity football letters at Florence HS while playing defensive end, defensive tackle, linebacker, offensive tackle and center, Gained All-State and MVP honors senior year. Also won two letters in basketball as a center and forward. Lists fishing, basketball and weight lifting as hobbies. Not married. Has three brothers.

Scouts say-"Highly-intelligent defensive player. Attacks every play with great determination. Quick reactions, good speed and lateral action. Handles blockers well, pursues well. Makes good use of his strength."

ORDER OF 49er 1975 DRAFT

- 1. Jimmy Webb, DT, Mississippi State
- Greg Collins, LB, Notre Dame
- Choice to NY Giants (Snead trade)
- 3a. Jeff Hart, T. Oregon State (choice from Buffalo Earl Edwards trade) 3b. Steve Mike-Mayer, K. Maryland (choice from Washington - Rosey Taylor trade)
- 3c. Wayne Baker, DT, BYU (choice from St. Louis Ken Willard trade)
- 4a. Cleveland Elam, DE. Tennessee State (choice from New Orleans Jubilee Dunbar trade)
- 4b. Frank Oliver, DB, Kentucky State
- Wayne Bullock, RB, Notre Dame
- Choice to Kansas City (Robert West)
- Choice to Buffalo (Bob Penchion) 7.
- Preston Kendrick, LB, Florida 8. 9a. James Johnson, DB, Tennessee State
- 9b. Dan Natale, TE, Penn State (choice from Philadelphia Randy Jackson trade)
- 9c. Ceaser Douglas, T. Illinois Wesleyan (choice from St. Louis Jim Sniadecki trade)
- Donnie Layton, RB, South Carolina State 10.
- Gene Hernandez, DB, TCU 11.
- 12.
- Rick Worley, QB, Howard Payne Dale Mitchell, LB, Southern California 13.
- 14. David Henson, WR, Abilene Christian Rich Lavin, TE, Western Illinois
- 16 & 17. Choices to Baltimore for Colts' 15th & 16th 1976.







Head Coach - Dick Nolan

· Coaching

Begins his eighth season as 49cr head coach having held that job longer than anyone other than Lawrence T. "Buck" Shaw, who coached nine seasons. Nolan took over 49cr leadership prior to the 1968 season and took the club to consecutive NFC Western Division champiouships in 1970-71-72. NFC "Coach of the Year" after the 1970 season. Coached the NFC squad in the 1971 and 1972 Pro Bowl games. Has regular season won-lost record of 49-44-5. Is 2-1 in playoff games, 0-2 in NFC championship games. First year was 7-6-1, second 4-8-2, third 10-3-1, fourth 9-5-0, fifth 8-5-1, sixth 5-9-0, seventh 6-8-0. Began his coaching career in 1962 as player-coach under Tom Landry with the Dallas Cowboys. Retired as a player after that season to devote full time to coaching. Served Dallas as overall defensive coach in 1965 and 1967, having been defensive secondary coach before that.

PLAYER-Professional

Drafted 3rd by the New York Giants prior to the 1954 season. Intercepted six passes, returned them for 48 yards as a rookie. With Giants was defensive corner back from 1954 through 1957, played corner back with Chicago Cardinals in 1958, returned to Giants as safety from 1959 through 1961. Played in NFL championship games with Giants in 1956, 1959, 1961. Coached in NFL championship games with Dallas in 1966 and 1967. Played at New York for coaches Jim Lee Howell and Al Sherman. Vince Lombardi joined Giant staff the year Nolan was a rookie. Tom Landry teammate and coach during years with Giants.

PLAYER-College

At University of Maryland began career as quarterback, then switched to offensive halfback. As senior in 1953 season, played both offensive and defensive halfback on Maryland's national championship team. Bernie Faloney was QB of that team. College coach: Jim Tatum. College major: Business administration.

PERSONAL

Born: March 26, 1932, in Pittsburgh, Pa.

Elementary and High School—White Plains, New York. Family moved to White Plains when Dick was five years old. Father is executive with Union Carbide in New York City.

Married—April 19, 1954, to Elizabeth Ann Tullis (goes by Ann). Met at the

University of Maryland.

Children—Richard, Jr., 20; Nancy, 19; Michael, 16; Kelly, 14; Lisa, 12, Jimmy, 8.

CAREER HIGHLIGHTS

Member of Maryland's 1953 National Collegiate Champion team. Played in NFL title games with Giants in 1956, 1959, 1961. Coached Dallas in NFL title games in 1966, 1967.

« 39 »

OFFENSIVE COACHES

RICH STANFEL, Coordinator, Line

· Coaching

Takes on the added responsibility as overall offensive coordinator this year in addition to his basic job as offensive line coach. This is his fifth year with the 49ers after having come to San Francisco prior to the 1971 season. He had been offensive line coach at Philadelphia for seven years prior to returning to his home

town. Before joining the Eagle staff, Stanfel was an assistant coach at both

Notre Dame and the University of California at Berkeley.

Player

Was second-round draft choice of Detroit Lions prior to the 1951 season, but was injured in the College All-Star Game and sat out what would have been his rookie year. Started for Detroit from 1953 through 1955, including three championship games. In 1954, when Detroit won the NFL title, Stanfel was voted MVP. He was an All-Pro guard beginning 1953 through 1958. Played 1956 through 1958 with the Washington Redskins.

He played college football at the University of San Francisco where he was an All-America guard during the heyday of that schools great football team, 1948-51.

Personal

Born: July 20, 1927, in San Francisco, Calif. High School: Commerce in San Francisco. Family: Has three sons, Richard, 11, Scott, 10, and Jon. 9:



DON HEINRICH, Quarterbacks, Receivers

· Coaching

Second year as quarterback/receiver coach. Joined the 49er staff prior to the 1971 season as defensive secondary coach. Had been offensive chief for the New Orleans Saints for two seasons before coming to San Francisco. Served three seasons ('66-67-68) as offensive backfield coach with the Pittsburgh Steelers. Began coaching in 1961 with the New York Giants.

Player

Quarterbacked the New York Giants (1954-59), the Dallas Cowboys (1960), and the Oakland Raiders (1962). Played with the Giants many of the same seasons 49er head coach Dick Nolan was with the club. As a collegian he played at the University of Washington where he was an All-America quarterback, led the nation in passing in 1950 and again in 1953. Former 49er Hugh McElhenny was a Washington teammate.

Personal

Born: September 19, 1930, in Chicago, Ill.

High School: Bremerton, Wash., where he was football, basketball and baseball star.

Family: Married, wife's name is Barbara. They have a daughter, Lauri,

20, and sons Kyle, 18, Mike, 16, and Kurt, 13.

OFFENSIVE COACHES

DOUG SCOVIL, Backs

· Coachina

Begins his sixth season as a 49er assistant. Joined the club prior to the 1970 campaign as special teams coach, moved to the offensive backfield prior to the 1971 season. Came to the 49ers after a successful, four-year tenure as head coach at the University of Pacific in Stockton, Calif. Before becoming head coach at Pacific, was an assistant at Navy for three years and head coach at College of San Mateo. His record as CSM was 35-7-6. Began coaching career at Sacred Heart HS in San Francisco.



College

Played collegiate football at the University of Pacific (then College of Pacific). Was a three-year starting quarterback and wound up as the school's No. 5 all-time passer. Also earned two varsity letters in basketball. Holds an MA degree from San Jose State.

Personal

Born: July 1, 1927, in San Francisco.

High School: Graduate of SF's Lowell High School.

Family: Married and he and wife, Enid, have three children, sons Douglas. 19, and Randy, 14, and daughter Sara, 7.

LEW ERBER, Blocking, Kicking Game

· Coaching

Joins the 49ers this year after a season at the University of California in Berkeley where he served as defensive backfield coach. Primary responsibilities with the 49ers will be coaching blocking techniques with tight ends and receivers and working with Rich Brooks on the kicking game. Going into his 19th season of coaching having worked at Iowa State, Cal Western and the University of San Diego before joining the Cal staff last year.



College

Lettered in football and track at Montclair State (New Jersey), then carned his MA is Business Education at San Diego State in 1965. Graduated from Montclair State in 1956. Played tailback in the single wing and defensive back.

Personal

Born: May 27, 1937, in Clifton, N.J.

High School: Dwight Morrow High School, Englewood, N.J.

Family: Married, wife's name is Patricia, and they have five children-Kevin, 16; Colleen, 15; Shannon, 14; Timothy, 12; and Erin, 10.

DEFENSIVE COACHES



BOB HOLLWAY, Line

· Coaching

Takes over as 49er defensive line coach having joined the San Francisco staff following a two-year stint as defensive backfield coach with the Detroit Lions. Was head coach of the St. Louis Cardinals, 1971-72, after having been defensive line coach with the Minnesota Vikings, 1967-70. Began coaching career at the University of Maine, 1951-52, then coached at Eastern Michigan, 1953, and the University of

Michigan, 1954-65, before coming into the NFL with Minnesota.

College

Graduated from the University of Michigan in 1950. Played defensive end in college football,

Personal

Born: January 29, 1926, in Ann Arbor, Michigan.

Family: Married, wife's name is Colleen and they are parents of six children—Mike, 22: Ann, 20: Kathleen, 19: Bob, 18; Bruce, 16; and Bill, 14.

ED BEARD, Linebackers



· Coaching

Begins his third season as 49er assistant, second season as linebacker coach. Came to training camp as an active player in 1973, but knee problem forced his retirement. Served as special teams coach and assistant linebacker coach in his first year as a staff member.

Player

Played for eight years with the 49ers after having been the club's 14th-round draft choice prior to the 1964 season. Didn't join the team until 1965, after a service stint, but promptly took over a starting job in

the middle, a position which he held until knee problems began to slow him in 1969. Had regained the starting job, along with that of captaining the special teams, in 1972 when the second knee operation occurred, eventually forcing his retirement.

College

Earned two letters at the University of Tennessee where he played both tackle and linebacker for Coach Bowden Wyatt. Originally drafted by 49ers as a defensive tackle.

Personal

Born: December 9, 1939 in Fredericksburgh, Va.

High School: Stanton Military Academy, Stanton, Va.

Family: Married, wife's name is Barbara.

DEFENSIVE COACHES



RICH BROOKS, Backs, Kicking Game

o Coaching

Begins his second year as a member of the 49er staff and will coach the defensive secondary and work with Lew Erber on the kicking game. Was defensive coordinator at Oregon State in 1973 after having spent two seasons as special teams coach with the Los Angeles Rams. Coached UCLA linebackers for a year before joining the Rams, and before that was an assistant coach at Oregon State. Began his coaching

career as head coach at Norte Del Rio High School in Sacramento.

Player

Was a three-year varsity starter at Oregon State, primarily as a defensive back, but also saw some duty as quarterback. Graduated from Oregon State in 1963, completed work on a Masters degree there in 1964.

Personal

Born: August 20, 1941, in Forrest, Calif.

High School: Nevada Union High School, Grass Valley, Calif.

Family: Married, wife's name is Karen, and they are parents of two daughters. Kasey, 11, and Kerri, 9, and son, Brady, 5.

NEW COACHING ASSIGNMENTS . . .

There have been some new coaching assignments, and some new assistant coaches, on the 49er coaching staff for 1975. They are:

OFFENSE

1. Dick Stanfel becomes offensive coordinator, a new designation, and continues as of-

2. Lew Erber, defensive backfield coach at the University of California, Berkeley, last year, and former offensive coordinator at the University of San Diego, will specialize as running game blocking coach with receivers and tight ends and will work with Rich Brooks on the kicking game.

DEFENSE

 Bob Hollway, assistant at Detroit the past two years and former St. Louis Cardinal head coach, joins the staff as defensive line coach. He replaces Paul Wiggin, who resigned to become head coach of the Kansas City Chiefs. Hollway coached defensive backs at Detroit, has been defensive line coach with the Minnesota Vikings.

Rich Brooks, special teams coach last year, will work with defensive backs as well as the kicking game. Chet Franklin, now an assistant with Kansas City, was defensive backfield

coach last year.

SPECIAL TEAMS

 There will be no special teams coach per se, with Brooks and Erber both handling the kicking game.

« 43 »

JACK WHITE Vice-President for Personnel

One of the best-known and most widely-respected administrators in professional sports, Jack White begins his 11th year as the key man in the San Francisco 49er player personnel picture.



White, who had been a part-time talent scout for the club for some 14 years, became a full-time 49er in 1965, when he became Director of Scouting.

After the retirement of Lynn O. (Pappy) Waldorf, White assumed responsibility for operating the club's entire player personnel department, including scouting and player relations.

White assumed responsibility for operating the ered both football and baseball. He was a pro football player, and, later, an assistant coach with the old New York Yankee football team in the All-America Conference.

Still later, he joined the New York Yankee baseball organization and served in capacities which ranged

from general manager of their Richmond, Va., farm club, to business and ticket manager for the parent club.

An Easterner by birth (New Britain, Conn.) and a graduate of New York's Manhattan College, Jack now lives in Palo Alto, Calif.

SCOUTING DEPARTMENT

The San Francisco 49ers are members of a five-team talent scouting organization known as "Quadra." Other member teams are Dallas, Los Angeles, San Diego and Seattle.

Headquarters for the organization, which is directed by long-time football coach and scout Hamp Pool, is in Palo Alto, California. "Quadra" employs nine fulltime scouts.

In addition to their cooperative effort with "Quadra," the 49ers have a fulltime, six-man talent department comprised of four staff scouts and three administrative assistants under the direction of Jack White.

Chief scout is John Michelosen, former University of Pittsburgh and Pittsburgh Steeler coach, with the other staff scouts being Clarence "Ace" Parker, Joe "The Jet" Perry, both members of Pro Football's Hall of Fame, and longtime pro and college coach Neil Schmidt.

FORTY NINER STAFFERS



CHICO NORTON

Equipment Manager

Regarded as one of the most knowledgeable men in the business, Chico Norton begins his 21st year as equipment manager for the 49ers.

He also works for the San Francisco Giants stadium maintenance crew at Candlestick Park, putting in half a season with the Giants before joining the 49ers for their full season.

Chico first entered professional athletics when he went to work for the San Francisco Seals baseball team in 1948. He joined the 49ers in 1956.

His real first name is Forrest, the Chico coming from his home town of Chico, California. Norton and his wife, Sylvia, now live in San Francisco.

CHUCK KRPATA Head Trainer

In his second season as head trainer after having served as assistant trainer for four years. Holder of a Masters degree in physical therapy and a BS from Utah State, Chuck worked at Stanford as a trainer and as a physical therapist in the student health center before taking over as 49er head man.



Originally from Amityville, N.Y., Chuck, wife Brenda and sons Kyle and Kelly now live in Sunnyyale.



FRANK EGENHOFF Assistant Trainer

This is Egenhoff's second year with the 49ers after having been head trainer at Colorado State University last year. Prior to going to CSU, Frank had been head trainer at Sacramento State and Cal Poly. He is a graduate of the University of Nevada, has a Masters from Cal Poly and a physical therapy degree from Long Beach State.

Married, wife's name is Julie and they have a daughter, Michelle, and a son, Mike,

FORTY NINER STATISTICS-1974

		49ers	Opps.
TOTAL FIRST DOWNS	middle amount - min -	227	232
		101	113
By Passing		104	101
By Penalty		22	18
Third-Down Efficien	cy	36.7	41.1
Third-Down Eff: Goo	od/Att	79/215	83/202
		3987	3964
	ys	873	870
		4.6	4.5
	2	284.9	283.1
		1981	2033
	¥	477	503
Avg. Gain Per Rush		4.2	4.0
Avg. Gain Per Game	3	141.5	145.2
	604 pt	2007	1931
Lost Attempting to	Pass	35/274	28/247
Gross Vards Passing	I	2281	2178
	ins	361/170	339/178
		47.1	52.5
Had Intercented		28	20
		4.2	4.0
	2022	70/40.8	75/39.0
DINT DETUDNE AVERA	OF.	44/9.2	46/10.7
MICHAGE DETUDNIC AVENA	GERAGE	51/22.4	51/21.5
MICROFF RETURNS/AVE	NO WADDO	10/89	4/71
MISCELLANEOUS RETUR			
	SE RETURN	20/12.3	28/14 6
PENALTIES/YARDS		63/606	85/828
	1.15 (1111111111111111111111111111111111	31/14	37/18
TOTAL POINTS		226	236
Touchdowns		28	29
By Rushing		10	13
		14	14
	(iii)	3	2
Field Goals		11/24	12/19
Conversions		25/27	26/29
Safety		0	0
SCORE BY QUARTERS	OPPONENTS	50 53 47 47 67 54	76 0—226 68 0—236

RESULTS AND ATTENDANCE - 1974

	REGULAR SEASON	GAMES	(6-8)		
Sept. 15 New Orleans	New C	rleans	17	13	65,071
Sept. 22 Atlanta	Atlant		1.6.	10	47.686
Sept. 29 Cincinnati	Candl	eslick Park	3	21 34	49,895
Oct. 6 St. Louis	Candl	estick Park	9	34	48,675
Oct. 14 Detroit	Detro	t	13	17	45,199
Oct. 20 Los Angeles	Los A	ngeles	14	37	74,070
Oct. 27 Oakland	Candl	estick Park	24	35	58,284
Nov. 4 Los Angeles	Candl	estick Park	13	15	57,502
Nov. 10 Dallas	Dallas	The second second	14	20	50,018
Nov. 17 Chicago	Chica		34	0	42,731
Nov. 24 Atlanta	Candl	estick Park	27	0	45,435
Dec. 1 Cleveland	Cleve		0	7	24,559
Dec. 8 Green Bay		estick Park	7	6	47,475
Dec. 15 New Orleans	Candl	estick Park	25	21	40,418
Home Attendance: 347,684	Avg. Home Attendance:	49,669	226	236	697,018

FORTY NINER STATISTICS-1974

INDIVIDUAL STATISTICS

RUSHING Jackson Schreiber Johnson, S. Williams Reed Owen Snead Moore Wittum Washington Morrison Mitchell Beasley SF TOTAL			44 36 16 16 1 10 1 2 1	Net 705 634 237 201 107 36 25 24 13 4 -1 -2 -3 1981	Avg. 4.1 3.6 5.4 5.5 6.7 2.3 25.0 2.4 13.0 2.0 -1.0 -2.0 -3.0	Long 64 21 32 71 77 25 8 13 7 0 0	. TDs 0 3 2 2 3 0 1 1 0 0 0 0 0 0 0 0 0 1 0 0 0 0 0 0
Opponents Totals			503	2024	4.2	33	13
PASSING Owen Snead Reed Morrison Abramowicz Spurrier	48 74 51 1	88 30 29 21 1	Pct. 47.8 62.5 39.2 41.2 100.0 33.3	Yds. 1327 368 316 227 41 2	TDs 10 2 2 1 0	Int. 15 1 7 5 0	Tkld. 25/202 2/15 7/50 0/0 0/0 1/7
SF Totals Opponents Totals		170 178	41.1 52.5	2281 2178	15 14	28 20	35/274 28/247
RECEIVING Schreiber Washington Abramowicz Jackson Mitchell Beasley Kwalick Johnson, S. Moore Williams			29 25 23 19 17 13 11	Yds. 217 615 369 190 262 253 231 106 29 9	Avg. 7.2 21.2 14.8 8.3 13.8 14.9 17.8 9.6 14.5 9.0	Long 16 58 30 31 25 68 36 23 26 9	TDs 1 6 1 2 0 3 2 0 0 0 0
SF Totals Opponents Totals INTERCEPTIONS McGill Nunley Johnson, J. Holmes Vanderbundt Phillips Wilcox Taylor	BY		No. 5 4 3 3 2	2281 2178 Yds. 71 30 50 26 22 27 21 0	13.4 12.2 Avg. 14.2 7.5 16.7 8.7 11.0 27.0 21.0 0.0	68 64 Long 45 20 37 14 18 27 21	15 14 TDs 0 0 0 0 0 0 0
SF Totals Opponents Totals			20 28	247 409	12.3 14.6	45 55	1

FORTY NINER STATISTICS-1974

INDIVIDUAL STATISTICS

KICKOFF RETURNS		No.	Yds.	Avg.	Long	TDs
Holmes		25	612	24.5	57	0
Moore		7	397	22.1	51	0
Jackson			103	20.6	30	Ö
Johnson, S.			31	15.5	17	0
West			0	0.0	0	0
West		_	-	0.0	_	- 0
SF Totals			1143	22.4	57	0
Opponents Totals		. 51	1099	21.5	59	0
PUNTING		No.	Yd.	Avg.	Lg.	Blk.
Wittum		68	2800	41.2	67	1
Gossett		2	56	28.0	31	Ô
Gussett				20.0	31	-
SF Totals		70	2856	40.8	67	1
Opponents Totals	111111111111111111111111111111111111111	. 75	2927	39.0	61	1
PUNT RETURNS	No.	FC	Yds.	Avg.	Long	TDs
Moore	5	0	149	29.8	88	1
McGill		3	171	8.5	47	ô
Holmes	9	0	45	5.0	22	0
Taylor	10	2	38	3.8	21	0
Taylor	10	-	.00	3.0	21	U
SF Totals	44	5	403	9.2	88	1
Opponents Totals	46	2	491	10.7	45	0
	-					
SCORING	200	uchdown	The state of the state of	What is	F014 /8	
Sec. of	Run	Pass	Retn.	XPM/A	FGM/A	Pts.
Gossett		0	0	11/24	25/27	58
Washington	0	6	0	0/0	0/0	36
Schreiber	3	1	0	0/0	0/0	24
Beasley	0	3	0	0/0	0/0	18
Williams	. 3	0	0	0/0	0/0	18
Jackson		2	0	0/0	0/0	12
Johnson, S.		0	0	0/0	0/0	12
Kwalick		2	0	0/0	0/0	12
Moore	1	ō	1	0/0	0/0	12
Abramowicz		1	0	0/0	0/0	6
		0				
Belk			1	0/0	0/0	6
Owen		0	0	0/0	0/0	6
Wilcox	0	0	1	0/0	0/0	6
SF Totals	10	15	3	11/24	25/27	226
Opponents Totals	13	14	2	12/19	26/29	236

HIGH MARKS OF 1974

TOP INDIVIDUAL PERFORMANCES-1974 . . .

Rushing: 106 yards (20 carries), Larry Schreiber vs. Atlanta 11/24) 91 yards (14 carries), Wilbur Jackson vs. St. Louis (10/6) (14 carries), Wilbur Jackson at Detroit (10/14)

(19 carries, Wilbur Jackson at Cleveland (12/1)

Passing: 15 of 26 for 316 yds., 2 TDs, Tom Owen at Chicago (11/17) 15 of 26 for 206 yds., 2 TDs, Tom Owen vs. Oakland (10/27)

Receiving: 8 for 57 yds., Larry Schreiber vs. Los Angeles (11/4) 7 for 121 yds., 1 TD, Gene Washington at Dallas (11/10)

Interceptions: 1 for 45 yds., Ralph McGill vs. Green Bay (12/8) 1 for 37 yds., Jimmy Johnson vs. Atlanta (11/24)

Six other players had one in single game performances.

Kickoff Returns: 5 for 114 yds., Manfred Moore at Los Angeles (10/20) 4 for 88 yds., Mike Holmes at Dallas (11/10)

Punt Returns: 6 for 76 yds., Ralph McGill vs. New Orleans (12/15)

2 for 96 yds., 1 TD, Manfred Moore vs. Atlanta (11/24)

Scoring: 12 pts. (2 TDs), Gene Washington vs. Atlanta (11/24)
12 pts. (2 TDs), Larry Schreiber vs. New Orleans (12/15)
9 pts. (2 FGs. 3 PATs), Bruce Gossett vs. Atlanta 12/24)

TOP TEAM PERFORMANCES-1974 . . .

Total Offense: 413 yds. (114r, 299p) at Chicago (11/17) 372 yds. (193r, 179p) vs. Oakland (10/27)

Passing: 299 yds. (15 of 26) at Chicago (11/17)
Rushing: 202 yds. (46 carries) vs. Atlanta (11/24)
Scoring: 35 pts. (5 TD, 5 PAT) vs. New Orleans (12/15)
Total Defense: 170 yds. (99r, 71p) at Chicago (11/17)

Rushing Defense: 75 yds. vs. Atlanta (11/24)

Passing Defense: 71 yds. (14 of 28, 2 int., 3 sacks) at Chicago (11/17)

Sacks: 6 for 40 yds. vs. Atlanta (11/24) 5 for 41 yds. at Cleveland (12/1) Scoring Defense: 34-0 at Chicago (11/17) 27-0 vs. Atlanta (11/24)

LONGEST PLAYS-1974 . . .

Run From Scrimmage: 71TD, Del Williams vs. Oakland (10/27) 64, Wilbur Jackson at Detroit (10/14)

Pass Play: 68TD, Tom Owen to Terry Beasley at Chicago (11/17) 58TD, Joe Reed to Gene Washington vs. St. Louis (10/6)

Kickoff Return: 57, Mike Holmes vs. Oakland (10/27)

43, Mike Holmes vs. Green Bay (12/8)
Punt Return: 88TD, Manfred Moore vs. Atlanta (11/24)
Interception Return: 45, Ralph McGill vs. Green Bay (12/8)

Punt: 67, Tom Wittum at New Orleans (9/15)

Fumble Returns: 19TD, Bill Belk vs. New Orleans (12/15) Field Goal: 46. Bruce Gossett vs. Los Angeles (11/4)

49ER DEPARTMENTAL LEADERS - 1974

CATEGORY	PLAYER Bruce Gossett	STATISTICS 58 pts., 25 PATS, 11 FGs	NFC RANK 8th	NFL RANK *24th	NFL LEADER Marcol, Green Bay
Rushing	Wilbur Jackson	705 yds., 174 atts., 4.1 avg.	Bth	17th	Armstrong, Denver
Passing	Tom Owen	88 of 184, 1327 yds., 10 TDs, 15 int.	10th	21st	Anderson, Cincinnati
Receiving	Larry Schreiber	30 for 217 yds., 1 TD	36th	60th	Mitchell, Baltimore
Punting	Wittum	68 for 41.2 avg., 67 longest	2nd	4th	Guy, Oakland
Interceptions	Ralph McGill	5 for 71 yds.	9th	18th	Thomas, Kansas City
Kickoff Returns	Mike Holmes	25 for 612 yds., 24.5 avg., 57 longest	6th	14th	Metcalf, St. Louis
Punt Returns	Ralph McGill	20 for 171 yds., 8.5 avg., 47 longest	13th	25th	Parrish, Cincinnati

49ERS' 1974 FINAL GAME SUMMARIES

49ERS 17, SAINTS 13 Tulane Stadium (65,071)

The 49ers opened the season in New Orleans with Joe Reed starting at quarterback in place of Steve Spurrier who was injured the previous week in the final proseason game. On the Saints' first possession Skip Vonderbundt picked off a deflected Archie Manning pass and returned it to the New Orleans' 3 vard line and rookie Manfred Moore scored his first 49er touchdown two plays later, hitting off tackle from 3 yards out. From there the Saints' defense took over and a Bill McClard field goal at the end of the third quarter gave the Saints a 13-10 lead entering the final period. New Orleans appeared to have the game locked up until punter Donnie Gibbs, with less than two minutes remaining, bubbled the snup and the ensuing blocked pant was returned by Windlan Hall to the Saints' 9 yard line. Rookie Sammy Johnson, on his only carry of the day, swept left end for the nine yards and the 19er defense withstood a last minute Archie Manning drive to preserve the victory.

San	Francisco	7	0	3	7 - 17
New	Orleans	0	10	0	3 - 13

SF—Moore 3 yard run (Gossett PAT)
NO—Parker 4 yard pass from Manning (McClard PAT)
NO—23 yard FG by McClard

SF-19 yard FG by Gossett NO-31 yard FG by McClard

SF-S. Johnson 9 yard run (Gossett PAT)

S.F.	N.O.
15	22
214	269
158	120
56	149
15/7/3	28/16/2
	4/24.9
1/0	4/1
6/85	6/48
139	113
	15 214 158 56 15/7/3 2/56.0 1/0 6/85

49ERS 16, FALCONS 10 Atlanta Stadium (57,122 sold) (47,686 att.)

The alext 19er defense intercepted two of quarterback flob Lee's first three passes (one by Skip Vanderbundt, the other by Jimmy Johnson) and the offense converted them into two quick touchdowns. Joe Reed hit Danny Schreiher pounded over from the one to give the 19ers an early 13-0 lead. The 19er defense allowed the only offense the only other scoring were fourth quarter field goals by each team in a day dominated by the defenses, Larry Schreiher and troops of the only other scoring were fourth quarter field goals by each team in a day dominated by the defenses, Larry Schreiher and rookie Wilhur Jackson teamed up for 138 yards on the ground, and the 19er defense picked off three Bob Lee passes while limiting him to just 99 yards in the air.

San Francisco	13	0	0	3 - 16
Atlanta	7	0	0	3 - 10

SF—Abramowicz 13 yard pass from Reed (PAT blocked) SF—Schreiber 1 yard run (Gossett PAT) A—Malone 1 yard run (Mike-Mayer PAT) A-32 yard FG by Mike-Mayer SF-25 yard FG by Gossett

	5.F.	Atlanta
First Downs	17	15
Total Offensive Yards	272	209
Rushing Yards	173	127
Passing Yards	99	82
Passes att./comp./had int.	22/7/1	23/10/3
Punts (number/avg.)	3/26.3	4/37.5
Fumbles (number/lost)	2/1	4/3
Penalties (number/yards)	1/5	3/20
Return Yardage	172	168

49ERS 3, BENGALS 21 Candlestick Park (51,323 sold) (49,895 att.)

Cincinnati totally shot down the 190r passing game allowing only nine not yards passing in the first half and 55 for the game. Quarterlack Ken Anderson threw a 22 yard touchdown pass to fleet wide receiver Isome Cartis in the second quarter for the only points the Bengal defense would need. Anderson ran another score in binself and sub-quarterback Wayne Clark added an insurance touchdown on an 8 yard hootby in the final period. Only bright spot for the 190s was the running of Wilbur Jackson who picked up 33 yards on 17 cartes to lead all rushers. The 49ors only scoring came on a 22 yard Bruce Gossett field goal in the second quarter.

Cincinnati	0	7	7	7 - 21
San Francisco	0	3	0	0 — 3

SF—22 yard FG by Gossett CIN—Curtis 22 yard pass from Anderson (Muhlmann PAT CIN—Anderson 14 yard run (Muhlmann PAT) CIN—W. Clark 8 yard run (Muhlmann PAT)

	S.F.	CIN.
First Downs	14	19
Total Offensive Yards	226	373
Rushing Yards	171	205
Passing Yards	55	168
Pass att./comp./had int.	22/11/2	20/12/2
Punts (number/avg.)	5/45.0	4/37.5
Fumbles (number/lost)	3/1	1/0
Penalties (number/yards)	6/55	8/80
Return Yardage	106	59

49ERS 9. CARDINALS 34 Candlestick Park (50,489 sold) (48,675 att.)

A 58 yard scoring bomb from Loc Reed to Gene Washington and a 20 yard field goal by Bruce Gossett offset Terry Metcalf's 24 yard touchdown burst and provided the 49 ors with a slim 9.7 halftime lead over the Cardinals. In the third quarter the Card's big play offense exploded as they soured 24 points on only 15 plays. Jim Hart showed why he was named MVP in the National Football Conference by rifling touchdown passes of 57 and 59 yards to speedster Mel Gray and tossing a third scoring pass to Donnie Anderson, all in the space of 11 minutes. 49 or quarterbacks Reed, Dennis Morrison, and Tom Owen could manage only 7 for 20 in the sire. Wilhart Jackson continued to shine, picking up 91 yards in 14 carries.

St. Louis San Francisco	0 6	7	24	3 —	34
SF—Washington 58 yard SF—20 yard FG by Gossel StL—Metcail 74 yard run StL—Gray 57 yard pass fr StL—Anderson 4 yard pas StL—47 yard FG by Bakker StL—Gray 59 yard pask fr StL—42 yard FG by Bakker	L (Bakke om Har s from en om Har	n PAT t (Bal Hart (') ken PA Bakken	T) PAT)	
First Downs Total Offensive Yards			S.F. 12 306	4	21 107

	S.F.	St.L.
First Downs	12	21
Total Offensive Yards	306	407
Rushing Yards	186	223
Passing Yards	120	184
Passes att./comp./frad int.	20/7/2	19/11/2
Punts (number/avg.)	7/42.0	3/45.3
Fumbles (number/lost)	6/1	3/0
Penalties (number/yards)	5/35	4/34
Return Yardage	119	151

49ERS 13, LIONS 17 Tiger Stadium (49,756 sold) (45,199 att.)

With Dennis Morrison starting at quarterback, the 19ers won the statistical buttle with the Lions but lost the game as costly penalties and key interceptions proyided the difference. A pass interference call in the end zone set up Detroit's first touchdown and Dick Jaucon's 45 yard punt return to the 49er 13 yard line set up the deciding score. Morrison put the ball up 40 times, completing 17 for 171 yards and one score, an 11 yard toss to Wilbur Jackson late in the final period. The 19ers were frustrated by two interceptions deep in Lion territory that nipped two potential scoring drives. Jackson broke off his longest run of the year, a 64 yard dash around left end in the third quarter, but Jauron made a touchdown saving tackle on the 2 yard line. The 19ers were anable to punch it in in three attempts and had to settle for a Bruce Gossett field goal,

San Francisco	3	0	3	7 - 13
Detroit	. 0	10	0	7 - 17
A STATE OF STREET ASSESSMENT				

SF-27 yard FG by Gossett
DET—Owens I yard run (Mann PAT)
DET—31 yard FG by Mann
SF—19 yard FG by Gossett
DET—Walton 13 yard pass from Munson (Mann PAT)
SF-Jackson 11 yard pass from Morrison (Gossett PAT)
21 - Busham az Jara pass rivin marriado (dessere (1711)

	S.F.	Detroit
First Downs	17	13
Total Offensive Yards	309	229
Rushing Yards	138	99
Passing Yards	171	130
Passes att./comp./had int.	40/17/3	32/15/1
Punts (number/avg.)	5/45.2	7/38.5
Fumbles (number/lost)	1/0	0/0
Penalties (number/yards)	5/62	11/110
Return Vardage	171	299

49ERS 14. RAMS 37 Los Angeles Coliseum (74,070)

The Rams secred four first half touchdowns in racing out to a 27-0 halftime lead. Dave Elmontorf picked off a Dennis Morrison pass on the 19ers' first possession and went 52 vards untouched for an early score. James Harris had a big day completing 12 of 15 passes for 276 yards and 3 touchdowns, including bombs of 50 and 14 yards to Lawrence McCutcheou and Harold Jackson respectively. Harris also ran for a score himself. Morrison and Joe Reed were ineffective in the first half, between them bitting only 2 of 11 passes for 28 yards with 2 interceptions. Tom Owen started the second half and closed the 19ers to 27-11 with two third quarter touchdown pusses, but that was to be the extent of the 49cts' scoring. The Ram defense completely shut off the 49er ground game, holding them to just 67 yards for the game. A third quarter Danny Abramowicz reception gave him the career consecutive-game receiving record of 97, breaking the old record of 96 held by Lance Alworth.

Los Angeles	14	13	0	10 —	
LA-Elmendorf 52 yard i					
LA-McCutcheon 50 yard LA-McCutcheon 13 yard					
LA-Harris 4 yard run (P	AT fail	ed)			
SF—Beasley 13 yard pass					
SF—Jackson 24 yard pass LA—46 yard FG by Ray					
LA-Jackson 44 yard pas	s from	Harris !	Ray P	AT)	

37

Can Evansian

First Downs	S.F. 12	L.A. 19
Total Offensive Yards	208	398
Rushing Yards	67	122
Passing Yards	141	276
Passes att./comp./had int.	30/12/3	16/12/0
Punts (number/avg.)	5/47.8	3/29.0
Fumbles (number/lost)	1/0	2/1
Penalties (number/yards)	5/43	6/52
Return Yardage	176	195

49ERS 24, RAIDERS 35 Candlestick Park (61,385 sold) (58,284 att.)

Tom Owen took over as starting quarterback against the Raiders and completed 15 of his 26 passes for 200 yards and 2 touchdowns. The teams teaded scores in the first half, Oakland getting two touchdowns on a 17 yard Mary Hubbard burst and a 36 yard Ken Stabler to Cliff Branch scoring pass. The 19ers responded with a touchdown pass of 5 yards from Owen to Larry Schreiber and a 37 yard Bruce Gossett field goal. The third quarter was wild with cuth team scoring two touchdowns in the space of seven minutes, the most spectacular being Delvin Williams' 71 yard scoring dash, the 19ers' horgest run from scrimmage of the season. Entering the final period the Raiders held a slim 28-24 advantage but the 49ers had the momentum. Three times in the find quarter they penetrated Oakland's 25 yard line and each time the Raiders forced a turnover, two interceptions and one fumble. Harold Hart picked up a fundded punt and ran 40 yards for a senge to add the clincher for the Raiders,

Oakland	7	7	14	7 - 35
San Francisco	7	3	14	0 - 24

SF-Schreiber 5 yard pass from Owen (Gossett PAT) OAK-Hubbard 17 yard run (Blanda PAT) SF-37 yard FG by Gossett OAK—Branch 36 yard pass from Stabler (Blanda PAT) SF—Williams 71 yard run (Gossett PAT) SF—Beasley 21 yard pass from Owen (Gossett PAT) 04K—Banaszek 1 yard run (Blanda PAT) 04K—Casper 2 yard pass from Stabler (Blanda PAT)

OAK-Hart 40 yard fumble return (Blanda PAT)

8
7
4
3
0
7
1
9
8

49ERS 13, RAMS 15 Candlestick Park (58,555 sold) (57.502 att.)

The Rams continued their dominance over the 49ers as they won their ninth consecutive game between the two clobs. The last 49er victory was a 20-6 decision in the Coliscum in October 1970. Tom Owen started his second game for the 49ers but was unable to generate any first half offense as the Rams built up a 12-3 lead by intermission. Newly acquired Norm Socad saw his first action as a 49er, going all the way in the second half. The veteran Snead completed 11 of his 17 passes for 149 yards and I touchdown, a 39 yard strike to Com-Washington for the 49ers' only touchdown of the afternoon. The Ram defense brought the 19er running game to a standstill, allowing them only 65 yards on the ground, as well as sacking 19er quarterback five times.

Los	Angeles	6	6	0	3 - 15
San	Francisco	0	3	3	7 - 13

LA-Baker 1 yard run (PAT misses)

LA—Klein 23 yard pass from Harris (PAT missed) SF—46 yard FG by Gossett SF—31 yard FG by Gossett

-20 yard FG by Ray

-Washington 39 yard pass from Snead (Gossett PAT)

	S.F.	L.A.
First Downs	11	18
Total Offensive Yards	266	303
Rushing Yards	65	158
Passing Yards	201	145
Passes att./comp./had int.	29/15/1	20/12/0
Punts (number/avg.)	6/40.0	6/37.7
Fumbles (number/lost)	1/1	3/2
Penalties (number/yards)	6/46	4/42
Return Yardage	127	140

49ERS 14, COWBOYS 20 Texas Stadium (53.666 sold) (50,018 att.)

The Dallas Cowboys, behind the running of Calvin Hill, sent the 49ers down to their seventh consecutive defeat (a team record), Hill gained 153 yards on 32 carries and scored both Cowboy touchdowns, Tom Owen started the second half in place of Norm Snead and gave the 19ers a 14-13 lead early in the fourth quarter on a 12 yard touchdown toss to Gene Washington. Roger Staubach brought the Cowboys right back with a 70 yard drive, capped by Hill's 6 yard scoring sweep, to close out the 49crs attempt to break their losing streak. The 49cr running game was held in check once again, managing only 64 yards against the tough Cowhoy defense, Gene Washington had his best game of the season with 7 receptions for 121 yards and a touchdown.

San Francisco	0	7	0	7 - 14
Dallas	10	0	3	7 - 20
B 100 2 10 10 10 10				

D—Hill 1 yard run (Herrera PAT) D-30 yard FG by Herrera

SF—Kwalick 4 yard pass from Snead (Gossett PAT)
D—27 yard FG by Herrera

SF-Washington 12 yard pass from Owen (Gossett PAT) D-Hill 6 yard run (Herrera PAT)

	S.F.	Dallas
First Downs	20	21
Total Offensive Yards	326	379
Rushing Yards	64	221
Passing Yards	262	158
Passes att./comp./had int.	35/21/0	14/9/0
Punts (number/avg.)	4/43.2	3/42.6
Fumbles (number/lost)	2/1	4/3
Penalties (number/yards)	5/50	5/55
Return Yardage	113	113

49ERS 34. BEARS 0 Soldier Field (55,753 sold) (42,731 att.)

Breaking their seven game losing streak in convincing fashion, the 19ers threw a 34-0 shatout at the Chicago-Bears. Tom Owen sparked a 20 point second quarter outburst that decided the issue early. Owen opened the scoring binself with a I yard plunge and then fired two scoring passes in the last two minutes of the half, one for 68 yards to Terry Beasley, the other 20 yards to Ted Kwalick, The 68 yard bomb to Beasley was the thers longest passing play of the season. On the day Owen completed 15 of his 26 passes for 316 yards. While the offense was rolling up 413 yards, the 49er defense was in complete command. They yielded only 170 yards to the Bears, 99 rushing and only 71 through the air, and held them to eight first downs.

San Francisco	0	20	7	7 - 34
Chicago	0	0	0	0 - 0

SF-Owen 1 yard run (PAT failed)

SF-Beasley 68 yard pass from Owen (Gossett PAT) SF-Kwalick 20 yard pass from Owen (Gossett PAT)

SF-S. Johnson 1 yard run (Gossett PAT)

SF-Williams 6 yard run (Gossett PAT)

San Land	S.F.	Chicago
First Downs	22	8
Total Offensive Yards	413	170
Rushing Yards	114	99
Passing Yards	299	71
Passes att./comp./had int.	26/15/3	28/14/2
Punts (number/avg.)	4/37.0	8/37.0
Fumbles (number/lost)	2/1	4/1
	5/30	7/50
Penalties (number/yards)		1/30
Return Yardage	63	194

49ERS 27, FALCONS 0 Candlestick Park (51,014 sold) (45.435 att.)

The 19cr delense held the Falcons scoreless and Toni Owen threw two touchdown passes to Gene Washington as the 49ers ran up their second straight shutout. It marked the first time since 1961, when they blanked Los Angeles and Detroit on successive Sundays, that the 49ers had had consecutive shutouts. The defense held the Falcons to 75 yards on the ground and forced

five turnovers, two tumbles and three interceptions. The defense also sacked Atlanta quarterbacks four times, Cedrick Hardman accounting for three of those. Owen connected with Washington on scoring passes of 5 and 53 yards in the first half and rookie Manfred Moore raced 88 yards to a score on a punt return in the fourth quarter. Moore's punt return was the second longest in 49er history, topped only by a 94 yard return by Hugh McElhenny against the Bears in 1952,

Atlanta San Francisco 13 - 27

SF-Washington 5 yard pass from Owen (Gossett PAT) SF-Washington 53 yard pass from Owen (Gossett PAT)

SF-Moore 88 yard punt return (Gossett PAT)

SF-20 yard FG by Gossett

SF-42 yard FG by Gossett

	S.F.	Atlanta
First Downs	18	10
Total Offensive Yards	291	192
Rushing Yards	202	75
Passing Yards	89	117
Passes att./comp./had int.	19/8/1	34/15/3
Punts (number/avg.)	6/43.2	7/42.9
Fumbles (number/lost)	3/1	2/2
Penalties (number/yards)	2/20	6/49
Return Yardage	182	194

49ERS O. BROWNS 7 Cleveland Stadium (53,924 sold) (24,559 att.)

The day belonged to the weather as neither the 49ers nor the Browns could mount any type of sustained attack in cold and snowy Cleveland Stadium. The game was scoreless until Eddic Brown's interception of a Tom Owen pass set up Ken Brown's I yard plunge with 3:21 remaining in the game. That score broke the 49cr defense's string of scoreless quarters at 11. The 49ers had opportunities to score, but Tom Owen threw up five interceptions, three of them inside the Cleveland 5 yard line, as the 19ers suffered their first shutout since 1967 when they were blanked by the Green Bay Packers. Brown picked off three of Owen's passes and Clarence Scott was responsible for the other two thefts. Combined net yards passing for both reams was only 59 yards.

San Francisco	0	0	0	0 -	0
Cleveland	0	0	0	7 -	7

CLE-K. Brown 1 yard run (Cockroft PAT)

First Downs	S.F.	CLE.
Total Offensive Yards	192	183
Rushing Yards	159	157
Passing Yards	33	26
Passes att./comp./had int.	23/6/5	20/9/1
Punts (number/avg.)	8/33.9	9/39.9
Fumbles (number/lost)	2/1	3/1
Penalties (number/yards)	2/20	4/64
Return Yardage	86	110

49ERS 7, PACKERS 6 Candlestick Park (52,667 sold) (47,475 att.)

Neither the 49ers nor the Packers could generate much in the way of offense as turnovers and stingy defense dominated the day. Two Chester Marcol field goals of 43 and 29 yards were the only scoring as Green Bay entered the final quarter with a 6-0 advantage, Norm Snead, who had opened the second hall in place of Tom Owen, set up the only touchdown of the afternoon with a 17 yard screen to Sperms Inline a that carried down to the Packer I yard line mid way through the final period. Two plays later Dely. Widow skirted right end for the score and Bruce Gossett's PA gave the 49ers the victory. For the third time in the last four games the 19er defense did not yield a touch:

Green Bay	7	0	2	n	15
Green Day	0		3	11	1.7
San Francisco	0	0	0	7 -	. 7

GB-43 yard FG by Marcol GB-29 yard FG by Marcol SF-Williams 2 yard run (Gossett PAT)

	S.F.	G B
First Downs	17	14
Total Offensive Yards	283	228
Rushing Yards	103	133
Passing Yards	180	95
Passes att./comp./had int.	31/16/1	30/16/2
Punts (number/avg.)	5/26.6	4/40.3
Fumbles (number/lost)	2/1	1/1
Penalties (number/yards)	4/43	6/75
Return Yardage	146	75

49ERS, 35, SAINTS 21 Candlestick Park (49,567 sold) (40,418 att.)

A season-ending victory over the Saints gave the 49ers four wins in their last five starts. Carrying a slim 14-7 lead into the wild final quarter the 49ers exploded for two touchdowns in 23 seconds. Tour Owen connected with Gene Washington for a 17 yard touchdown pass and two plays after the ensuing kickoff, Cedrick Hardman forced Saint quarterback Larry Cipa to fumble and Bill Belk picked the loose ball up on the New Orleans 19 yard line and rumbled in for the score. Bobby Scott replaced Cipa and brought the Saints right back with touchdown passes to Paul Scal and Bob Newland, but Dave Wilcox picked off a Scott pass in the flat and carried it 21 vards for a score to ice the win for the 49ers.

New Orleans . San Francisco 7

SF—Schreiber 5 yard run (Gossett PAT) NO—Cipa 1 yard run (McClard PAT)

SF-Schreiber 1 yard run (Gossett PAT) SF-Washington 17 yard pass from Owen (Gossett PAT)

SF—Belk 19 yard fumble return (Gossett PAT) NO—Seal 7 yard pass from Scott (McClard PAT)

NO-Newland 10 yard pass from Scott (McClard PAT) SF-Wilcox 21 yard pass interception return (Gossett PAT)

Live Strategies and service and the service of the		
A CONTRACT OF THE PARTY OF THE	S.F.	N.O.
First Downs	18	23
Total Offensive Yards	338	318
Rushing Yards	160	121
Passing Yards	178	197
Passes att./comp./had int.	23/13/1	44/21/2
Punts (number/avg.)	6/45.8	7/44 7
Fumbles (number/lost)	2/2	4/2
Penalties (number/yards)	5/50	8/41
Return Yardage	176	192

FORTY NINER RECORD SECTION INDIVIDUAL RECORDS

BALL CARRYING

Most Times Carried Ball—Career 1667 1475	Joe Perry Joe Perry (NI	FL only)	1948-1960, 1963 1950-1960, 1963
Most Times Carried Ball—One Season 258	J. D. Smith		1962
Most Times Carried Ball—One Game 31 31	J. D. Smith J. D. Smith	At Chicago B	
Most Yards Gained—Career 8689 7344	Joe Perry Joe Perry (NI	L only)	1948-1960, 1963 1950-1960, 1963
Most Yards Gained—One Scason 1049	Ice Perry	2.2.7.9.0	1954
Most Yards Gained—One Game	Joe Perry	Demoit	11/2/58
Highest Average Gain—Career 4.89 (4288 Yards—877 (arries) 5.21 (8689 Yards—1667 Carries) 4.98 (7344 Yards—1475 Carries) Highest Average Gain—One Game—10-15 A	Hugh McElh Joe Perry Joe Perry (N1		1952-60 1948-1960, 1963 1950-1960, 1963
13.23 (174 Yards—13 Carries)	Joe Perry	Detroit	11/2/58
Highest Average Gain—One Game—16-20 . 9.69 (135 Yards—16 Carries) 9.56 (133 Yards—16 Carries)	Joe Perry Joe Perry	Cleveland (AA	11/20/55
Highest Average Gain-One Game-Over		Green Bay (Milw	'aukee)
7.23 (159 Yards—22 Carries)	Hugh McElhe	enny Green Bay (Milw	11/23/58
Motas Ine Deere's records reflect only	the time he stand	for the Can Read	sizon Aller

PASSING

Most Passes Attempted—Career	John Brodie		1957-73
Most Passes Attempted—One Season	John Brodie		1066
Most Passes Attempted—One Game 54	John Brodie	at Chicago	11/13/66
Most Passes Completed—Career 2468	John Brodie	0:000000	1957-73
Most Passes Completed—One Season 242	John Brodie		1965
Most Passes Completed—One Game	Steve Spurier	Minneson	10/14/28
Highest Completion Percentage—Career 54.4% (2468 comps., 4540 atts.)	John Brodie		1957-73
Highest Completion Percentage—One Season 63.1% (176 Completions—279 Attempts)	Y A. Tittle		1957
Highest Completion Percentage—One Game— 86.7% (13 Completions—15 Attempts) 85% (17 comps., 20 atts.)	Frank Albert John Brodie	At Baltimore (AAC) Atlanta	10/10/48
Highest Completion Percentage—One Game— 80.95% (17 Completions—21 Attempts) Highest Completion Percentage—One Game—	John Brodie	At Los Angeles	11/18/62
76.4% (26 Completions—34 Attempts) Most Yards Gained Passing—Career	John Brodie	Green Bay	12/19/65
31.950 Most Yards Gained Passing—One Season	John Brodie		1957-73
3,112	John Brodie		1965
Most Yards Gained Passing—One Game	Y. A. Tittle	Baltimore	12/13/53
Most Passes Had Intercepted—Career	John Brodie		1957-73
Most Passes Had Intercepted—One Season 28	Y. A. Tittle		1955

INDIVIDUAL RECORDS (Cont'd)

(43152125317)	managed a such	74		
Most Passes Had Intercepted—One Game 6	John Brodie	At Detroit	11/4/73	
Most Touchdown Passes—Career	John Brodie		1957-73	
Most Touchdown Passes—One Season 50 29	John Brodie Frank Albert (A.	ACi	1965 1948	
Most Touchdown Passes—One Game	Frank Albert Cle John Brodie Steve Spurrier		10/9/49 11/23/65 11/19/72	
Most Yards Lost Attempting to Pass-One Se		Tit Omongo	1957	
Most Yards Lost Attempting to Pass-One G	ame	At Los Angeles	11/10/57	
PASS F	RECEIVING			
Most Receptions—Career	Billy Wilson		1951-60	
Most Receptions—One Season	Dave Parks		1965	
Most Receptions—One Game	Bernie Casey	ar Chicago	11/13/66	
Most Touchdown Passes—Career 49 49	Alyn Beals Billy Wilson		1946-52 1951-60	
Most Touchdown Passes—One Season 14 12	Alyn Beals (AA) Dave Parks Gene Washingto		1948 1965 1972	
Most Touchdown Passes—One Game.	Alyn Reals at Hernie Casey Dave Parks Bernie Casey	Los Angeles at Chicago (AAC) Brooklyn (AAC) At Minnesota At Baltimore Minnesota At New Orleans at San Diego	10/28/51 9/30/49 11/21/48 12/2/62 10/3/65 10/24/65 12/13/70 9/17/72	
Most Yards Receptions—Career 5802	Billy Wilson		1951-60	
Most Yards Receptions—One Season	Dave Parks		1965	
Most Yards Receptions-One Game 231	Dave Parks	At Baltimore	10/3/65	
Highest Average Gain Per Reception—One S 28.2 (12 Receptions—388 Yards)	eason-10-20 Rece Carroll Hardy	ptions	1955	
Highest Average Gain Per Reception—One S 20.7 (53 receptions, 1100 yards)	Gene Washingto	Receptions n	1970	
	TERCEPTIONS			
Most Interceptions—Career	Jimmy Johnson		1961-74	
Most Interceptions—One Season 10 9	Dave Baker Lowell Wagner Jim Cason (AAC Kermit Alexand	2)	1960 1951 1949 1968	
Most Interceptions—One Game 4 3	Dave Baker Dick Moegle Lowell Wagner Jim Cason At Bill Stits	At Los Angeles Chicago Bears Detroit Los Angeles (AAC) Pittsburgh	12/4/60 10/27/57 12/16/51	
Most Yards Interceptions Returned—Career 598	Jimmy Johnson		1961-74	

INDIVIDUAL RECORDS (Cont'd)

INDIVIDUAL	ECORDS (CORT	u.)	
Most Yards Interceptions Returned-One Sea	son Kermit Alexande		1968
Most Yards Interceptions Returned—One Gam 94 (1 Interception) 90 (2 Interceptions)		Chicago	12/11/66
		At Fittsburgh	11/24/68
Most Kickoffs Returned-Career	RETURNS		
Most Kickoffs Returned—One Season	Abe Woodson		1958-1964
37	Abe Woodson Kermit Alexander		1962 1966
Most Kickoffs Returned—One Game 7	Abe Woodson	At Detroit	9/23/62
Most Yards Kickoffs Returned—Career 4820	Abe Woodson		1958-1964
Most Yards Kickoffs Returned-One Season 1157	Abe Woodson		1962
Most Yards Kickoffs Returned-One Game 210	Abe Woodson	Detroit	
Highest Average Kickoff Return-Career		Detroit	11/11/62
27.7 (174 Returns—4820 Yards) Highest Average Kickoff Return—One Season	Abe Woodson		1958-1964
34.4 (16 Returns—551 Yards) Highest Average Kickoff Return—One Game-	Joe Arenas -3 or More Return	5	1953
67.7 (3 Returns—202 Yards) 52.7 (2 Returns—158 Yards)	Len Lyles Abe Woodson	Baltimore At Los Angeles	12/18/60
	RETURNS	711 -144 - 210 440	107.07.0
Most Punts Returned-Career			0652663
124 Most Punts Returned—One Season	Joe Arenas		1951-57
Most Punts Returned—One Game	Bruce Taylor		1970
9 Most Yards Punts Returned—Career	Ralph McGill	At Atlanta	10/29/72
1,141 (123) returns) Most Vards Punts Returned—One Season	Bruce Taylor		1970-74
516	Bruce Taylor		1970
Most Yards Punts Returned—One Game 133 (6 returns)	Bruce Taylor a	t Houston Oilers	11/15/70
Highest Average Punt Return—Career 9.83 (83 Returns—816 Yards) 14.03 (67 Returns—940 Yards)	Abe Woodson Jim Cason		1958-1963 1948-54
Highest Average Punt Return—One Season 16.7 (21 Returns—351 Yards) 15.7 (11 Returns—173 Yards)	Jim Cason (AAC Jim Cason		1949 1950
Highest Average Punt Return—One Game—3 40.7 (3 Returns—122 Yards)	or More Returns Hugh McElhenny	At Chicago Bears	10/19/52
PUN	TING		
Most Punts—Career 511	Tommy Davis		1959-69
Most Punts-One Season	Tommy Davis		1964
Most Punts-One Game		. Chiana Passa	
Most Yards Punting—Career		t Chicago Bears	10/17/54
22,857 Most Yards Punting—One Season	Tommy Davis		1959-69
3599 Most Yards Punting—One Game	Tommy Davis		1964
475 Highest Punting Average—Career—100 or Mo	Tommy Davis	At Detroit	10/6/63
45 3 (371 Punts—16798 Vards)	Lommy Havis		1959-1964
Highest Punting Average—One Season—30 or 48.2 (31 Punts—1495 Yards) 45.7 (59 Punts—2694 Yards)	Frank Albert (A.A. Tommy Davis	(C)	1949 1959
Highest Punting Average—One Game—3-b Pu	Larry Barnes	Chicago Cardinals	0/29/57
54.5 (4 Punts—218 Yards) 54.5 (4 Punts—218 Yards)	Tommy Davis	Chicago	11/19/61

RECORD SECTION
INDIVIDUAL RECORDS (Cont'd)

INDIVIDUAL	RECORDS (C	ont'd)	
Highest Punting Average—One Game—7 or 47.8 (8 Punts—382 Yards) 47.5 (8 Punts—380 Yards)	More Punts Tommy Davi Bill Jessup	s At Baltimore At Los Angeles	10/13/63
SC	ORING		
Most Points Scored—Career 737 (130 FGs, 347 Extra Points)	Tommy Davis	s	1959-69
Most Points Scored-One Season 114 (6 Touchdowns, 10 Field Goals, 48 I	Extra Points)	Gordy Soltau	1953
Most Points Scored—One Game 26 (3 Touchdowns, 1 Field Goal, 5 1	Extra Points)	Gordy Soltan	10/28/51
Most Touchdowns Scored-Career		Los Angele	8
80 57	Jue Perry (N	EL only)	1948-60 1950-60
Most Touchdowns Scored—One Season 14 13	Alyn Beals (A	(AC)	1948 1953
Most Touchdowns Scored—One Game	Joe Perry	22.000	Service A.Z.
40.	Bill Kilmer	At Minnesota	10/15/61
Most Extra Points Attempted—Career	Tommy Davis	8	1959-69
Most Extra Points Attempted—One Season	Joe Vetrano (1161	1948
53	Tommy Davis	MACI	1965
Most Extra Points Attempted—One Game 9 7		At Brooklyn (AAC) At Detroit	11/21/48 10/1/61 9/19/65
Most Extra Points—Career 347 (349 Attempts)	Tommy Davis		1959-69
Most Extra Points—One Season 62 (66 Altempts) 52 (53 Attempts)	Joe Vetrano (Tommy Davis	AAC)	1948 1965
Most Extra Points—One Game 7	Joe Verrano Tommy Davis	At Brooklen (AAC) At Detroit	11/21/48 10/1/61
Most Field Goal Attempts—Career	Tommy Davis		9/19/65
Most Field Goal Attempts-One Season	Bruce Gossett		1971
Most Field Goal Attempts—One Game	Gordy Soltau	Green Bay (Milwaukee	11/23/58
Most Field Goals—Career	Tommy Davis	Committee of the Commit	1959-69
Most Field Goals—One Season 26	Bruce Gossett		1973
Most Consecutive Field Goals—One Season	Bruce Gossett		1973
Most Field Goals-One Game	Bruce Gossett		9/23/73
Highest Extra Point Percentage—Career—10 99.4% (349 atts., 347 made)		pts.	1959-69
Highest Extra Point Percentage—One Season 100% (56 Attempts—56 Made) (33 Attempts—33 Made) (31 Attempts—31 Made) (44 Attempts—44 Made) (36 Attempts—36 Made) (33 Attempts—33 Made)	Joe Vetrano (Gordy Soltan Tommy Davis Tommy Davis Tommy Davis Tommy Davis	ttempts AAC)	1939-69 1949 1957 1959 1961 1962 1967
Highest Field Goal Percentage—Career—50 72.4% (156 atts., 113 made)	or More Attemp Bruce Gossett		1070-74
Highest Field Goal Percentage—One Season 78 7% (33 atts., 26 made)	Bruce Gossett		1973

FORTY NINER RECORD SECTION

TEAM RECORDS

BALL CARRYING

Most Rushing Plays-One Season	(AAC)	1948 1951
523 Most Rushing Plays-One Game 56	At Green Bay (Milwaukee) Detroit Baltimore Los Angeles (AAC)	10/10/54 10/25/53 10/29/50 9/19/48
Fewest Rushing Plays-One Season 359		1958
Fewest Rushing Plays—One Game	At Minnesota	12/14/69
Most Rushing Plays Allowed—One Season	The strandinger	1955
Most Rushing Plays Allowed-One Game	At Chicago Bears	11/19/50
Fewest Rushing Plays Allowed-One Season	At Cheago Dears	1954
Fewest Rushing Plays Allowed-One Game	A + Dt-31-3-1-13-	22 34 4 4
Most Yards Rushing-One Season	At Philadelphia	10/15/67
3663 2498	(AAC)	1948 1954
Most Yards Rushing—One Game 390 324	Baltimore (AAC) At Minnesota	10/24/48 10/15/61
Most Yards Rushing Allowed—One Season 2241		1962
Most Yards Rushing Allowed-One Game 324	At Los Angeles	11/9/58
Fewest Yards Rushing—One Season 1332		1964
Fewest Yards Rushing—One Game	At Minnesota	12/14/69
Fewest Yards Rushing Allowed—One Season 873 1371	(AAC)	1946 1954
Fewest Yards Rushing Allowed—One Game 1 7	At Los Angeles (AAC) At New Orleans	10/12/46 10/1/72
Highest Rushing Average—One Season 5.07 5.65	(AAC)	1948 1954
Highest Rushing Average—One Game 10.96 (24 Plays—263 Yards)	Dallas	10/26/52
Lowest Rushing Average—One Game 0.9 (12 yds., 14 atts.)	At Minnesota	12/14/69
Lowest Rushing Average—One Season 3.4 (468 carries, 1578 yards) 3.67 (592 Plays—2175 Yards)	(AAC)	1970 1946
PA	SSING	
Most Passes Attempted—One Season		1966
500 Most Passes Attempted—One Game	1/07/	
54 Fewest Passes Attempted—One Season	At Chicago	11/13/66
252 264	(AAC)	1946 1959
Fewest Passes Attempted—One Game 12 14	At Los Angeles (AAC) At Baltimore	12/5/48 11/29/53
Most Passes Completed—One Season		1959

Most Passes Completed—One Game	Minnesota	10/14/73
Fewest Passes Completed—One Season 130 132	(AAC)	1946 1959
Fewest Passes Completed-One Game	Tion Combined Library	
5	Los Angeles (AAC) Chicago (AAC) At Los Angeles	9/19/49 11/30/46 11/4/51
Highest Completion Percentage-One Season	Minnesota	9/30/62
62.6% (305 Attempts—191 Completions) Highest Completion Percentage—One Game		1957
80% (20 Attempts—16 Completions) 80.95% (21 Attempts—17 Completions)	At Baltimore (AAC) At Los Angeles	10/10/48 11/18/62
Lowest Completion Percentage—One Season 44.7% (349 Attempts—156 Completions)		1963
Lowest Completion Percentage—One Game 28.6% (14 Attempts—4 Completions) 28.6% (14 Attempts—4 Completions) 26.32% (19 Attempts—5 Completions)	Chicago (AAC) Los Angeles (AAC) Minnesota	11/30/45 9/19/49 9/30/62
Most Net Yards Passing—One Season 3,487		1965
Most Net Yards Passing-One Game 545	Baltimovė:	12/13/53
Most Net Yards Passing Allowed-One Seaso 3311		1963
Most Net Yards Passing Allowed-One Game	DV-01	
419 (460 Gross) Fewest Net Yards Passing—One Season	Dallas	11/10/63
1549 Fewest Net Yards Passing—One Game		1959
Fewest Net Yards Passing Allowed-One Sea	Los Angeles	10/7/56
1638 Fewest Net Yards Passing Allowed-One Gan		1952
-18	Los Angeles	10/10/71
Most Passes Had Intercepted—One Season 29		1958
Most Passes Had Intercepted—One Game 7	At Los Angeles	10/18/64
Most Passes Intercepted By-One Season	.,	1951
Most Passes Intercepted By-One Game	And as Appello AXATS	
6	At Los Angeles (AAC) At Chicago Bears	12/5/48 10/17/54
Fewest Passes Had Intercepted-One Scason	Los Angeles	10/28/51
Fewest Passes Intercepted By—One Season		1970
Most Yards Lost Attempting to Pass-One Se	eason	1962
Most Yards Lost Attempting to Pass-One Ga		V. Velo area
95 (1) tackles) Most Yards Lost Attempting to Pass by Oppo 409 (48 tackles)	Dallas nents—One Season	10/26/52
Most Yards Lost Attempting to Pass by Oppo		100.00.00
75 Fewest Yards Lost Attempting to Pass—One	Detroit Season	11/11/59
87 Highest Average Gain Per Pass Attempt—On	e Season	1970
8.83 Highest Average Gain Per Pass Attempt—On		1961
16.7 (11 of 19 for 322)	Chicago	11/19/61

RECORD SECTION TOTAL PLAYS & YARDAGE

Most Total Yards Gained—One Season 5767 (3663 Rushing—2104 Passing) 4904 (2804 Rushing—2100 Passing) Most Total Yards Gained—One Game	(AAC)	1948 1961
397	Baltimore	12/13/53
Most Total Yards Allowed—One Season 5447 (2076 Rushing—3371 Passing) 4521 (1906 Rushing—2615 Passing)	(AAC)	1963 1948
Most Total Yards Allowed—One Game 584 (183r, 401p)	At Chicago	12/12/65
Fewest Total Yards Gained—One Season 3281 (1454 Rushing—1827 Passing) Fewest Total Yards Gained—One Game	on	1963
61 (71 Rushing—Minus 10 Passing) Fewest Total Yards Allowed—One Seaso	Ar Detroit	10/6/63
Fewest Total Yards Allowed—One Seaso 3023 (873 Rushing—2150 Passing) 3204 (1566 Rushing—1638 Passing) Fewest Total Yards Allowed—One Game	(:1.1C)	1946 1952
65 (40 Rushing—25 Passing)	At Detroit	10/12/52
65 (40 Rushing—25 Passing) Most Total Plays—One Season 652 (422 Rushing 500 Passing 30 Tir	nes Thrown)	1966
952 (422 Rushing, 500 Passing, 30 Tit Most Total Plays—One Game	4. 61:	
87 (31r, 54p, 2tp) Most Total Plays Allowed—One Season	At Chicago	11/13/66
963 (488 Rushing, 450 Passing, 23 Yardage Lost Attempting to I Most Total Plays Allowed—One Game	Pass)	1963
88 (51r, 36p, 1tp) Fewest Total Plays-One Season	At Minnesota	10/30/66
711 (408 Rushing—303 Passing)		1955
Fewest Total Plays—One Game 33 (16 Rushing—17 Passing) Highest Average Gain Per Offensive Play	At Baltimore	11/22/59
6.47 6.19	(AAC)	1948 1961
Highest Average Gain Per Offensive Play 9,93	y—One Game Chicago Bears	11/19/61
	PUNTING	
Most Punts—One Season		1964
Most Punts-One Game	At Chicago Bears	19/17/54
Fewest Punts-One Season	At Emerge bears	
42 Fewest Punts—One Game		1953
0	New Orleans	12/13/53
Most Yards Punting-One Season	100	1964
Most Yards Punting-One Game	A STATE OF THE STATE OF	2 2 3 4 5 X Y
Fewest Yards Punting—One Season 1706	At Chicago Bears	1952
Fewest Yards Punting—One Game	Baltimore New Orleans	12/13/53 11/14/71
Highest Punting Average-One Season	THE WASHING	1959
45.7 Highest Punting Average—One Game	ALTON WORLD	
54.5 54.5	Chicago Cardinals Chicago Bears	9/29/57
Lowest Punting Average—One Season 37.0	7.00	1954
Lowest Punting Average—One Game 23.3	At Green Bay	11/26/50

TEAM REC	ORDS (Cont a)	
Most Punts Blocked-One Season	(AAC)	1947 1950 51-52-53-55
Most Punts Had Blocked—One Season		1955
DIINT	RETURNS	
Most Punts Returned—One Season 51 48	(AAC)	1946 1970
Most Punts Returned-One Game	Ar Aslanta	10/29/72
Fewest Punts Returned-One Season	At Atlanta	
Most Yards Punt Returns—One Season		1963
713 550	(AAC)	1949 1970
Most Yards Punt Returns-One Game	Philadelphia	9/27/59
Fewest Yards Punt Returns-One Season 63 (22 returns)	200000000000000000000000000000000000000	1969
Highest Average Punt Return-One Season	CVACS	
15.5 12.3	(AAC)	1949 1950
Lowest Average Punt Return—One Season 2.8 (63 yds., 22 returns)		1969
кіскоғ	F RETURNS	
Most Kickoffs Returned-One Season		1968
65 Most Kickoffs Returned—One Game	At Detroit	11/14/54
Fewest Kickoffs Returned-One Season	At Detroit	
36 Most Kickoff Return Yards-One Season		1952
1739 Most Kickoff Return Yards-One Game	20 5 1 5 1	1962
256 Fewest Kickoff Return Yards-One Season	At Detroit	11/14/54
777 798	(AAC)	1946 1952
Highest Average Kickoff Return—One Season 28.0 (62 Returns—1739 Yards)	n	1962
Lowest Average Kickoff Return—One Season 19.1 (901 yds., 47 returns)		1969
12.1 (201 guar, 47 lumina)		
	DOWNS	
Most First Downs Rushing—One Season 134		1951
Most First Downs Rushing-One Game 20	At Minnesota	10/15/61
Most First Downs Rushing Allowed—One Se 132	ason	1955
Most First Downs Rushing Allowed-One Ga 18 18	At Chicago Bears At Baltimore	10/14/56 11/22/59
Fewest First Downs Rushing-One Season	317 11011111111111	1964
76 Fewest First Downs Rushing—One Game	At Daltimers	
	At Baltimore At Minnesota	10/13/63 12/14/69
Fewest First Downs Rushing Allowed—One 56 74	Season (AAC)	1946 1954

Fewest First Downs Rushing Allowed-One G	eme	
0	Los Angeles At Detroit Baltimore (ACC) At Los Angeles (AAC) At Detroit At Philadelphia At New Orleans New Orleans	12/6/64 10/12/52 9/14/57 10/14/45 10/16/61 10/16/72 10/21/73
Most First Downs Passing—One Season 172		1965
Most First Downs Passing—One Game 23	Dallas	11/10/63
Most First Downs Passing Allowed-One Seat 168	son	1963
Most First Downs Passing Allowed—One Gan 18	At Baltimore Detroit	11/24/57 10/24/54
Fewest First Downs Passing—One Season 52 76	(AAC)	1946 1959
Fewest First Downs Passing—One Game	At Green Bay (Milwaukee) At Detroit Los Angeles At Los Angeles (AAC) At Cleveland (AAC) At New York (AAC) New York (AAC)	11/24/63 10/6/63 10/7/55 12/5/48 11/14/48 11/17/46
Fewest First Downs Passing Allowed—One Se	eason	1952
Fewest First Downs Passing Allowed—One G	ame Brooklyn-New York(AAC) Los Angeles New Orleans	10/23/49 10/10/71 10/21/73
Most Total First Downs—One Season 292 (97 Rushing, 172 Passing, 23 Penalties Most Total First Downs—One Game)	1965
31 31	Baltimore At Minnesota	12/13/53 10/15/61
Most Total First Downs Allowed—One Season 304 (121 Rushing, 168 Passing, 15 Penaltie Most Total First Downs Allowed—One Game	The second second	1963
30 Fewest Total First Downs-One Season	At Washington	11/12/67
170 201	(AAC)	1950, 1960
Fewest Total First Downs-One Game	At Baltimore	11/22/59
Fewest Total First Downs Allowed—One Seas 140 1).7	(AAC)	1946 1952
Fewest Total First Downs Allowed-One Gam 2	New Orleans	10/21/73
PEN	ALTIES	
Most Penalties Against—One Season		1950
Most Penalties Against—One Game	At Pittsburgh At Baltimore	11/20/54 11/29/53
Most Penalties Against Opponents-One Seaso	At Chicago Bears	10/19/52
Most Penalties Against Opponents—One Game	Construction of the Constr	1966
Fewest Penalties Against—One Season	At Cleveland	11/15/53
56 57	(AAC)	1946 1957-59

TEAM RECORDS (Cont'd)

Fewest Penalties Against—One Game 1 1 1	Green Bay Buffalo (AAC) At Green Bay Atlanta	12/14/63 10/12/46 9/24/61 10/19/69
Fewest Penalties Against Opponents-One S	At Los Angeles eason	11/18/73
Fewest Penalties Against Opponents-One G		1956
0 0 0 0	At Detroit Green Bay At Detroit Cleveland At Baltimore	12/13/64 12/14/63 10/6/63 11/29/59 10/26/69
Most Yards Penalized—One Season		1970
Most Yards Penalized—One Game 148	At Philadelphia	10/19/58
Most Yards Opponents Penalized—One Seaso		1970
Most Yards Opponents Penalized—One Gam 165	At Minnesota	10/30/66
Fewest Yards Penalized-One Season	ere minicaora.	1963
439 440	(AAC)	1946
Fewest Yards Penalized—One Game 5	Green Bay Atlanta At Los Angeles	12/14/63 10/19/69 11/18/73
Fewest Yards Opponents Penalized—One Sec 321		1950
Fewest Yards Opponents Penalized—One Ga 0 0 0 0	me At Detroit Green Bay At Detroit At Cleveland At Baltimore	12/13/64 12/14/63 10/6/63 11/29/50 10/26/69
	ORING	20/29/01
Most Touchdowns Scored-One Season		
69 49	(AAC)	1948 1953
Most Touchdowns Scored—One Game 7 7	At Brooklyn (AAC) Dallas Green Bay At Detroit At Atlanta	11/21/48 10/26/52 12/7/58 10/1/61 10/29/72
Most Touchdowns Allowed—One Season 52		1963
Most Touchdowns Allowed-One Game	At Chicago	12/12/63
Fewest Touchdowns Scored-One Season	200	1960
Fewest Touchdowns Allowed—One Season 23		1971
Most Points Scored—One Season 495 421	(AAC)	1948 1965
Most Points Scored—One Game 63 (9 Touchdowns, 9 Extra Points) 52 (7 Touchdowns, 7 Extra Points, 1 FG) Most Points Allowed—One Season 402	At Brooklyn (AAC) Chicago	9/19/63
Most Points Allowed—One Game 61 (9 Touchdowns, 7 Extra Points) Fewest Points Scored—One Season	At Chicago	1965 12/12/65
198 Fewest Points Allowed—One Season 189 205	(AAC)	1963 1946
203	47 .	1951

« 63 »

FORTY NINER RECORD SECTION

LONGEST PLAYS

LO	NGEST RUI	NS FROM SCRIMMAGE		
1	89 (TD)	Hugh McElhenny	At Dallas	10/5/52
2	86 (TD)	Hugh McElhenny	At Green Bay	11/18/56
3	82 (TD)	Hugh McElhenny	Dallas	10/26/52
4	80 (TD)	J. D. Smith	Green Bay	12/7/58
5	78 (TD)	Joe Perry	Green Bay	12/10/50
6	78 (TD)	Joe Perry	Dallas	10/26/52
7	75 (TD)	Jim Thomas	Chicago	13/6/69
8	73 (TD)	Joe Perry	Detroit	11/2/58
	73 (TD)	J. D. Smith	Detroit	11/1/59
70	71	Hugh McElhenny	Detroit (Div. Playoff)	12/22/57
	71 (TD)	Del Williams	Oakland	(10/27/74)
LO	NGEST FOI	RWARD PASS PLAYS		
1	83 (TD)	John Brodie Dave Parks	At Los Angeles	11/8/64
2	S1 (TD)	Steve Spurrier-Ted Kwalick	New Orleans	10/22/72
5	80 (TD)	John Brodie-Dave Parks	Minnesota	10/25/64
	80 (TD)	John Brodie-Jim Johnson	At Chicago Bears	10/14/62
15	79 (TD)	George Mira-Dave Parks	At Minnesota	11/8/64
	79 (TD)	John Brodie-Gene Washington	At Chicago	11/8/70
7	78 (TD)	Y. A. Tittle and Carroll Hardy	Detroit	19/30/55
8	77	Y. A. Tittle-Hugh McElhenny	At New York	11/9/52
	77 (TD)	Y. A. Tittle-Billy Wilson	At Baltimore	12/2/56
10	75 (TD)	Y. A. Tittle-R. C. Owens	At Green Bay	10/11/59
	75 (TD)	Steve Spurrier-Jim Thomas	Chicago	12/6/69
LO	NGEST KIC	CKOFF RETURNS		
1	105 (TD)	Abe Woodson	At Los Angeles	11/8/59
2	103 (TD)	Abe Woodson	Minnesota	9/15/63
3	99 (TD)	Abe Woodson	At New York	11/17/63
4	98 (TD)	Abe Woodson	At Detroit	10/1/61
	98 (TD)	Vic Washington	At Atlanta	10/29/72
6	97 (TD)	Len Lyles	Baltimore	12/18/60
5	96 (TD)	Joe Arenas	Baltimore	12/16/56
8	95 (TD)	Abe Woodson	At Minnesota	9/29/63
9	94	Doug Cunningham	New Orleans	10/22/67
10	90 (TD)	Joe Arenas	Detroit	11/4/56
LO	NGEST PUI	NT RETURNS		
. 1	94 (TD)	Hugh McElhenne	At Chicago Bears	10/19/52
2	88 (TD)	Manfred Moore	Atlanta	(11/24/74)
3	85 (TD)	Abe Woodson	At Green Bay	10/21/62
4	80 (TD)	Abe Woodson	Detroit	11/5/61
5	76	Bruce Taylor	At Chicago	11/8/70
6	70 (TD)	Kermit Alexander	Green Bay	10/14/64
7	67 (TD)	Joe Arenas	Baltimore	12/16/56
18	65	Abe Woodson	Philadelphia	9/25/59
9	62	Eddie Dove	Philadelphia	9/25/59
10	61	Bruce Taylor	Pittsburgh	12/15/73

FORTY NINER RECORD SECTION

LO	NGESTINT	ERCEPTION RETURNS		
1 2	94 (TD) 90 (TD)	Al Randolph	Chicago	12/11/66
145 78910	70 69 66 (TD) 65 (TD) 65 (TD) 61 57 (TD) 56	Ken Casanega (ran 68, lateralled to Ed Balatti, ran 22) Bruce Taylor Ed Beard Lowell Wagner Kermit Alexander Jim Cason Abe Woodson Johnny Woitt Ed Carr	Chicago (AAC) Green Bay at Chicago New York (AAC) at Pittsburgh At Pittsburgh Los Angeles At Baltimore Buffalo (AAC)	10/30/46 11/1/70 11/10/68 11/27/49 11/24/68 10/14/51 12/1/63 10/26/69 8/29/48
LON		MBLE RETURNS		
1234555890	75 (TD) 73 (TD) 66 (TD) 67 (TD) 57 (TD) 40 (TD) 35 (TD) 33 (TD) 24 (TD) 21 (TD)	Clark Miller Skip Vanderbundt Windlan Hall Tommy Hart Abe Woodson Matt Hazeltine Ed Carr Clark Miller John Kuzman (AAC) Matt Hazeltine	At Detroit At Dallas Philadelphia at St. Louis At Chicago Bears At Detroit at Buffalo (AAC) At Los Angeles At Miami (AAC) Green Bay	11/14/65 11/23/72 12/2/73 10/24/71 10/14/62 10/18/59 9/25/49 8/6/68 10/9/66
LON	GEST PUN	ITS		
4555789	86 82 81 79 76 75 74 72 71	Larry Barnes Frank Albert Tommy Davis Tommy Davis Tommy Davis Larry Barnes Verl Lillywhite Tommy Davis Frank Albert Jon Kilgore Tommy Davis	Chicago Cardinals Buffalo (AAC) Minnesota At St. Louis At Chicago Bears Bultimore Cleveland Chicago Bears New York (AAC) Chicago Clicago Clicago Clicago Clicago	9/26/57 8/29/48 9/30/62 11/25/62 10/14/62 12/8/57 9/30/51 10/30/60 11/27/49 12/6/69 10/25/59
LON	GEST FIE	LD GOALS		
1 2	5.5 5.8	Bruce Gossett Tommy Davis	New Orleans Chicago Bears At Los Angeles	10/21/73 10/4/64 10/17/65
A Park	\$1) \$1) 44	Tommy Dayis Bruce Gossett Tommy Dayis	New Orleans At Green Bay (M) Green Bay	10/22/67 11/5/72 11/14/64
E 14.6	48 48 48 47 46	Tommy Davis Bruce Gossett Bruce Gossett Joe Vetrano Tommy Davis	At Atlanta Minnesota New Orleans Atlanta At Los Angeles (AAC) At Green Bay	12/10/67 10/25/64 10/18/70 12/12/71 12/5/48 9/24/61
Q.	45 45	Tommy Davis Tommy Davis	Chicago Bears Baltimore Minnesota	10/20/63 12/16/61 9/15/63

MISCELLANEOUS

Longest Win Streak—AAFC: 10, 1948 scason (Buffalo, 35-14; Brooklyn, 35-20; New York, 419; Los Angeles, 56-14; Buffalo, 38-28; Chicago, 31-14; Baltimore, 56-14; New York, 21-7; Baltimore, 21-10; Chicago, 44-21).

21-7: Baltimore, 21-10; Chicago, 44-21).

NFL: 5. Two seasons, 1952 and 1957, 1952 (Detroit, 17-3; Dallas, 37-14; Detroit, 28-0; Chicago, 40-16; Dallas, 48-21). 1957 (Los Angeles, 23-20; Chicago, 21-17; Green Bay, 24-14; Chicago, 21-17; Detroit, 35-31).

Longest Loss Streak: 7. 1974 season (Cincinnati, 21-3; St. Louis, 34-9; Detroit, 17-13; Los Angeles, 37-14; Oakland, 35-24; Los Angeles, 15-13; Dallas, 20-14).

Last Time Shutout: At Cleveland, 7-0, 12th game of season (12/174).

Last Time Opponent Shutout: Atlanta, 27-0, in Candlestick, 11th game of season (11/24/74).

Consecutive Times Shutout: None.
Consecutive Times Opponent Shutout: 2. Two seasons, 1961 and 1974, 1961 (Detroit, 49-6). Los Angeles, 35-0) and 1974 (Chicago, 34-0; Atlanta, 27-0).

MISCELLANY

HONORS-1974

18th Annual Len Eshmont Award: Len Rohde, t

All-NFC: Forrest Blue, c (UPI, Sporting News, Pro Football Weekly)

Tom Wittum, p (UPI, Sporting News, Pro Football Weekly)

NFC "Rookie of the Year": Wilbur Jackson, rb (Sporting News)

All-Rookie Team: Tom Owen, qb; Wilbur Jackson, rb; Mike Holmes, s

(Pro Football Weekly)

Pro Bowl: Forrest Blue, c; Jimmy Johnson, cb, Tom Wittum, p

1974 VETS NOT IN 1975 CAMP

Dan Abramowicz, waived Dave Atkins, waived Doug Cunningham, waived Hugo Hollas, waived Charley Hunt, waived John Isenbarger, traded Randy Jackson, traded Ted Kwalick, played out option Dennis Morrison, waived Joe Reed, traded Jim Sniadecki, traded Cecil Turner, waived Vic Washington, traded Dave Wilcox, retired Dick Witcher, traded

ROOKIES WHO MADE 1974 SQUAD (47-man roster):

Keith Fahnhorst, t, Minnesota Mike Holmes, s, Texas Southern Tom Hull, lb, Penn State Wilbur Jackson, rb, Alabama Sammy Johnson, rb, North Carolina Manfred Moore, rb, Southern California Tom Owen, qb, Wichita Bill Sandifer, dt, UCLA Del Williams, rb, Kansas

OFF-SEASON SURGERY

Robert West, wr, knee

Del Williams, rb, wrist

TRADES SINCE LAST PUBLICATION

Traded Mike Dettling, te to St. Louis.

Traded John Isenbarger, wr, and Dick Witcher, te, to Chicago for Cecil Turner, wr.

Traded Randy Jackson to Philadelphia for Eagles' 4th draft choice in 1975 and 9th draft choice in 1976.

Acquired Tom Mitchell, te, from Baltimore for return of Colts' 3rd draft choice (for Elmer Collett) and 1976 4th draft choice (for Mike Simpson).

Acquired Bob Penchion, g, from Buffalo for 1975 7th draft choice.

Traded Joe Reed, qb, to Detroit for Lions' 1976 5th draft choice.

Acquired Norm Snead, qb, from New York Giants for 1975 3rd draft choice and 1976 4th draft choice.

Traded Jim Sniadecki, lb, to St. Louis for 1975 9th draft choice.

Traded Vic Washington, rb, to Houston for Oilers' 1976 1st draft choice and 1977 3rd draft choice.

Acquired Al Chandler, te, from Cincinnati for 1976 5th draft choice.

MISCELLANY

BIRTHDAYS IN SEASON

8/ 1/49—Tim Anderson	10
8/11/47—Larry Schreiber	10
8/16/43—Woody Peoples	10
9/ 1/52—Tom Owen	1
9/ 1/53—Dale Mitchell	13
9/ 7/45—Forrest Blue	1
9/ 8/47—Steve Mike-Mayer	
9/10/50—Mike Bettiga	1
9/10/53—Jeff Hart	1
9/16/45—Bob Hoskins	13

9/18/51—Donnie Layton 9/19/30—Coach Don Heinrich 9/22/52—Sammy Johnson.

Gene Hernandez

10/ 1/45—Frank Nunley

10/ 2/53—Preston Kendrick 10/ 4/45—Cedrick Hardman 10/24/44—Randy Beisler 11/ 7/44—Tommy Hart 11/ 9/41—Bruce Gossett 11/18/50—Mike Holmes, Al Chandler 11/19/51—Wilbur Jackson 11/21/52—Dave Henson 12/ 4/46—Skip Vanderbundt 12/ 8/52—Greg Collins

12/ 9/39-Coach Ed Beard

12/13/49—James Johnson

12/22/50—Manfred Moore

FUTURE 49er OPPONENTS

National Football League schedules designating opponents—but not dates and sites—have been set through 1978. The first of the pre-set schedules was for 1971 with the basic formula calling for each NFL team to have played every other NFL team at least once by the end of the 1978 season.

- 1976—Buffalo, N.Y. Jets, San Diego, Detroit, Green Bay, Minnesota, St. Louis, Washington, Atlanta (2), New Orleans (2), Los Angeles (2).
- 1977—Pittsburgh, Baltimore, Miami, Chicago, Green Bay, Minnesota, Dallas, N.Y. Giants, Atlanta (2), New Orleans (2), Los Angeles (2).
- 1978—Cincinnati, Denver, Oakland, San Diego, Chicago, Detroit, Green Bay, Washington, Atlanta (2), New Orleans (2), Los Angeles (2).



ESHMONT MEMORIAL AWARD—A secret ballot by 49er players the night before the last home game of the season determines the winner of the Len Eshmont Memorial Award—a \$1,000 watch. Eshmont, a Fordham graduate, was a member of the first 49er squad in 1946. He coached at the Naval Academy and the University of Virginia before his untimely death in May, 1957. 49er founder Tony Morabito established the award in 1957. Y. A. Tittle was the first winner. Tockle Len Rohde won if in 1974.



ANTHONY J. (TONY) MORABITO 1910-1957



VICTOR P. MORABITO 1919-1964

THE FORTY NINER STORY - 1946-1973

From a modest beginning in 1946, the San Francisco 49ers have grown into one of the most flourishing franchises in professional sports.

A major league football franchise in the City by the Golden Gate had long been the cherished dream of Anthony J. (Tony) Morabito, a native son and 1931 graduate of the University of Santa Clara. Failing to win recognition from the National League, Tony turned to the All-America Conference, which began operations in 1946 with the late Arch Ward, sports editor of the Chicago Tribune, as the guiding genius.

Although the AAC went under after four years of intense competition with the NFL, it proved Morabito's point that San Francisco was a major league city. Sports fans of the entire Bay Area took the 49ers to their hearts and attendance grew by the proverbial leaps and bounds.

The club's success was predicated on Tony's oft-repeated slogan of "Go first class or not at all," and his early organization was built around such honored names as Lawrence T. (Buck) Shaw, head coach; and Frankie Albert, Norm Standlee, Alyn Beals, Johnny Strzykalski and Len Eshmont—all of whom were already top drawing cards in collegiate and pro football.

The 49ers were the perennial runners-up to the mighty Cleveland Browns throughout the history of the AAC and, masterminded by Shaw on the bench and Albert on the field, became noted nationally for daring, colorful football. The AAC ended its short but exciting life when the Browns defeated the 49ers, 21-7, in the championship game of 1949, San Francisco, Cleveland and Baltimore became members of the NFL.

In recent years the 49ers have crowned the realization of Tony Morabito's dream by winning three division titles and, with the move to Candlestick Park, becoming one of the most successful franchises in the NFL.

In the years of their greatest accomplishments, the 49ers have remained what they have always been, an exciting, colorful football team manned by many of the game's greatest players. Here are the highlights, beginning with the first year in the NFL.

1950—The 49ers fell flat on their faces in their NFL debut, winning only three games. A rival coach described them as "not big enough or tough enough."

49ER STORY (Con't)

1951—In an amazing reversal of form sparked by a great rookie group, the 49ers were in the race to the final day and finished only a half game off the top. Led by Hardy Brown and his famed "shoulder tackle," the club had one of the toughest defensive units in the league. Y. A. Tittle and Billy Wilson began their great careers.

1952—After a blazing start, the 49ers slumped in midseason. It can't be written off as unscreensful for Hugh (The King) McElhenny came off the University of Washington compus to become "Player of the Year" and the most feared runner in football.

1953—The 49ers had their best NFL showing, 9-3, normally good enough for a champion-ship. But Detroit was 10-2. Two of the San Francisco losses came with Tittle benched because of a severe facial injury. The three defeats were by a total of nine points. Joe (Jet) Perry became one of the few players in pro history to gain more than 1,000 yards in a single season. Gordy Soltau was the league's top scorer for the second straight year.

1954—Early momentum was broken by injuries to key players such as Tittle, McElhenny, and Joe Perry. Perry gained more than 1,000 yards again, the first man ever to achieve this distinction.

1955-With McElhenny hobbled by a foot injury, the 49ers had their second worst season in history under Norman P. Strader who succeeded Shaw as head coach.

1956—In Albert's first year at the helm, the 49ers were bogged in last place at midseason with a 1-6 record. They won four and tied one of their last five games for a brilliant stretch drive.

1957—This undoubtedly was the most emotional and dramatic season in 49er history. Every game was a "Cliffhanger" and the "Alley-Oop" pass from Tittle to rookie R. C. Owens became a household byword, Emotions reached a peak when the beloved Tony Morahito collapsed and died of a heart attack at the Chicago Bears game on Oct. 27. Trailing, 17-7, the 49ers fought back for their greatest victory of all time, 21-17. The magnificent Wilson caught a pass from Tittle for the winning touchdown in the fourth quarter. Tied with Detroit at 8-4 when the season ended, the 49ers lost the playoff game, 31-27, although they held a 27-7 lead in the third quarter.

1958—An up-and-down season which finished on a high note when Green Bay and Baltimore were defeated in the last two games. The 6-6 record, however, was blackened by the 33-3 and 56-7 lacings at the hands of Los Augeles and Albert resigned at the end of the year.

1959—With Hickey in charge, the 49ers were in contention all the way and John Brodic came into his own at quarterback when he led the team to a 21-20 upset of Cleveland, J. D. Smith, converted from a defensive back, became the second 49er to accumulate more than 1,000 yards rushing.

1960—Hickey saved a seemingly hopeless season when he installed his Shotgun attack and the club captured four of the last five games to finish in a tie for second place. Third-string quarterback Bobby Waters threw the passes that upset Baltimore, 30-22, in the final two minutes.

1961—The success of Hickey's Shotgun amazed the football world, especially the 49-0 victory over Detroit. Quarterback Bill Kilmer, a passing-running rookie from UCLA, was made to order for the new offense. When the Shotgun was stopped, Brodie took over again in the T and had the finest season in 49er q.b. annals. Indicating the evenness of NFL competition, the 49ers were playing for a second-place tie, plus a trip to the Runner-up Bowl at Miami, or a fifth-place position on the last day of the season. The Colts again won by three points, but 1961 must remain as one of the most exciting and interesting years in 49er history.

1962—For the first time since 1956, the 49ers finished the frustrating season with more defeats than victories. In so doing, the honored adage of "it's easier to win at home than on the road," proved false—the 49ers won only one of seven at home, but captured five of seven road contests.

1963—Injuries in multitude to key personnel started the 49ers off to a disappointing 2-12 league season. One of the victories, however, was a smashing 20-14 upset of ultimate World Champion Chicago, the only league defeat suffered by the Bears all season.

1964—Club chief executive Victor P. Morabito died of a heart attack in May. Injury to key personnel prevented the 49ers from gaining enough offensive momentum to forge a winning senson, although they proved to be one of the toughest defensive clubs in the league. Outstanding rookie performances by end Dave Parks, quarterback George Mira and linebacker Dave Wilcox also took some of the sting from the 4-10 overall record.

1965—Outstanding offensive performances enabled the 49ers to jump from the bottom to fourth place in the Western Division as the team led the NFL in both scoring and total

49ER STORY (Con't)

offense. John Brodie was the most productive passer in the NFL, Dave Parks led the league in receiving and rookie Ken Willard and veteran John David Crow, acquired in an off-season trade, led a strong ground game. The over-all record was 7-6-1 and the season-opening 52-24 beating of the Chicago Bears marked the largest number of points ever scored by the 49ers in NFL play.

1966—After a somewhat slow start, the 49ers got in gear just before midway in the season and became one of only two teams to beat the eventual World Champion Green Bay Packers. After that, they rolled to a respectable 6-6-2 record and were in the battle for second place in the Western Division until the final league game. Guard John Thomas and end Dave Parks were All Pro, and they joined guard Howard Mudd, center Bruce Bosley, fullback Ken Willard and linebacker Dave Wilcox in the Pro Bowl.

1967—An auspicious start (they were 5-1) disintegrated into disappointment for the 49ers as injuries took a heavy toll and a six-game losing streak took them out of the running. Quarterback George Mira came off the bench to lead the squad to two season-ending victories and salvage a 7-7 record. There were bright spots, however, as, with John Brodie in fine form, the 49ers were the only team to beat the power-laden Rams in a league game, guard Howard Mudd and linebacker Dave Wilcox were named to All-Pro teams, and Mudd and center Bruce Bosley played in the Pro Bowl for the second straight time.

1968—Under new coach Dick Nolan the 49ers posted a 7.6.1 record as the season turned on key wins over New York, 26.10, and Green Bay, 27.20. Brilliant performances by QB John Brudie, receiver Clif McNeil and running back Ken Willard led a prolific offense, while tackle Charlie Krucger, linebacker Dave Wilcox and defensive back Kermit Alexander, sparked a revitalized defense. McNeil and guard Howard Mudd were chosen All-NFL, and joined by Wilcox, Willard and Alexander in the Pro Bowl.

1969—Beset by injuries that nearly decimated the defensive unit, the 49ers struggled through the early part of the season, went five games before beating Baltimore, the first time they had done that in 13 previous games. It got a little better after that (final record was 4-8-2) and five players—Jim Johnson, Dave Wilcox, Elmer Collett, Ken Willard and rookie Gene Washington—were selected for the Pro Bowl. Johnson was also All-Pro and winner of the Eshmont Award.

1970—This was the greatest year since the club became a member of the NFL in 1950. The 10-3-1 record was the best as an NFL club, the Western Division (NFC) championship was the first in the NFL. In a season of superlatives, John Brodie was the NFL's "Player of the Year," Bruce Taylor was NFC "Rookie of the Year," Coach Dick Nolan was a near-unanimous choice as NFC "Coach of the Year." Brodie, receiver Gene Washington, linebacker Dave Wilcox and cornerback Jimmy Johnson were All-Pro and joined by tackle Len Rohde in being selected for the Pro Bowl.

1971—The 49ers forged a 9-5-0 record and won their second consecutive NFC Western Division title, cinching the crown on the final day by beating Detroit, 31-27, the identical score by which the Lions had knocked the 49ers out of championship play in the bitterly-remembered 1957 game. The season was also the club's first in its plush new home, Candlestick Park. Center Forrest Blue, Inchacker Dave Wilcox and cornerback Jimmy Johnson were All-Pro and joined in the Pro Howl by Ted Kwalick, Gene Washington, Vic Washington, Cedrick Hardman and Bruce Taylor.

1972—Early-season inconsistency compounded by an injury to John Brodie in the fifth game of the season cast a pall on 49er prospects for a third-straight NFC West title, but Steve Spurrier stepped in for Brodie and turned things around with a brilliant, poised performance. In the final quarter of the final game the recovered Brodie relieved Steve, threw two TD passes for 20-17 win over Minnesota that clinched NFC West title No. 3, but Spurrier's nine-game contribution was the key. Center Forrest Blue, defensive back Jimmy Johnson, tight end Ted Kwalick, wide receiver Gene Washington and linebacker Dave Wilcox were All-Pro selections.

1973.—In what was both a disappointing and significant year, the 49ers were 5-9 after tackling the NFL's toughest schedule and falling victim to a rash of key injuries and an unsettled quarterback situation. It also marked the end of the brilliant careers of quarterback John Brodie and defensive tackle Charlie Krueger, both of whom retired at year's end. Center Forrest Blue and Daye Wilcox were All-Pro and joined in the Pro Bowl by Ted Kwalick, Woody Peoples and Tom Wittum.

1974—The 49ers used five different quarterbacks after an injury to starter Steve Spurrier a week before the scason opened sidelined him for most of the year. After winning the first two games, the club lost a team record seven straight and then closed with a rush, winning four of the last five games to finish the season at 6-8. Running back Wilbur Jackson was named SPORTING NEWS "Rookie of the Year" and was named to the NFL All-Rookie team along with quarterback Tom Owen and defensive back Mike Holmes. Center Forrest Blue and punter Tom Wittum were All-NFC and selected for the Pro Bowl along with Jimmy Johnson. A knee injury forced perennial All-Pro linebacker Dave Wilcox to retire after a brilliant 11-year career with the 49ers.

ALL-TIME 49ER ROSTER - 1946-74

	(* D	enotes deceased)	
I'layer	Pos.	enotes deceased) School Xavier Stanford Oklahoma State. UCLA Omaha Auburn Texas-El Paso Austin Georgia North Texas State. Oklahoma Oklahoma Oklahoma Oklahoma Oklahoma Oklahoma Oklahoma	Years Played
ABRAMOWICZ, Danny	WR	Xavier	1973-74
ALBERT, Frank	QB	Stanford	1946-52
'ALDRIDGE, Ben	НВ	Oklahoma State	1952
ALEXANDER, Kermit	HB	UCLA	1963-69
ARENAS, Joe	НВ	Omaha	1951-57
ATKINS, Bill	HB	Auburn	1958-59
ATKINS, Dave	RB	Texas-El Paso	1973
BABB, Gene	FB	Austin	1957-58
BABCOCK, Harry	E.	Georgia	1953-55
BAHNSEN, Ken	FB	North Texas State	1953
BAKER, Daye.	Н.В.	Oklahoma	1959-61
BALATTI, Ed	E	Oakland High (Calif.)	1946-47
BALDWIN, John	C	Centenary	1947
BANASZEK, Cas		Northwestern	1968-74
BANDUCCI, Bruno		Stanford	1946-54
BARNES, Larry	P B	Colorado	1957
BARKEII, Jean		Tuisa	19/3-/4
BASSI, Dick	U	Santa Clara	1940-47
DEALS, Alyn	T. D	Tana santa Ciara	1946-51
DEACT DV Towns	WD	A places	1072 1034
DETELED Bands	W K	Indiana	1060 74
PETSER Caner	TR	North Texas State. Oklahoma Oakland High (Calif.) Centenary Northwestern Stanford Colorado Tulsa Santa Clara Santa Clara Santa Clara Tennessee Auburn Indiana Arkansas AM&N Maryland State Tulane Brigham Young. Cal State-Humboldt Arizona State Auburn Tulsa Mississippi West Virginia Stanford Georgia Utals State	1074
RELK Bill	DE	Maryland State	1968.74
RENTZ Roman	7	Tulane	1048
REPRV Pay	TTR	Prigham Voung	1051-56
BETTICA Miles	WR	Cal State-Humboldt	1073
BEVERLY Ed	WR	Arizona State	1073
BLUE Forrest	C	Auburn	1968-74
BOONE LR	IIB	Tulsa	1952
BEATTY Ed	C	Mississippi	1955-56
BOSLEY, Bruce	G	West Virginia	1956-68
BRAGGONIER, Dennis	DB	Stanford	1974
BRITT. Charlie	HB	Georgia	1964
BROCK, Clyde	T	Utah State	1963
BRODIE, John	OB	Stanford	1957-73
BROWN, Hardy	LB	Tulsa	1951-56
BROWN, Pete		Georgia Tech	1953-54
BRUCE, Gail	E	Washington	1948-51
BRUMFIELD, Jackson	E	Mississippi Southern	1954
BRUNEY, Fred	HB	Ohio State	1953, 1956
BRYANT, Bob	T	Texas Tech	1946-49
BURKE, Don	LB	Southern California	1950-54
BURKE, Vern	E	Oregon State	1965
CAMPBELL, Carter	LB	Weber State	1970
CAMPBELL, Marion	Tom	Georgia	1954-55
CAMPORA, Don	T	University of Pacific	1950, 1952
CARRENTED I	The state of the s	Mishing (Pla.)	1951-55
CARP PAGE	TTD	Olean High (Pa)	1047 40
CADD Days	T B	Hauston	1947-49
CASANECA Von	UD	Mississippi West Virginia Stanford Georgia Utah State Stanford Tulsa Georgia Tech Washington Mississippi Southern Ohio State Texas Tech Southern California Oregon State Weber State Georgia University of Pacific Miami (Fla.) Michigan Olney High (Pa.) Houston Santa Clara Bowling Green Louisiana State Stanford Northwestern Stanford Northwestern Stanford Southern California San Jose State San Jose State San Jose State Stan Mary's University of Pacific Santa Clara State Stan Mary's San Jose State San Jose State San Jose State Stan Mary's University of Pacific Santa Clara-Tulsa Southern Clara-Tulsa	1046 1040
CACEV Parmia	T Down	Rowling Cross	1061.66
CASON Tim	HP	Louisiana State	1049 52 1054
CASSARA Frant	FB	St Marv's	1054
CATHCART Royal	HB	Santa Barbara State	1950
CATHCART Sam	HR	Santa Barbara State	1949.50 1052
CAVELLI Tony	C	Stanford	1040
CERNE Ice	C	Northwestern	1965-67
CHAPPLE Jack	I.B.	Stanford	1965
CLARK, Don	G	Southern California	1948.49
CLARK, Monte	T	Southern California	1959-61
COLCHICO, Dan	E	San Jose State	1960-64
COLLETT, Elmer	G	San Francisco State	1967-72
COLLIER, Floyd	T	San Jose State	1948
COLLINS, Ray	T	Louisiana State	1950-52
CONLEE, Gerry		St. Mary's	1946-47
CONNER, Clyde	E	University of Pacific	1956-63
CONNOLLY, Ted	G	Santa Clara-Tulsa	1954, 1956-62

ALL-I	MATE ICA	Jaier (Confinued)	
Player	Pos.	School	Years Played
COOPER, Bill	FU	Muskingum	1961-64
COX. lames	G	Stamord	1948
CROSS, Bob	7'	Nilgore, I.C.	1956-57
CROW, John David	HB	Texas A&M	1965-68
CROWE, Paul	HB	St. Mary's	1948
CROWELL, Otis	T	Hardin-Simmons	1947
CUNNINGHAM, Doug	RB	Mississippi	1967-73
DAHMS, Tom	T	San Diego State	1957
DANIELS, Clem	RB	Prairie View	1968
DAUGHERTY, Bob	HB	Tulsa	1966-67
DAVIS, Tommy	K	Louisiana State	1959-69
DEAN, Floyd	LB	Florida	1963-64
DONNELLY, George	DB	Illinois	1965-67
DONOHUE, Leon	T	San Jose State	1962-64
DOVE, Eddie	HB	Colorado State	1959-62
DOWDLE, Mike	LB	Texas	1963-65
DOWNS, Bob	G	Southern California	1951
DOW, Harley	G	San Jose State	1950
DUGAN, Fred	E	Dayton	1958-59
DUNCAN, Maury	OB	San Francisco State	1954-55
DURDAN, Don	HB	Oregon State	1946-47
EDWARDS, Earl	DT	Wichita	1969-72
ELLIOTT, Charles	T	Oregon	1948
ELSTON, Art	C	South Carolina	1946-48
ENRISS, AL	E	San Francisco State	1952
*ESHMONT, Len	НВ	Fordham	1946-49
EVANS, Ray	G	Texas Western	1949-50
EVANSEN, Paul	G	Oregon State	1948
FAHNHORST, Keith	T	Minnesota	1974
FEHER, Nick	G	Georgia	1951-54
FISK, Bill	E	Southern Californa	1946-47
FORREST, Ed	C	Santa Clara	1946-47
FRANCESCHI, Pete	HB	San Francisco	1946
FREITAS, Jesse	OB	Santa Clara	1946-47
FULLER. John	DB	Lamar Tech	1968-72
GAITERS, Bob	HB	New Mexico State	1962-63
GALIFFA, Arnie	QB	West Point	1954
GARLIN, Don	HB	Southern California	1949-50
GAVRIC, Momcilo	K	Belgrade	1969
GEHRKE, Fred	HB	Utah	1950
GOAD, Paul	FB	Abilene Christian	1956
GONSOULIN, Austin	DB	Baylor	1967
GONZAGA, John	T	Mt. Diablo High (Calif.)	1956-59
GOSSETT, Bruce	K	Richmond	1970-74
GREENLEE, Fritz	LB	Arizona	1969
GREGORY, Garlin		Louisiana Tech	1946-47
GRGICH, Visco	G	Santa Clara	1946-52
HALL, Forrest	НВ	San Francisco	1948
HALL, Parker	НВ	Mississippi	1946
HALL, Windlan	S	Arizona State	1972-74
HANLEY, Dick	C	Fresno State	1947
HANTLA, Bob	G	Kansas	1954-55
HARDMAN, Cedrick	DE	North Texas	1970-74
HARDY, Carroll	НВ	Colorado	1955
HARDY, Edgar	G	Jackson State	1973
HARDY, Kevin	DT	Notre Dame	1968
HARKEY, Lem	НВ	Emporia State	1955
HARPER, Willie	LB	Nebraska	1973-74
HARRIS, Tony	W R	Loledo	1971
HARRISON, Bob	LB	Oklahoma	1959-61, 1965-67
HART, Tom	DE	Morris Brown	1968-74
HAYS, Harold	LB	Mississippi Southern	1968-69
HAZELTINE, Matt	LB	California	1955-68
HENKE, Ed	E	Southern California	1951-52, 1955-60
HERCHMAN, Bill	T	I exas Tech	1956-59
HEITEMA, Dave	T	New Mexico	1066 71 1077 74
HINDMAN, Stan	DE	Mississippi	1966-71, 1973-74
HOBBS, Homer		Georgia	1052 55
COOPER, Bill COX, James CROSS, Bob CROW, John David CROWELL, Otis CUNNINGHAM, Doug DAHMS, Tom DANIELS, Clem DAUGHERTY, Bob DAVIS, Tommy DEAN, Floyd DONNELLY, George DONOHUE, Leon DOVE, Eddie DOWDLE, Mike DOWNS, Bob DOWNELE, Mike DOWNS, Bob DOWNELE, Mike DOWNS, Bob DOWN, Fred DUNCAN, Maury DUGAN, Fred DUNCAN, Maury DURDAN, Don EDWARDS, Earl ELLIOTT, Charles ELSTON, Art EENRISS, Al. *ESHMONT, Len EVANSEN, Paul FAHNHORST, Keith FEHER, Nick FISK, Bill FORREST, Ed FRANCESCHI, Pete FREITAS, Jesse FULLER, John GALTERS, Bob GALIFFA, Arnie. GAVRIC, Momeilo GEHRKE, Fred GOND, Paul GONZAGA, John GOSETT, Bruce GREENLEE, Fritz GREGORY, Garlin GONZAGA, John GOSSETT, Bruce GREENLEE, Fritz GREGORY, Garlin GONZAGA, John GOSSETT, Bruce GREENLEE, Fritz GREGORY, Garlin GRICH, Visco HALL, Parker HALL, Windlan HANLEY, Dick HARDY, Carroll HARDY, Carroll HARDY, Carroll HARDY, Carroll HARDY, Carroll HARDY, Kevin HARNER, Tony HARRISON, Bob HARRIS, Tony HARRISON, Bob HARDAN, Caprel HOBBS, Homer HOBBS, Homer HOBBS, Homer HOBBS, Homer	G	Georgia Oregon State Tulsa Rice	1056 57
HULLADAY, Bob	HK	Diag	1024
HULLAS, Hugo	DB	Kice	19/4

-	ALL-IIME N	(Continued)	
Player	Pos.	School Texas Southern Louisville Oregon Wichita Texas A&M Michigan Penn State Florida State Indiana Western Illinois Wichita Alabama Southern California Tyler J.C Louisville UCLA St. Mary s-Arizona State Tennessee State North Carolina University of Pacific Georgia San Francisco Auburn UCLA St. Mary s-Arizona North Carolina University of Pacific Georgia San Francisco Auburn UCLA Northwestern Colorado Washington Pittsburgh Minnesota Texas A&M Fordham Penn State Wichita Louisiana State Missouri Kansas Chattanooga Michigan State Southern California Notre Dame Bowling Green Fullerton J.C West Virginia	Years Played
HOLMES, Mike	DB	Texas Southern	1974
HOLZER, Tom	DE	Louisville	1967
HORNE, Dick	E	Oregon	1947
HOSKINS, Bob		Wichita	1970-74
HOWELL, Clarence	E	Texas A&M	1948
HUFF, Marty	LB	Michigan	1972
HULL, Tom	LB	Penn State	1974
HUNT, Charlie	LB	Florida State	1973
ISENBARGER, John	TID.	Waster Tiliania	1066 62
TACKSON, Jim	D D	Wishin	1072
TACKSON William	D.B.	Alahama	1074
TESSUP 100	F	Southern California	1051-52 1054-51
IOHNSON Bill	C	Tyler I.C	1948-56
JOHNSON, Charlie	DT	Louisville	1966-67
JOHNSON, Jim	H1:	UCLA	1961-74
JOHNSON, John Henr	уНВ	St. Mary s-Arizona State	1954-56
JOHNSON, Leo	WR	Tennessee State	1969-70
JOHNSON, Rudy	НВ	Nebraska	1964-65
JOHNSON, Sammy	RB	North Carolina	1974
KAMMERER, Carl	LB	University of Pacific	1961-62
KELLEY, Gorden	LB	Georgia	1960-61
KENNY, Charles	manning Gra	San Francisco	
KILGORE, Jon	OP.	LICI A	1061 66
KIMPROUGH Floor	TI D	Northwestern	1062 66
ENAGELC Care	E E	Colorado	1067
KOPAY Dave	HR	Washington	1954.67
KRAEMER, Eldred	G	Pittsburgh	1955
KRAMER, Kent	TE	Minnesota	1966
KRUEGER, Charles	E	Texas A&M	1959-73
KRUEGER, Rolf	DE	Texas A&M	1972-74
KUZMAN, John,	T.,	Fordham	1946
KWALICK, Ted	TE	Penn State	1969-74
LAKES, Roland	Time Time	Wichita	1961-70
LAND, Fred	T	Louisiana State	1948
Larose, Dan	DE,	Missouri	1965
LAUGHLIN, Bud.	FB	Kansas	1955
LEDYARD, Hal	QB	Chattanooga	1953
LEE, Dwight	KB	Michigan State	1968
LEWIS, Gary	TID	Arizona State	1049-51
LIND Mike	En	Notre Dame	1063.64
LISBON Don	HR	Rowling Green	1063-64
LIVINGSTON Howie	HR	Fullerton I C	1950
LOPASKY Bill	G	West Virginia	1961
LOYD, Alex	E	Oklahoma State	1950
LUNA, Bob	HB	Alabama	1955
LYLES, Lenny	HB	Louisville	1959-60
MACKEY, Dee	TE	Notre Dame Bowling Green Fullerton J.C. West Virginia Oklahoma State Alabama Louisville East Texas Chico State Wissori	1960
MADEROS, George		Chico State	1955-56
MAGAC, Mike		Missouri	1960-64
MALONEY, Norm	E.,	Purdue	1948-49
MANILY, Joe		Mississippi State	1953
MASINI, Leonard,		Tresno State	1947-48
MATHEWS Nad	UP.	TICT A Western	1046 47
MATTHEWS Class	F	Georgia Teals	1950. 1953-55
MATUSZAK Mary	TR	Tules	1057-58
McCANN Iim	P	Arizona State	1971-72
McCORMICK, Dave	T	Past Lexas Chico State. Missouri Purdue Mississippi State. Fresno State. Texno State. UCLA Georgia Tech. Tulsa Arizona State LSU University of Pacific. Southern California. Washington Colorado State Tulsa Arkansas Purdue Grambling Arizona Villanova	1966
McCORMICK, Tom	HB.	University of Pacific	1956
McCORMICK, Walt		Southern California	1948
McELHENNY, Hugh.	НВ	Washington	1952-60
McFARLAND, Kay	НВ	Colorado State	1962-68
McGILL, Ralph		Tulsa	1972-74
McHAN, Lamar	OB	Arkansas	1963
MCKOY, Billy	LB	Purdue	1974
MET LEVAS Tal-	E	Grambling	1968-69
MELLEKAS, John		Willengus	1962
M CLUDOS, John	Attended History Price Land	v manoya	············ 1940

ALL-	INVE	KUSIEK (Continued)	
Player	Pos.	School	Years Played
MEDTENS Torry	HR	Denka	1010 65
MERIENS, Jerry	TI D	Page State	1930-03
MESSER, Dale	ED	Charles State	1901-05
MEYERS, BOO	B.	Stanford	1952
MICHALIK, Art			1953-54
MIKE, Bob	··········· 1	UCLA	1948-49
MILLER, Clark	E	Utah State	1962-68
MILLER, Hal	T	Georgia Tech	1953
MIRA, George	QB		1964-68
MITCHELL, Tom	TE	Bucknell	1974
MIXON, Bill	H.13.	Georgia	1953-54
MOEGLE, Dick	НВ	Rice	1955-59
MOMSEN, Bob	G	Ohio State	1952
MONACHINO, Jim	НВ		1951
MOORE, Eugene	RB	Occidental	1969
MOORE, Manfred	RB	Southern California	1974
MORGAN, Joe			1949
MORRALL, Earl	OB	Michigan State	1956
MORRIS, Dennit	LB	Oklahoma	1958
MORRIS, George	C		1956
MORRISON, Dennis	OB		1974
MORTON, John	L.13	Texas Christian	1953
MORZE, Frank	C	Boston College	1957-61
MUDD, Howard	G	Hillsdale	1964-69
MYERS, Chip	E	N. W. Oklahoma	1967
NIX lack	E	Southern California	1950
NOMELLINI Leo	T	Minnesota	1950-63
NORRERG Hank	E	Stanford	1946-47
NORTON lim	T	Washington	1965-66
NORTON Ray	HB	San Jose State	1960.61
NUNLEY Frank	LB	Michigan	1967-74
O'DONAHUE Pat	F	Wisconsin	1052
OLERICH Dave	F	USF	1067-69 1077 74
OLCEFN Lance	T	Purdua	1069 60
OSBORNE Clancy	TB	Arizona State	1050.60
OWEN Tom	OB	Wichita	1074
OWENC DE	LID	College of Libility	1057 61
DACE Tim	TID	Michigan Michigan	1937-01
DAT AMET TA T	HB	Distributed	1930
PARKED D		Vision Vision	1955-58
PARKER, Don		Takes West	1907
PARKS, Dave	TTD	Canthan Catter 1	1964-67
PARSONS, Earle		Southern California	1946-47
PATERA, Denms			1908
PAVLICH, Chuck			1946
PENCHION, Bob		Alcorn	.1974
PEOPLES, Woody		Grambing	1968-74
PERRY, Ine	P.B	Compton J.C	1948-60, 1963
PHILLIPS, Mel	DB	Morta Carolina A&1	1900-74
PINE, Ed	LB	Utan	1962-64
POWELL CI	E	Can Diana Trata	1904-65
POWELL, Charles	TT N		1952-53, 1955-57
DUDDY II	11 13	One southern Cantornia	1950-53
PUDDY, Harold		Toler I C	1948
DATATES A THUCK	Trees.	Al-L-	1949
RAINES, Mike		Alabama	.1974
KANDLE, Sonny		virginia	.1967
RANDOLPH, Alvin	DB	10Wa	1966-70, 1974
REED, Joe	QB	Mississippi State	1972-74
REMINGTON, Bill		Washington State	1946
RENERO, Dick	FB	washington State	1946
RIDLON, Jim	H 13	Syracuse	1957-62
KILEY, Preston	WR	Memphis State	.1970-72
ROBERTS, C. R.	FR	Southern California	1959-62
ROBNETT, Ed	НВ	Texas Tech	1947
ROCK, Walter	T	Maryland	1963-67
ROHDE, Len	T		.1960-74
ROSKIE, Ken	FB	South Carolina	.1946
KUBKE, Karl		Southern California1957-60,	1962-63, 1965
RUCKA, Leo	C	Kice	.1956
SABUCO, Tino	C	San Francisco	.1949
SAGELY, Floyd	E	Arkansas	1954-56
SALATA, Paul		School Drake Fresno State Stanford St. Ambrose. UCLA Utah State Georgia Tech. Miami Bucknell Georgia Rice Ohio Stat. California Occidental Southern California Mississippi Southern Michigan State Oklahoma Georgia Tech Kansas State Texas Christian Boston College Hillsdale N.W. Oklahoma Southern California Minesota Stanford Washington San Jose State Michigan Wisconsin USF Purdue Arizona State Wichita College of Idaho Michigan Pittsburgh Virginia Texas Tech Southern California Brigham Young Muskegon High (Mich.) Alcorn Grambling Compton I.C. North Carolina A&T Utah Clemson San Diego High (Calif.) Southern California Oregon Tyler, J.C. Alabama Virginia Iowa Mississippi State Washington State Syracuse Memphis State Syracuse Memphis State Southern California Oregon Tyler, J.C. Alabama Virginia Iowa Mississippi State Washington State Syracuse Memphis State Syracuse Memphis State Southern California Texas Tech Southern California Texas Tech Southern California Oregon Tyler, J.C. Alabama Virginia Iowa Mississippi State Washington State Syracuse Memphis State Syracuse Memphis State Southern California Texas Tech Maryland Utah State Southern California Texas Tech Maryland Utah State Southern California	.1949-50

	ALL-TIME	ROSTER (Continued)	
Player	Pos.	School	Years Played
SANDIFER BILL	DT	UCLA	1074
SANDIFER Dan	HR	Louisiana State	1950
SARDISCO Tony	G	Tulane	1956
SAUNDERS, John	DB	Toledo	1974
SATTERFIELD, AD	T	V anderbili	1947
SCHIECHL, John	C	Santa Clara	1947
SCHABARUM, Pete		California	1951, 1953-54
SCHMIDT, Henry	T	Southern California-Trinity	1959-60
SCHREIBER, Larry	RB.	Tennessee Tech	1971-74
SCOTTI, Ben	НВ.	Maryland	1964
SHARKEY, Ed		Nevada	1953-56
SHAW, Charles		Oklahoma State	1950
SHERIFF, Stan	LB.	California Poly	1956-57
SHOENER, Hal	E	lowa	1948-50
SIEMINSKI, Charlie.	T.	Penn State	1963-65
SILAS, Sam	DE.	Southern Illinois	1969-70
SIMPSON, Mike	DB.	Houston	1970-72
STINO, Emil	H	Abiles Chaire	1950
CMITTH Charles	TJ D	Comptent I C	1950
SMITH Cappa	fi fi.	California	1047
SMITH I D	HR	North Carolina A&T	1056.61
SMITH Larry	G	Wisconsin	1052.57
SMITH Noland	RR	Tennessee State	1060
SMITH Steve	E	Michigan	1966-67
SNEAD Norman	OB	Wake Forest	1974
SNIADECKI, Jim		Indiana	1969-73
SOLTAU, Gordy	E.	Minnesota	1950-58
'SPARKS, Dave	G.	South Carolina	1951
SPENCE, Julian	НВ.	Sam Houston	1957
SPURRIER, Steve	QB.	Florida	1967-74
STANDLEE, Norm	FB.	Stanford	1946-52
ST. CLAIR, Bob	T.	San Francisco-Tulsa	1953-64
STICKLES, Monty	E.	Notre Dame	1960-67
STITS, Bill	НВ.	UCLA	1957-58
STOLHANDSKE, To	mL.B.	Texas	1955
STRICKLAND, Bish	op P.B.	South Carolina	1951
STRONG, JIM	tip	Warnatia	1970
CITE I WANT DON	LI D	Hale Coars	1946-52
SUSOFFF Nick	E	Washington State	1046 40
SUTRO John	T	San Jose State	1062
SWINFORD Wayne	DR	Georgia	1965-67
TANNER Hamp	T	Georgia	1051
TAYLOR, Bruce	CB	Boston U	1920-74
TAYLOR, Roosevelt		Grambling	1969-71
TERESA, Tony	НВ.	San Jose State	1958
THOMAS, Aaron	E	Oregon State	1961
THOMAS, Jimmy	RB.	Texas-Arlington	1969-73
THOMAS, John	T	University of Pacific	1958-67
THORNTON, Rupe		School UCLA Louisiana State Tulane Toledo Vanderivit Santa Clara California Southern California-Trinity Tennessee Tech Maryland Nevada Oklahoma State California Poly Jowa Penn State Southern Illinois Houston Notre Dame Abilene Christian Compton J.C California North Carolina A&T Wisconsin Tennessee State Michigan Wake Forest Indiana Minnesota South Carolina Sam Houston Florida Stanford San Francisco-Tulsa Notre Dame UCLA Texas South Carolina Marquette Holy Cross Washington State San Jose State Georgia Georgia Georgia Boston U Grambling San Jose State Oregon State Texas Aflington University of Pacific Santa Clara Texas A&M San Jose State Louisiana State Notre Dame Uriversity of Pacific Santa Clara Texas A&M San Jose State Louisiana State Notre Dame Uriversity of Pacific Santa Clara Texas A&M San Jose State Louisiana State Notre Dame Alabama Oklahoma Tennessee A&I Southern California Oregon State Southern California Oregon State Southern California Oregon State Southern California	1946-47
TIOW ELL, Billy		Texas A&M	1954
TITCHENAL, BOb.,	O.P.	San Jose State	1946
TONEER P.A.		Notes Daniel	1951-60
TRIMBLE Warns	DR.	Alabama	1952, 1954-59
THERE LATER	T.12	Oldshows	1967
TUCKER BILL	PR	Tennaceae A 8-T	1067.70
VAN DOREN Bob	E	Southern California	1053
VANDERBUNDT, SI	cipI.B	Alabama Oklahoma Oklahoma Oklahoma Tennessee A&I Southern California. Oregon State Texas Christian Mississipni Southern Miami (Florida) Southern California Compton J.C. Southern Methodist. Stanford Wyoming Presbyterian Oklahoma San Diego State	1969-74
VAUGHT, Ted	E	Texas Christian	1953
VETRANO, Joe	НВ	Mississippi Southern	1946-49
VOLLENWEIDER.	imFB	Miami (Florida)	1962-63
WAGNER, Lowell	НВ	Southern California	1949-53, 1955
WALLACE, Bev	QB	Compton J.C	1947-49
WALKER, Val Joe	НВ	Southern Methodist	1957
WASHINGTON, Gene	WR	Stanford	1969-74
WASHINGTON, Vic	RB	Wyoming	1971-73
WATERS, Bob	QB	Old-tyterian	1960-64
WEST Pohert	Wb	San Diago State	1971-74
WEST, Robert	W.K	San Diego State	1974

AL	P-I HAIP W	Jule (Commucu)	
Player	Pos.	School	Years Played
WHITE, Bob.	HB	School Stanford	.1951-52
WILCOX, Dave	L.B.	Oregon	1964-74
WILLARD, Ken	FB	North Carolina	1965-73
WILLIAMS, Del	RR	Kansas	1974
WILLIAMS, Howie	HB	Howard	1963
WILLIAMS, Joel	C	Texas	1948
WILLIAMS, John	HB		1954
WILLIAMS, Roy	T	University of Pacific	1958-64
WILSON, Billy	E	San Jose State	1951-60
WILSON, Jerry	LB	Auburn	1960
WILSON, Jim	G	Georgia	1965-66
WINDSOR, Bob	E	Georgia	1967-71
WINSTON, Lloyd	FB	USC	1962-63
WISMANN, Pete	LB	USC St. Louis UCLA	1949-52, 1954
WITCHER, Dick	E	UCLA	.1966-73
WITTENBORN, John		Southeast Missouri	1958-60
WITTUM, Tom	P	Northern Illinois	1973-74
WOITT, John	DB	Mississippi State	1968-69
WONDOLOWSKI, Bill .	WR	Eastern Montana	1969
WOODSON Aba	11 15	Illinois	1958-54
WOUDENBERG, John	T	Denver	1946-49
YONAMINE, Wally	HB	Farrington High (Honolulu)	1947
YOUNGELMAN Sid	The Paris	Alabama	. 1955
YOWARSKY, Walt		Kentucky	1958
ZAMLYNSKY, Zigmond		Villanova	. 1946
*Deceased			

College-University USC 22	College-University		
USC		College-University	College-University
	Penn State	Boston College 1	Richmond 1
Stanford	Purdue 3	Boston University 1	St. Ambrose 1
Georgia10	Rice Institute 3	Bucknell 1	St. Louis 1
San Jose State 9	San Francisco State. 3	California Poly 1	Sam Houston 1
Santa Clara 9	Texas 3	Cal State-Humboldt. I	Southeast Missouri 1
Tulsa 9	Utah State 3	Centenary 1	Scuthern Illinois 1
UCLA 8	Washington State 3	Chattancoga 1	Southern Methodist 1
Louisiana State 7	Abilene Christian 2	Chico State 1	Syracuse 1
University of Pacific 6	Arizona2	Clemson 1	Tennessee
U. of San Francisco 6	Arkansas 2	College of Idaho 1	Tennessee A&I 1
Oregon State6	Bowling Green 2	Dayton 1	Tennessee Tech 1
Arizona State-Tempe. 6	Brigham Young 2	Denver1	Texas-Arlington 1
Alahama	Colorado State 2	Drake 1	Texas-El Paso 1
Auburn	Fordham 2	Eastern Montana . 1	Texas Mines1
Notre Dame 5	Illinois2	Emporia State 1	Texas Southern 1
Oklahoma5	Iowa 2	Florida	Texas Western 1
Texas A&M 5.	Kentucky 2	Florida State 1	Trinity
Wichita 5	Michigan State 2	Hardin Simmons 1	Vanderbilt 1
California 4	Missouri 2	Hillsdale1	Wake Forest 1
Georgia Tech 4	Nebraska2	Holy Cross 1	Weber State 1
Michigan 4	North Carolina 2	Howard University 1	Western Illinois 1
Minnesota 4	North Carolina A&T 2	Jackson State I	West Point (Army) 1
Mississippi	North Texas State 2	Kansas State 1	Wyoming 1
Mississippi Southern 4	Ohio State 2	Lamar Tech 1	Xavier 1
Mississippi State 4	Pittsburgh 2	Louisiana Tech 1	
Oregon 4	San Diego State 2	Marguette 1	Junior College
St. Mary's 4	Santa Barbara State ?	Maryland 1	Compton J.C 3
South Carolina 4	Tennessee State 2	Maryland State I	Tyler J.C2
Texas Tech 4	Texas Christian 2	Memphis State 1	Fullerton J.C1
Washington 4	Toledo 2	Morris Brown 1	Kilgore J.C. 1
Colorado 3	Tulane 2		High School
Fresno State3	Utah 2	Nevada 1	Farrington (Honolulu) 1
Grambling 3	Villanova 2		Mt. Diablo 1
Houston 3	Virginia 2		Muskegon (Mich.) I
Indiana 3	West Virginia 2	Northern Illinois 1	Oakland 1
Kansas 3	Wisconsin 2		Olney (Pa.)1
Louisville 3	Alcorn State 1		San Diego 1
Miami (Florida) 3	Arkansas AM&N 1		Foreign Countries
Northwestern 3	Austin 1		Belgrade
Oklahoma State 3	Baylor 1		(Yugoslavia) 1

No. of RECAP Schools Players 361 144.... Foreign Countries NOTE: Number of College Players totals 365. However, four players represented two different schools.

They are: Ted Connoily—Santa Clara, Tulsa Henry Schmidt—USC, Trinity
John Henry Johnson—St. Mary's, Arizona State-Tempe Bob St. Clair—USF, Tuls Bob St. Clair-USF, Tulsa

49ERS SELECTED ON ALL-NFL TEAMS - 1946-74

1947—Offense: Bruno Banducci, guard.
1951—Offense: Leo Nomellini, tackle.
1952—Offense: Gordy Soltau, end; Leo Nomellini, tackle; Hugh McElhenny, halfback.
1953—Offense: Bruno Banducci, guard; Hugh McElhenny, halfback; Joe Perry, fullback.
Defense: Leo Nomellini, tackle.
1954—Offense: Bruno Banducci, guard; Joe Perry, fullback. Defense: Leo Nomellini, tackle.
1955—Offense: Billy Wilson, end; Bob St. Clair, tackle. Defense: Bob Toneff, tackle.
1956—Offense: Billy Wilson, end; Bob St. Clair, tackle.
1957—Offense: Bob St. Clair, tackle.
1959—Offense: J. D. Smith, ballback; Billy Wilson, end.
Defense: Leo Nomellini, tackle: Mary Matuszak, finebacker.
1959—Offense: J. D. Smith, ballback.
1960—Offense Bob St. Clair, tackle. Defense: Abe Woodson, halfback.
1962-3—Defense: Abe Woodson, cornerback.
1963—Offense: Dave Parks, split end,
1966—Offense: Dave Parks, split end,
1966—Offense: Dave Parks, split end,
1967—Offense: Clif McNeil, end; Howard Mudd, guard.
1969—Defense: Jimmy Johnson, cornerback; Dave Wilcox, linebacker.
1970—Offense: Jimmy Johnson, cornerback; Dave Wilcox, linebacker.
1971—Offense: Jimmy Johnson, cornerback; Dave Wilcox, linebacker.
1971—Offense: Forrest Blue, center; Gene Washington, wide receiver.
Defense: Jimmy Johnson, cornerback; Dave Wilcox, linebacker.
1972—Offense: Forrest Blue, center: Ted Kwailek, tight end; Gene Washington, wide receiver.
Defense: Jimmy Johnson, corner back; Dave Wilcox, linebacker.
1973—Offense: Forrest Blue, center: Ted Kwailek, tight end; Gene Washington, wide receiver.
Defense: Jimmy Johnson, corner back; Dave Wilcox, linebacker.
1973—Offense: Forrest Blue, center: Ted Kwailek, tight end; Gene Washington, wide receiver.
Defense: Forrest Blue, center: Defense: Dave Wilcox, linebacker.

49ERS SELECTED FOR PRO BOWL GAME - 1951-74

1951—Leo Nomellini, Visco Grgich, Frank Albert, John Strzykalski, Norm Standlee. 1952—Leo Nomellini, Ray Collins, Jim Cason, Gordy Soltau. 1953—Bill Johnson, Ed Henke, Gordy Soltau, Leo Nomellini, Hugh McElhenny, Joe Perry. 1954—Gordy Soltau, Bill Johnson, Leo Nomellini, Joe Perry, Art Michalik, Y. A. Tittle

Hugh McElhenny. 1955—Bruno Banducci, Billy Wilson, Y. A. Tittle, John Henry Johnson, Joe Perry, Al Cara-

1955—Bruno Banducci, Billy Wilson, Y. A. Tittle, John Henry Johnson, Joe Perry, Al Carapella, Jim Cason.
1956—Billy Wilson, Bob Toneff, Dick Moegle.
1957—Rob St. Clair, Hugh McElhenny, Billy Wilson, Leo Nomellini.
1958—Billy Wilson, Hugh McElhenny, Y. A. Tittle, Leo Nomellini, Marv Matuszak.
1959—Bob St. Clair, Billy Wilson, Leo Nomellini, Hugh McElhenny, Jerry Mertens.
1960—Billy Wilson, Leo Nomellini, Dave Baker, Abe Woodson, Bob St. Clair, J. D. Smith.
1961—Charlie Krueger, Bruce Bosley, Bob St. Clair, Abe Woodson, Leo Nomellini.
1962—Leo Nomellini, Abe Woodson, Ted Connolly, Bob St. Clair, Eddie Dove.
1963—Tonmy Davis, Mat Hazeltine, J. D. Smith, Abe Woodson.
1964—Tonmy Davis, Abe Woodson, Dave Parks, Charlie Krueger.
1965—John Brodie, Dave Parks, Bruce Bosley, Walt Rock, John David Crow, Ken Willard.
1966—Bruce Bosley, Howard Mudd, Dave Parks, Walt Rock, Ken Willard, Dave Wilcox.
1967—Bruce Bosley, Howard Mudd.
1968—Kermit Alexander, Clif McNeil, Howard Mudd, Dave Wilcox, Ken Willard.
1970—John Brodie, Jimmy Johnson, Gene Washington, Dave Wilcox, Gene Washington, Dave Wilcox, Gene Washington, Dave Wilcox, Gene Washington, Ted Kwalick, Woody Peoples, Gene Washington, Dave Wilcox.

1972—Forrest Blue, Jimmy Johnson, Ted Kwalick, Woody Peoples, Gene Washington, Dave Wilcox.

1972—Forrest Blue, Jimmy Johnson, Ted Kwalick, Woody Peoples, Gene Washington, Dave Wilcox.

1972—Forrest Blue, Jimmy Johnson, Ted Kwalick, Woody Peoples, Gene Washington, Dave Wilcox.

Wilcox. 1973—Forrest Blue, Ted Kwalick, Woody Peoples, Dave Wilcox, Tem Wittum. 1974—Forrest Blue, Tom Wittum, Jimmy Johnson.

ALL-AMERICA FOOTBALL CONFERENCE FINAL STANDINGS

1949 SEASON

					P	oints						Po	ints
	W.	L.	T.	Pct.	For	Against	W.	1.	1.	T.	Pct.	For	Against
Cleveland	9	1	2	.900	339	171	Chicago	4	8	0	.333	179	268
San Francisco	9	3	0	.750		227	Las Angeles	4	8		.333	253	
Brooklyn-N.Y					196	206	Baltimore	1	11	0	.083	172	341
Buffalo	5	5	2	.500	236	256							

First Round Play-Off Games Cleveland 31, Buffalo 21 San Francisco 17, Brooklyn-New York 7
CHAMPIONSHIP GAME—Cleveland 21, San Francisco 7

1948 SEASON

EASTERN DIVISION		P	oints	WESTERN DIVISION			P	oints
W. L.	T. Pct.	For	Against	W. L.	T.	Pct.	For	Against
Buffalo 8* 7	0 .533	388	375	Cleveland14 0	0	1.000	389	190
Baltimore 7 8*	0 .467	350	355	San Francisco12 2	0	.857	495	248
New York 6 8	0 .429	265	301	Los Angeles 7 7	0.	.500	258	305
Brooklyn 2 12	0 .143	253	387	Chicago 1 13	0	.071	202	439
*Includes divisional	play-off	game.						

CHAMPIONSHIP GAME—Cleveland 49, Buffalo 7

1947 SEASON

EASTERN DIVISION	P	oints	WESTERN DIVISION	1		P	oints
Buffalo W. L. 8 4 New York 11 2 Brooklyn 3 10 Baitimore 2 11	For 320 378 181 167 ONSHI	Against 288 239 340 377 P GAME-	W. L.	1. 12 0 0	Pct. .923 .667 .500 .071	For 410 327 328 263	Against 185 264 256 425

1946 SEASON

EASTERN DIVISION			P	oints	WESTERN DIVISIO	N			P	pints
New York 10 3 Brooklyn 13 10 Buffalo 3 10 Miami 3 11	T.	769 .250 .250 .154 IAMP10	For 270 226 249 167 NSHI	Against 192 339 370 378 P GAME—	Cleveland	L,2556	T.0023	Pct. .857 .643 .583 .455	For 423 307 305 263	Against 137 189 290 315

	PIONSHIP GAME-Cleveland 14, New	
49ER ALL- 1946 Coach: LAWRENCE T. SHAW 49ers Opp. 7 New York Yankees 21 21 Miami Seahawks 14 32 Brooklyn Dodgers 13 7 Chicago Rockets 21 34 Miami Seahawks 7 22 Los Angeles Dons 14 4 Buffalo Bills 17 34 Cleveland Browns 20 27 Buffalo Bills 14 7 Cleveland Browns 14 9 New York Yankees 10 30 Brooklyn Dodgers 14 14 Chicago Rockets 0 81 Los Angeles Dons 7 48 Los Angeles Dons 7	AMERICA CONFERENCE 16 New York Yankoes	7 Cleveland Browns 14 63 Brooklyn Dodgers 40 28 Cleveland Browns 31 38 Los Angeles Dons 21 W-12 L-2 1949 Coach: LAWRENCE T. SHAW 49ers Opp. 31 Baltimore Colts 17
W-9 L-5 1947 Couch: LAWRENCE T. SHAW 49ers Opp. 23 Brooklyn Dodgers 7 17 Los Angeles Dons 14 14 Bultimore Colts 7		41 Los Angeles Dons

49ER SCORES AND ATTENDANCE NATIONAL FOOTBALL LEAGUE

1950 - 269,580 - Con	ch: Lawrence T. Shaw
17 New York Yanks (29,600)	17 Baltimore (14,800)
20 Chicago Bears (35,558)	21 at Los Angeles (15,952)
14 Los Angeles (27,262)	14 at Cleveland (28,786)
7 at Detroit (17,337)	0 at Chicago Bears (35,105)
24 at New York Yanks (5,740)	21 at Green Bay (13,186)
28 Detroit (27,050) 27	30 Green Bay (19,204) 14
WON 3 LOST 9	POINTS: 213 OPPONENTS: 300
HOURS NOT THE SECOND S	ch: Lawrence T. Shaw
24 Cleveland (48,263) 10	19 New York Yanks (25,538)
14 at Philadelphia (23,827)	21 Chicago Cardinals (19,658) 27
28 at Pittsburgh (27,124	10 at New York Yanks (10,184) 10
7 at Chicago (42,296) 13	20 at Detroit (46,467)
44 Los Angeles (49,538) 17	31 Green Bay (15,121)
16 at Los Angeles (54,346)	21 Detroit (27,276)
WON 7 LOST 4 TIED 1	POINTS: 255 OPPONENTS: 205
1952 - 476,066 - Coo	ch: Lawrence T. Shaw
17 Detroit (52,750)	14 at New York (54.230) 23
37 at Dallas, Texas (12,566) 14	23 at Washington (30,863)
28 at Detroit (48,842) 0	9 at Los Angeles (64,450)
40 at Chicago (46,338)	21 Los Angeles (49,420)
48 Dallas Texans (26,887)	7 Pittsburgh (13,886)
17 Chicago (58.255)	24 Green Bay (17,579) 14
The state of the s	
WON 7 LOST 5	
	ch: Lawrence T. Shaw
31 Philadelphia (25,000)	31 at Los Angeles (85,856)
31 Los Angeles (41.446)	21 at Cleveland (80,698)
21 at Detroit (56,080) 24	37 at Green Bay (16,378) 7
21 at Detroit (56,080)	37 at Green Bay (16,378)
21 at Detroit (56,080) 24 35 at Chicago (36,909) 28 10 Detroit (52,300) 14	37 at Green Bay (16,378)
21 at Detroit (56,080) 24 35 at Chicago (36,909) 28 10 Detroit (52,300) 14	37 at Green Bay (16,378)
21 at Detroit (56,080)	37 at Green Bay (16,378)
21 at Detroit (56,080) 24 35 at Chicago (36,909) 28 10 Detroit (52,300) 14 24 Chicago (26,308) 14 WON 9 LOST 3 1954 — 514,056 — Coo	37 at Green Bay (16,378)
21 at Detroit (56,080) 24 35 at Chicago (36,909) 28 10 Detroit (52,300) 14 24 Chicago (26,308) 14 WON 9 LOST 3 1954 — 514,056 — Coo	37 at Green Bay (16,378)
21 at Detroit (56,080) 24 35 at Chicago (36,909) 28 10 Detroit (52,300) 14 24 Chicago (26,308) 14 WON 9 LOST 3 1954 — 514,056 — Coo	37 at Green Bay (16,378)
21 at Detroit (56,080) 24 35 at Chicago (36,909) 28 10 Detroit (52,300) 14 24 Chicago (26,308) 14 WON 9 LOST 3 1954 — 514,056 — Coc 41 Washington (32,085) 7 24 at Los Angeles (79,208) 24	37 at Green Bay (16,378)
21 at Detroit (56,080) 24 35 at Chicago (36,909) 28 10 Detroit (52,300) 14 24 Chicago (26,308) 14 WON 9 LOST 3 1954 — 514,056 — Coc 41 Washington (32,085) 7 24 at Los Angeles (79,208) 24 23(M)Green Bay (15,571) 17	37 at Green Bay (16,378)
21 at Detroit (56,080) 24 35 at Chicago (36,909) 28 10 Detroit (52,300) 14 24 Chicago (26,308) 14 WON 9 LOST 3 1954 — 514,056 — Coc 41 Washington (32,085) 7 24 at Los Angeles (79,208) 24 23(M)Green Bay (15,571) 17 31 at Chicago (42,935) 24	37 at Green Bay (16,378) 7 38 at Baltimore (26,005) 21 48 Green Bay (31,337) 14 45 Baltimore (23,932) 14 POINTS: 372 OPPONENTS: 237 **ch: Lawrence T. Shaw** 34 Los Angeles (58,758) 42 7 at Detroit (58,431) 48 31 at Pittsburgh (37,001) 3 13 at Baltimore (23,875) 17
21 at Detroit (56,080) 24 35 at Chicago (36,909) 28 10 Detroit (52,300) 14 24 Chicago (26,308) 14 WON 9 LOST 3 1954 — 514,056 — Coc 41 Washington (32,085) 7 24 at Los Angeles (79,208) 24 23(M)Green Bay (15,571) 17 31 at Chicago (42,935) 24 37 Detroit (58,891) 31	37 at Green Bay (16,378) 7 38 at Baltimore (26,005) 21 48 Green Bay (31,337) 14 45 Baltimore (23,932) 14 POINTS: 372 OPPONENTS: 237 **Ch: Lawrence T. Shaw** 34 Los Angeles (58,758) 42 7 at Detroit (58,431) 48 31 at Pittsburgh (37,001) 3 13 at Baltimore (23,875) 17 35 Green Bay (32,012) 0
21 at Detroit (56,080) 24 35 at Chicago (36,909) 28 10 Detroit (52,300) 14 24 Chicago (26,308) 14 WON 9 LOST 3 1954 — 514,056 — Coc 41 Washington (32,085) 7 24 at Los Angeles (79,208) 24 23(M)Green Bay (15,571) 17 31 at Chicago (42,935) 24	37 at Green Bay (16,378)
21 at Detroit (56,080) 24 35 at Chicago (36,909) 28 10 Detroit (52,300) 14 24 Chicago (26,308) 14 WON 9 LOST 3 1954 — 514,056 — Coc 41 Washington (32,085) 7 24 at Los Angeles (79,208) 24 23(M)Green Bay (15,571) 17 31 at Chicago (42,935) 24 37 Detroit (58,891) 31 27 Chicago (49,833) 31 WON 7 LOST 4 TIED 1	37 at Green Bay (16,378) 7 38 at Baltimore (26,005) 21 48 Green Bay (31,337) 14 45 Baltimore (23,932) 14 POINTS: 372 OPPONENTS: 237 **Ch: Lawrence T. Shaw** 34 Los Angeles (58,758) 42 7 at Detroit (58,431) 48 31 at Pittsburgh (37,001) 3 13 at Baltimore (23,875) 17 35 Green Bay (32,012) 0 10 Baltimore (25,456) 7 POINTS: 313 OPPONENTS: 251
21 at Detroit (56,080) 24 35 at Chicago (36,909) 28 10 Detroit (52,300) 14 24 Chicago (26,308) 14 WON 9 LOST 3 1954 — 514,056 — Coc 41 Washington (32,085) 7 24 at Los Angeles (79,208) 24 23(M)Green Bay (15,571) 17 31 at Chicago (42,935) 24 37 Detroit (58,891) 31 27 Chicago (49,833) 31 WON 7 LOST 4 TIED 1	37 at Green Bay (16,378) 7 38 at Baltimore (26,005) 21 48 Green Bay (31,337) 14 45 Baltimore (23,932) 14 POINTS: 372 OPPONENTS: 237 16. Lawrence T. Shaw 34 Los Angeles (58,758) 42 7 at Detroit (58,431) 48 31 at Pittsburgh (37,001) 3 13 at Baltimore (23,875) 17 35 Green Bay (32,012) 0 10 Baltimore (25,456) 7 POINTS: 313 OPPONENTS: 251 16. Norman P. Strader
21 at Detroit (56,080) 24 35 at Chicago (36,909) 28 10 Detroit (52,300) 14 24 Chicago (26,308) 14 WON 9 LOST 3 1954 — 514,056 — Coc 41 Washington (32,085) 7 24 at Los Angeles (79,208) 24 23(M)Green Bay (15,571) 17 31 at Chicago (42,935) 24 37 Detroit (58,891) 31 27 Chicago (49,833) 31 WON 7 LOST 4 TIED 1 1955 — 511,274 — Coc 14 Los Angeles (58,772) 23	37 at Green Bay (16,378) 7 38 at Baltimore (26,005) 21 48 Green Bay (31,337) 14 45 Baltimore (23,932) 14 POINTS: 372 OPPONENTS: 237 10ch: Lawrence T. Shaw 34 Los Angeles (58,758) 42 7 at Detroit (58,431) 48 31 at Pittsburgh (37,001) 3 13 at Baltimore (23,875) 17 35 Green Bay (32,012) 0 10 Baltimore (25,456) 7 POINTS: 313 OPPONENTS: 251 10ch: Norman P. Strader 14 at Los Angeles (71,832) 27
21 at Detroit (56,080) 24 35 at Chicago (36,909) 28 10 Detroit (52,300) 14 24 Chicago (26,308) 14 WON 9 LOST 3 1954 — 514,056 — Coo 41 Washington (32,085) 7 24 at Los Angeles (79,208) 24 23(M)Green Bay (15,571) 17 31 at Chicago (42,935) 24 37 Detroit (58,891) 31 27 Chicago (49,833) 31 WON 7 LOST 4 TIED 1 1955 — 511,274 — Coo 14 Los Angeles (58,772) 23 3 Cleveland (43,595) 38	37 at Green Bay (16,378) 7 38 at Baltimore (26,005) 21 48 Green Bay (31,337) 14 45 Baltimore (23,932) 14 POINTS: 372 OPPONENTS: 237 10 Ch: Lawrence T. Shaw 34 Los Angeles (58,758) 42 7 at Detroit (58,431) 48 31 at Pittsburgh (37,001) 3 13 at Baltimore (23,875) 17 35 Green Bay (32,012) 0 10 Baltimore (25,456) 7 POINTS: 313 OPPONENTS: 251 14 at Los Angeles (71,832) 27 0 at Washington (25,112) 7
21 at Detroit (56,080) 24 35 at Chicago (36,909) 28 10 Detroit (52,300) 14 24 Chicago (26,308) 14 WON 9 LOST 3 1954 — 514,056 — Coc 41 Washington (32,085) 7 24 at Los Angeles (79,208) 24 23(M)Green Bay (15,571) 17 31 at Chicago (42,935) 24 37 Detroit (58,891) 31 27 Chicago (49,833) 31 WON 7 LOST 4 TIED 1 1955 — 511,274 — Coc 14 Los Angeles (58,772) 23 3 Cleveland (43,595) 38 20 at Chicago (41,651) 19	37 at Green Bay (16,378) 7 38 at Baltimore (26,005) 21 48 Green Bay (31,337) 14 45 Baltimore (23,932) 14 POINTS: 372 OPPONENTS: 237 16th: Lawrence T. Shaw 34 Los Angeles (58,758) 42 7 at Detroit (58,431) 48 31 at Pittsburgh (37,001) 3 13 at Baltimore (23,875) 17 35 Green Bay (32,012) 0 10 Baltimore (25,456) 7 POINTS: 313 OPPONENTS: 251 16th: Norman P. Strader 14 at Los Angeles (71,832) 27 0 at Washington (25,112) 7 21 (M)Green Bay (19,099) 27
21 at Detroit (56,080) 24 35 at Chicago (36,909) 28 10 Detroit (52,300) 14 24 Chicago (26,308) 14 WON 9 LOST 3 1954 — 514,056 — Coc 41 Washington (32,085) 7 24 at Los Angeles (79,208) 24 23(M)Green Bay (15,571) 17 31 at Chicago (42,935) 24 37 Detroit (58,891) 31 27 Chicago (49,833) 31 WON 7 LOST 4 TIED 1 1955 — 511,274 — Coc 14 Los Angeles (58,772) 23 3 Cleveland (43,595) 38 20 at Chicago (41,651) 19 27 at Detroit (50,179) 24	37 at Green Bay (16,378) 7 38 at Baltimore (26,005) 21 48 Green Bay (31,337) 14 45 Baltimore (23,932) 14 POINTS: 372 OPPONENTS: 237 12 ch: Lawrence T. Shaw 34 Los Angeles (58,758) 42 7 at Detroit (58,431) 48 31 at Pittsburgh (37,001) 3 13 at Baltimore (23,875) 17 35 Green Bay (32,012) 0 10 Baltimore (25,456) 7 POINTS: 313 OPPONENTS: 251 12 ch: Norman P. Strader 14 at Los Angeles (71,832) 27 0 at Washington (25,112) 7 21 (M)Green Bay (19,099) 27 14 at Baltimore (33,485) 26
21 at Detroit (56,080) 24 35 at Chicago (36,909) 28 10 Detroit (52,300) 14 24 Chicago (26,308) 14 WON 9 LOST 3 1954 — 514,056 — Coc 41 Washington (32,085) 7 24 at Los Angeles (79,208) 24 23(M)Green Bay (15,571) 17 31 at Chicago (42,935) 24 37 Detroit (58,891) 31 27 Chicago (49,833) 31 WON 7 LOST 4 TIED 1 1955 — 511,274 — Coc 14 Los Angeles (58,772) 23 3 Cleveland (43,595) 38 20 at Chicago (41,651) 19 27 at Detroit (50,179) 24 23 Chicago (56,350) 34	37 at Green Bay (16,378) 7 38 at Baltimore (26,005) 21 48 Green Bay (31,337) 14 45 Baltimore (23,932) 14 POINTS: 372 OPPONENTS: 237 10ch: Lawrence T. Shaw 34 Los Angeles (58,758) 42 7 at Detroit (58,431) 48 31 at Pittsburgh (37,001) 3 13 at Baltimore (23,875) 17 35 Green Bay (32,012) 0 10 Baltimore (25,456) 7 POINTS: 313 OPPONENTS: 251 14 at Los Angeles (71,832) 27 0 at Washington (25,112) 7 21(M)Green Bay (19,099) 27 14 at Baltimore (33,485) 26 7 Green Bay (32,897) 28
21 at Detroit (56,080) 24 35 at Chicago (36,909) 28 10 Detroit (52,300) 14 24 Chicago (26,308) 14 WON 9 LOST 3 1954 — 514,056 — Coc 41 Washington (32,085) 7 24 at Los Angeles (79,208) 24 23(M)Green Bay (15,571) 17 31 at Chicago (42,935) 24 37 Detroit (58,891) 31 27 Chicago (49,833) 31 WON 7 LOST 4 TIED 1 1955 — 511,274 — Coc 14 Los Angeles (58,772) 23 3 Cleveland (43,595) 38 20 at Chicago (41,651) 19 27 at Detroit (50,179) 24	37 at Green Bay (16,378) 7 38 at Baltimore (26,005) 21 48 Green Bay (31,337) 14 45 Baltimore (23,932) 14 POINTS: 372 OPPONENTS: 237 12 ch: Lawrence T. Shaw 34 Los Angeles (58,758) 42 7 at Detroit (58,431) 48 31 at Pittsburgh (37,001) 3 13 at Baltimore (23,875) 17 35 Green Bay (32,012) 0 10 Baltimore (25,456) 7 POINTS: 313 OPPONENTS: 251 12 ch: Norman P. Strader 14 at Los Angeles (71,832) 27 0 at Washington (25,112) 7 21 (M)Green Bay (19,099) 27 14 at Baltimore (33,485) 26

1956 - 522,339 - 0	Coach: Frank C. Albert
21 New York Giants (41,751) 38	
33 Los Angeles (56,489)	
7 at Chicago (47,526)	10 at Philadelphia (19,326) 10
17 at Detroit (55,662) 20	20 at Baltimore (37,227)
21 Chicago (53,612)	
13 Detroit (46,708)	POINTS: 233 OPPONENTS: 284
1957 - 718,649 - 0	oach: Frank C. Albert
10 Chicago Cards (35,743) 20	24 at Los Angeles (102,368) 37
23 Los Angeles (59,637)	10 at Detroit ((56,915)
21 at Chicago (45,310) 17	21 at Baltimore (50,073) 27
24(M)Green Bay (18,919) 14	27 at New York (54,121)
21 Chicago (56,693) 17	17 Baltimore (59,950) 13
35 Detroit (59,702) 31	27 Green Bay (59,100) 20
WON 8 LOST 4	POINTS: 287 OPPONENTS: 295
(Includes Playoff) PLAYOFF: 27 De	troit (60,118) 31
1958 - 669,001 - 0	oach: Frank C. Albert
23 Pittsburgh (51,856)	7 at Los Angeles (95,082) 56
3 Los Angeles (59,826)	21 at Detroit (54,523)
6 at Chicago (45,310)	33(M)Green Bay (43,819) 12
30 at Philadelphia (33,110)	27 at Baltimore (57,557)
14 Chicago (59,441)	48 Green Bay (50,793)
24 Detroit (59,350)	21 Baltimore (58,334
WON 6 LOST 6	POINTS: 257 OPPONENTS: 324
, 보기, 하는 경기 경기 경기 등 있는 모든 나는	[[]
1959 - 661,944 - Co	
24 Philadelphia (41,697) 14	24 at Los Angeles (94,376) 16
34 Los Angeles (56,028) 0	3 at Chicago (42,157) 14
20 at Green Bay (32,150)	14 at Baltimore (56,007) 45
34 at Detroit (52,585)	21 at Cleveland (53,763) 20
20 Chicago (59,045) 17	14 Baltimore (59,075) 34
33 Detroit (59,064) 7	14 Green Bay (55,997)
WON 7 LOST 5	POINTS: 255 OPPONENTS: 237
1960 - 595.657 - Co	ach: Howard W. Hickey
19 New York Giants (44,598)	0 Detroit (48,447) 24
13 Los Angeles (53,633) 9	26 at Dallas (10,000) 14
14 at Detroit (49,825)10	30 at Baltimore (57,808)
10 at Chicago (48,226)	23 at Los Angeles (77,254)
14(M)Green Bay (39,914)	0 Green Bay (53,612)
	34 Baltimore (57,269)
WON 7 LOST 5	에 내는 그 나일 아이를 살면 하려가 그렇게 뭐 하게 하네이라 하게
	ach: Howard W. Hickey
35 Washington (43,142) 3	20 at Detroit (56,878)
10 at Green Bay (38,624)	7 at Los Angeles (63,766) 17
49 at Detroit (53,155) 0	41 Chicago (52,972)
35 Los Angeles (59,004) 0	38 Minnesota (43,905)
38 at Minnesota (34,415)	17 at Baltimore (57,641) 20
0 at Chicago (49,070) 31	22 Green Bay (55,722)
10 at Pittsburgh (19,686)	24 Baltimore (45.517) 27

1962 - 606,125 - Coach: Howard W. Hickey

14 Chicago (46,052) 30 3 at Baltimore (44,875) 24 at Detroit (51,032) 35 24 Detroit (43,449) 21 Minnesota (38,407) 7 24 at Los Angeles (42,554) 21 Baltimore (54,158) 13 24 at St. Louis (17,532)	22
24 at Detroit (51,032)	
21 Minnesota (38,407)	
21 Minnesota (38,407)	30
21 Baltimore (54,158)	17
	1/
34 at Chicago (48,902)	12
13(M)Green Bay (46,012)	31
14 Los Angeles (51,033)	13
WON 6 LOST 8 POINTS: 282 OPPONE	
WON 6 LOSI 8 FOINTS: 262 OFFONE	113: 320
1963 - 556,080 - Coach:*	
20 Minnesota (30,781)	45
14 Baltimore (31,006)	
	40
44 at Minnesota (28,567)	40
3 at Detroit (44,088)	28
3 at Baltimore (56,962)	21
20 Chicago (35,837)	27
21 at Los Angeles (45,532)	21
WON 2 LOST 12 DOINTS, 100 OPPONE	MTC. 201
*Coach Red Hickey resigned after third league game and Jack Christiansen was appointed his suc	CPSSOF
Agent then (figured, 1997-2014) and the state of the Artist All Managers in Same	19433411
1964 - 581,350 - Coach: Jack Christiansen	- 03
17 Detroit (33,204)	
28 at Philadelphia (57,352)24 7 at Minnesota (40,408)	24
3 St. Louis (30,969) 23 24 Green Bay (38,483)	14
31 Chicago (33,132)21 21 at Chicago (46,722)	23
14(M)Green Bay (47,380) 24 3 Baltimore (33,642)	
14(M)Green Bay (47,360)24 3 Bailing (33,042)	2
14 at Los Angeles (54,355)	
22 Minnesota (31,845) 27 7 at Detroit (41,854)	
WON 4 LOST 10 POINTS: 236 OPPONE	NTS: 330
1965 - 573,198 - Coach: Jack Christiansen	
52 Chicago (31,211)	20
52 Gilcago (51,211)	
27 Pittsburgh (28,161)	
24 at Baltimore (57,342)	27
10 at Green Bay (50,858)	24
45 at Los Angeles (34,703)	14
41 Minnesota (40,673)	61
28 Baltimore (43,575) 34 24 Green Bay (45,710)	
WON 7 LOST 6 TIED 1 POINTS: 421 OPPONE	
WON / LOST 6 TIED T POINTS: 421 OPPONE	N15: 402
1966 - 601,031 - Coach: Jack Christiansen	
20 Minnesota (29.312)	
14 at Baltimore (56.715) 36 30 at Chicago (47.079)	
3 at Los Angeles (45,642)	14
3 at Los Angeles (45,642)	removers + 7
3 at Los Angeles (45,642)	20
3 at Los Angeles (45,642)	20
3 at Los Angeles (45,642) 34 34 Philadelphia (31,993) 21 Green Bay (39,290) 20 41 at Detroit (53,189) 44 at Atlanta (54,788) 7 7(M)Green Bay (48,725) 27 Detroit (36,745) 24 41 Chicago (37,170)	20
3 at Los Angeles (45,642) 34 34 Philadelphia (31,993) 21 Green Bay (39,290) 20 41 at Detroit (53,189) 7 (M)Green Bay (48,725) 7	

1967 - 627,396 - Coach: Jack Christiansen

27 at Minnesota (39,638) 21 38 Atlanta (30,207) 7 7 at Baltimore (60,238) 41 27 at Los Angeles (60,424) 24 28 at Philadelphia (60,825) 27 27 New Orleans (34,285) 13 3 Detroit (37,990) 45	7 Los Angeles (53,194) 17 28 at Washington (50,326) 31 0 at Green Bay (50,861) 13 9 Baltimore (44,815) 26 14 Chicago (25,613) 28 34 at Atlanta (51,798) 28 24 Dallas (27,182) 16
WON 7 LOST 7 TIED 0	POINTS: 273 OPPONENTS: 337
1968 - 593,557 -	Coach: Dick Nolan
10 at Baltimore (56,864) 27 35 St. Louis (27,557) 17 28 Atlanta (27,477) 13 10 at Los Angeles (69,520) 24 14 Baltimore (32,822) 42 26 at New York (62,958) 10 14 at Detroit (53,555) 7	21 Cleveland (31,359) 33 19 at Chicago (46,978) 27 20 Los Angeles (41,815) 20 45 at Pittsburgh (21,408) 28 27 Green Bay (47,218) 20 20 Minnesota (29,049) 30 14 at Atlanta (44,977) 12
WON 7 LOST 6 TIED 1	POINTS: 303 OPPONENTS: 310
1969 - 647,271 -	Coach: Dick Nolan
12 at Atlanta (45,940) 24 7(M)Green Bay (48,184) 14 17 Washington (35,184) 17 21 Los Angeles (45,995) 27 7 Atlanta (28,684) 21 24 at Baltimore (60,238) 21 14 Detroit (35,100) 26	30 at Los Angeles (73,975) 41 20 Baltimore (38,472) 17 38 at New Orleans (71,448) 43 24 at Dallas (62,348) 24 42 Chicago (32,826) 21 7 at Minnesota (43,028) 10 14 Philadelphia (25,391) 13
WON 4 LOST 8 TIED 2	POINTS: 277 OPPONENTS: 319
1970 - 708,647 -	Coach: Dick Nolan
26 Washington (34,984) 17 34 Cleveland (37,502) 31 20 at Atlanta (58,850) 21 20 at Los Angeles (77,272) 6 20 New Orleans (39,446) 20 19 Denver (39,515) 14 26 Green Bay (59,335) 10	37 at Chicago (45,607) 16 30 at Houston (43,040) 20 7 at Detroit (56,232) 28 13 Los Angeles (59,602) 30 24 Atlanta (41,387) 20 38 at New Orleans (61,940) 27 38 at Oakland (54,535) 7
WON 10 LOST 3 TIED 1	POINTS: 352 OPPONENTS: 267
NFC PLAYOFF	NFC CHAMPIONSHIP
17 at Minnesota (47,900)	10 Dallas (59,625)

17 at Atlanta (56,990) 20 13 at Minnesota (49,784) 38 at New Orleans (81,595) 20 20 New Orleans (45,138) 31 at Philadelphia (65,358) 3 6 at Los Angeles (80,050) 13 Los Angeles (44,000) 20 24 at New York Jets (62,936) 26 at St. Louis (50,419) 14 24 Atlanta (44,584) 27 New England (45,092) 10 31 Detroit (45,580) WON 9 LOST 5 TIED 0 POINTS: 300 OPPONENTS: NFC PLAYOFF NFC CHAMPIONSHIP 24 Washington (45,364) 20 3 at Dallas (66,311) 1972 — 852,676 — Coach: Dick Nolan 34 San Diego (59,438) 3 24(M)Green Bay (47,897) 20 at Buffalo (45,825) 27 24 Baltimore (61,214) 37 at New Orleans (69,840) 2 33 at Chicago (65,201) 7 Los Angeles (77,382) 31 31 at Dallas (65,201) 7 Los Angeles (77,382) 31 31 at Dallas (65,214) 17 New York Giants (58,606) 23 16 Los Angeles (61,214) 20 New Orleans (59,157) 20 20 Atlanta (61,214) 49 at Atlanta (58,850) 14 20 Minnesota (61,214) WON 8 LOST 5 TIED 1 POINTS 353 OPPONENTS: NFC PLAYOFF 28 Dallas (61,214) 30	
NFC PLAYOFF NFC CHAMPIONSHIP 24 Washington (45,364) 20 3 at Dallas (66,311) 1972 — 852,676 — Coach: Dick Nolan 34 San Diego (59,438) 3 24(M)Green Bay (47,897) 20 at Buffalo (45,825) 27 24 Baltimore (61,214) 37 at New Orleans (69,840) 2 33 at Chicago (65,201) 7 7 at Los Angeles (77,382) 31 31 at Dallas (65,214) 31 17 New York Giants (58,606) 23 16 Los Angeles (61,214) 20 20 New Orleans (59,157) 20 20 Atlanta (61,214) 49 at Atlanta (58,850) 14 20 Minnesota (61,214) WON 8 LOST 5 TIED 1 POINTS 353 OPPONENTS:	26 17 21 26 3
1972 — 852,676 — Coach: Dick Nolan 1972 — 852,676 — Coach: Dick Nolan 34 San Diego (59,438) 3 24(M)Green Bay (47,897) 20 at Buffalo (45,825) 27 24 Baltimore (61,214) 37 at New Orleans (69,840) 2 33 at Chicago (65,201) 7 i Los Angeles (77,382) 31 31 at Dallas (65,214) 17 New York Giants (58,606) 23 16 Los Angeles (61,214) 20 New Orleans (59,157) 20 20 Atlanta (61,214) 49 at Atlanta (58,850) 14 20 Minnesota (61,214) WON 8 LOST 5 TIED 1 POINTS 353 OPPONENTS:	216
1972 — 852,676 — Coach: Dick Nolan 34 San Diego (59,438) 3 24(M)Green Bay (47,897) 20 at Buffalo (45,825) 27 24 Baltimore (61,214) 37 at New Orleans (69,840) 2 33 at Chicago (65,201) 7 ¿ Los Angeles (77,382) 31 31 at Dallas (65,214) 17 New York Giants (58,606) 23 16 Los Angeles (61,214) 20 New Orleans (59,157) 20 20 Atlanta (61,214) 49 at Atlanta (58,850) 14 20 Minnesota (61,214) WON 8 LOST 5 TIED 1 POINTS 353 OPPONENTS:	
34 San Diego (59,438) 3 24(M)Green Bay (47,897) 20 at Buffalo (45,825) 27 24 Baltimore (61,214) 37 at New Orleans (69,840) 2 33 at Chicago (65,201) 7 a Los Angeles (77,382) 31 31 at Dallas (65,214) 17 New York Giants (58,606) 23 16 Los Angeles (61,214) 20 New Orleans (59,157) 20 20 Atlanta (61,214) 49 at Atlanta (58,850) 14 20 Minnesota (61,214) WON 8 LOST 5 TIED 1 POINTS 353 OPPONENTS:	. 14
20 at Buffalo (45,825) 27 24 Baltimore (61,214) 37 at New Orleans (69,840) 2 33 at Chicago (65,201) 7 i Los Angeles (77,382) 31 31 at Dallas (65,214) 17 New York Giants (58,606) 23 16 Los Angeles (61,214) 20 New Orleans (59,157) 20 20 Atlanta (61,214) 49 at Atlanta (58,850) 14 20 Minnesota (61,214) WON 8 LOST 5 TIED 1 POINTS 353 OPPONENTS: NFC PLAYOFF	
NFC PLAYOFF	21 21 10 26
#12.00 C1924C157	249
28 Dallas (61,214)	
1973 - 799,633 - Coach: Dick Nolan	
13 at Miami (68,275) 21 20 at Detroit (49,531) 36 at Denver (50,966) 34 9 at Washington (54,381) 20 Los Angeles (57,487) 40 13 at Los Angeles (78,358) 13 at Atlanta (58,850) 9 20 Green Bay (49,244) 13 Minnesota (56,438) 17 38 Philadelphia (51,155) 40 New Orleans (52,881) 0 10 at New Orleans (62,490) 3 Atlanta (56,825) 17 14 Pittsburgh (52,752)	33 31 6 28 16
WON 5 LOST 9 TIED 0 POINTS: 262 OPPONENTS:	319
1974 - 697,018 - Coach: Dick Nolan	
17 at New Orleans (65,071) 13 13 Los Angeles (57,502)	20 0 7 6

RESULTS OF PRE-SEASON GAMES - 1946-1974

17	49ers		49ers	
17	47613	1946 (W 2 L 0)	13.002	1957 (W & L 1)
1947 W 0	1.7	Los Angeles Dons 7	24	New York (Keyar) 75
1945 W 2		Chicago Rockets 14	27	
1948 (W 2, L 0)		and the case		Cleveland (Keenr) 17
1948 (W 2, L 0)	100	1947 (W 0, L 1)		Chicago Carde (Seattle) 21
198		Los Angeles Dons14	27	Los Angeles (Los Angeles) 58
198		1948 (W 2, L 0)		Philadelphia (Keenr)
1949 W 2	42	Los Angeles Dons24	41	I middelphia (Resal)
Los Angeles Dons. 7 20 Washington (Portland) 19 19 19 19 19 19 19 1	42	Baltimore14	4.00	1958 (W 3, L 3)
Los Angeles Dons.		1949 (W 2 1 0 T 1)		New York (Kezar)19
21 Cleveland 21 35 Chicago Cards (Kezar) 31 38 Los Angeles (Los Angeles) 30 1950 (W 1, L 4) 28 Philadelphia (Kezar) 31 28 Philadelphia (Kezar) 31 32 Mashington (Kezar) 28 27 Chicago Cards (Chicago) 28 17 Checago Cards (Kezar) 24 24 Chicago Cards (Kezar) 24 24 Chicago Cards (Kezar) 24 27 Chicago Cards (Kezar) 24 28 Philadelphia (Kezar) 24 29 Chicago Cards (Kezar) 24 29 Chicago Cards (Kezar) 24 29 Chicago Cards (Kezar) 27 27 27 28 Chicago Cards (Minneapolis) 0 31 Washington (Kezar) 17 27 Chicago Cards (Omaha) 17 25 Chicago Cards (Minneapolis) 0 31 Washington (Kezar) 17 27 Chicago Cards (Kezar) 14 27 Chicago Cards (Kezar) 14 28 Chicago Cards (Kezar) 14 29 Chicago Cards (Kezar) 14 21 Chicago Cards (Kezar) 15 Chicago Cards (Kezar) 17 Chicago	28	Los Angeles Done		Washington (Portland)19
Cleveland		Buffalo Bille		Cleveland (Kezar)16
12		Claveland 21		Chicago Cards (Rezar)31
12	61	Cicycidiid		Los Angeles (Los Angeles)40
12		1950 (W 1, L 4)	28	Philadelphia (Kezar)31
Chicago Cards (Chicago)	12	Washington (Kezar)31		1959 (W 2, L 4)
Chicago Cards (Chicago)		Philadelphia (Kezar),28		Washington (Kezar)24
Cliveland (Kezar) 13 24 Chicago Cards (Sentile) 27 1951 (W 4, L 1) 14 Los Angeles (Los Angeles) 48 New York (Salt Lake) 17 17 17 18 New York (Salt Lake) 17 17 18 New York (Salt Lake) 17 18 18 New York (Salt Lake) 17 18 18 New York (Salt Lake) 17 18 18 18 18 18 18 18		Baltimore (Baltimore)14	17	Green Bay (Rezar)24
1951 (W 4, L 1)		Chicago Cards (Chicago)28	17	Cleveland (Kezar)14
1951 (W 4, L 1)	10	Pittsburgh (Pittsburgh)13	24	Chicago Cards (Seattle)
Pittsburgh (Syracuse)		1951 (W 4. L 1)	14	Los Angeles (Los Angeles)48
Pittsburgh (Syracuse)	45	Washington (Kezar)14	13	New York (Salt Lake)
Pittsburgh (Syracuse)	7	Chicago Bears (Kezar) 24		1040 (W 7 1 3)
1952 (W 7, L 0) 24 Cleveland (Portland) 26 Cleveland (Correction of the correction of the co	24	Pittsburgh (Syracuse)	16	Dellas (Sautila)
1952 (W 7, L 0) 24 Cleveland (Portland) 26 Cleveland (Correction of the correction of the co		Green Bay (Minneapolis) 0		Washington (France)
1952 (W 7, L 0)	37	Chicago Cards (Omaha)		Dhiladalahia (Kezar)
1961 (W 3, L 2) 23	-			Clauster J (Partland) 26
1961 (W 3, L 2) 23		1952 (W /, L 0)		Las Appeles (Las Appeles)
1961 (W 3, L 2) 23	79	San Francisco Broncos* (Kezar) 0		Ct T
17		wasnington (Nezar) 0	1.4	
1953 (W 3, L 3, T 1) 24 Dallas (Sacramento) 7 7 7 7 7 7 7 7 7		Chicago Cards (Kezar)14		1961 (W 3, L 2)
1953 (W 3, L 3, T 1) 24 Dallas (Sacramento) 7 7 7 7 7 7 7 7 7		Los Angeles (Los Angeles)		New York (Portland)21
1953 (W 3, L 3, T 1) 24 Dallas (Sacramento) 7 7 7 7 7 7 7 7 7		Pittsburgh (Pittsburgh)14		Cleveland (Kezar)27
1953 (W 3, L 3, T 1) 24 Dallas (Sacramento) 7 7 7 7 7 7 7 7 7	35	Cleveland (Kezar)		Minnesota (Portland)10
1953 (W 3, L 3, T 1) 24 Dallas (Sacramento) 7 7 7 7 7 7 7 7 7	76	San Jose Packers* (San Jose) 0		Los Angeles (Los Angeles)20
Fort Ord† (Sacramento)		1953 (W 3. 1 3. T 1)	24	Dallas (Sacramento)
7 Cleveland (Kezar) 20 30 Minnesota (Seattle) 24 7 Washington (Kezar) 0 42 New York (Kezar) 14 10 Los Angeles (Los Angeles) 35 27 Cleveland (Portland) 34 11 Philadelphia (San Antonio) 28 26 Dallas (Sacramento) 7 12 Chicago Cards (Kezar) 14 19 Los Angeles (Los Angeles) 3 11 New York (New York) 28 1953 (W 0, L 5) 1954 (W 7, L 0) 28 1963 (W 0, L 5) 1954 (W 7, L 0) 28 1963 (W 0, L 5) 1954 (W 7, L 0) 28 1963 (W 0, L 5) 1954 (W 7, L 0) 28 1963 (W 0, L 5) 1954 (W 1, L 0) 29 20 20 20 20 20 20 20 20 20 20 20 20 20	42	Fort Ordf (Sacramento) 7		1962 (W 4 1 1)
7 Washington (Rezar) 0 42 New York (Rezar) 10 Los Angeles (Los Angeles) 35 27 Cleveland (Portland) 34 1 Philadelphia (San Antonio) 28 26 Dallas (Sacramento) 7 1 Los Angeles (Los Angeles) 3 27 1 Los Angeles (Los Angeles) 3 27 1 Los Angeles (Los Angeles) 3 2 1954 (W 7, L 0) 28 1954 (W 7, L 0) 28 Minnesota (Portland) 43 24 25 25 Louis (Salt Lake) 24 24 3 New York (Kezar) 35 7 Cleveland (Kezar) 24 26 Los Angeles (Los Angeles) 17 26 Los Angeles (Los Angeles) 17 27 28 Los Angeles (Los Angeles) 27 26 Cleveland (Kezar) 17 28 Los Angeles (Los Angeles) 27 26 Cleveland (Kezar) 17 28 Los Angeles (Los Angeles) 27 26 Cleveland (Kezar) 17 28 Los Angeles (Los Angeles) 27 26 Cleveland (Kezar) 17 28 29 Minnesota (Salt Lake) 24 29 29 29 29 20 20 20 20 20 20 20 20 20 20 20 20 20	7	Cleveland (Kezar) 20	30	Minnesota (Seattle) 24
Los Angeles (Los Angeles) 35 27 Cleveland (Portland) 34	7	Washington (Kezar) 0		New York (Kezar) 10
14		Los Angeles (Los Angeles) 35		Cleveland (Portland) 34
14		Philadelphia (San Antonio) 28		Dallas (Sagramento)
New York (New York)		Chicago Cards (Kezar) 14		Los Angeles (Los Angeles)
1954 (W 7, L 0) 28	21	New York (New York) 28		
42 Ford Ordri (Kezar) 14 22 St. Louis (Salt Luke) 24 43 New York (Kezar) 35 7 Cleveland (Kezar) 24 43 Washington (Sacramento) 7 24 Dallas (Bakersfeld) 37 42 Chicago Cards (Kezar) 7 0 Los Angeles (Los Angeles) 17 38 Cleveland (Kezar) 21	-		20	Minnesote (Postleyd)
1				Ct Tonia (Cale Laba)
42 Chicago Cards (Kezar) 7 0 Los Angeles (Los Angeles) 17 38 Cleveland (Kezar) 21 28 Los Angeles (Los Angeles) 27 37 Pitisburgh (Kezar) 14 23 Dallas (Portland) 34 1955 (W 5, L 1) 21 Minnesota (Salt Lake) 24 7 Washington (Kezar) 6 14 Pittsburgh (Omaha) 16 60 Pittsburgh (Sactamento) 14 17 Los Angeles (Los Angeles) 21 17 New York (Seattle) 28 17 Cleveland (Kezar) 14 21 Cleveland (Kezar) 7 31 Los Angeles (Los Angeles) 10 17 5t. Louis (St. Louis St. Louis (St. Louis St. Louis St. Louis (St. Louis Ct. Louis		Ford Ord7 (Kezar)4		Clausterd (Warra)
42 Chicago Cards (Kezar) 7 0 Los Angeles (Los Angeles) 17 38 Cleveland (Kezar) 21 28 Los Angeles (Los Angeles) 27 37 Pitisburgh (Kezar) 14 23 Dallas (Portland) 34 1955 (W 5, L 1) 21 Minnesota (Salt Lake) 24 7 Washington (Kezar) 6 14 Pittsburgh (Omaha) 16 60 Pittsburgh (Sactamento) 14 17 Los Angeles (Los Angeles) 21 17 New York (Seattle) 28 17 Cleveland (Kezar) 14 21 Cleveland (Kezar) 7 31 Los Angeles (Los Angeles) 10 17 5t. Louis (St. Louis St. Louis (St. Louis St. Louis St. Louis (St. Louis Ct. Louis		New York (Kezar)		Dellas (Dalasse 14)
28		Washington (Sacramento) 7		Tallas (Dakersheid)
28 Los Angeles (Los Angeles) 27 37 Pittsburgh (Kezar) 14 23 Dallas (Portland) 34 1955 (W 5, L 1) 21 Minnesota (Salt Lake) 24 7 Washington (Kezar) 6 14 Pittsburgh (Omaha) 16 60 Pittsburgh (Sactamento) 14 17 Los Angeles (Los Angeles) 21 17 New York (Seattle) 28 17 Cleveland (Kezar) 14 21 Cleveland (Kezar) 37 18 Los Angeles (Los Angeles) 10 17 St. Louis (St. Louis) 7 1956 (W 3, L 3) 23 Pittsburgh (Providence) 9 28 Cleveland (Kezar) 17 29 Cleveland (Kezar) 17 20 Washington (Kezar) 17 20 Washington (Kezar) 17 21 Washington (Kezar) 18 22 Cleveland (Kezar) 19 23 Pittsburgh (Providence) 9 24 Cleveland (Kezar) 19 25 Cleveland (Kezar) 19 26 Cleveland (Kezar) 19 27 Pittsburgh (Providence) 9 28 Cleveland (Kezar) 19 29 Washington (Kezar) 19 20 Washington (Kezar) 19 21 Pittsburgh (Providence) 9 22 Cleveland (Kezar) 19 23 Pittsburgh (Providence) 9 24 Cleveland (Kezar) 19 25 Cleveland (Kezar) 19 26 Cleveland (Kezar) 19 27 Pittsburgh (Providence) 9 28 Cleveland (Kezar) 19 29 Pittsburgh (Providence) 9 30 Pittsburgh (Providence) 9 31 Pittsburgh (Providence) 9 32 Pittsburgh (Providence) 9 33 Pittsburgh (Providence) 9 34 Pittsburgh (Providence) 9 35 Pittsburgh (Providence) 9 36 Pittsburgh (Providence) 9 37 Pittsburgh (Providence) 9 38 Pittsburgh (Providence) 9 39 Pittsburgh (Providence) 9 30 Pittsburgh (Providence) 9 30 Pittsburgh (Providence) 9 31 Pittsburgh (Providence) 9 32 Pittsburgh (Providence) 9 34 Pittsburgh (Providence) 9 35 Pittsburgh (Providence) 9 36 Pittsburgh (Providence) 9 37 Pittsburgh (Providence) 9 38 Pittsburgh (Providence) 9 39 Pittsburgh (Providence) 9 30 Pittsburgh (Providence) 9 30 Pittsburgh (Providence) 9 31 Pittsburgh (Providence) 9 32 Pittsburgh (Providence) 9 34 Pittsburgh (Providence) 9 35 Pittsburgh (Providence) 9 36 Pittsburgh (Providence) 9 37 Pittsburgh (Providence) 9 38 Pittsburgh (Providence) 9 39 Pittsburgh (Providence) 9 30 Pittsburgh (Providence) 9 31 Pittsburgh (Providence) 9 31 Pittsburgh (Providence) 9 32 Pittsburgh (Providence) 9 36 Pittsburgh (Providence) 9 37 Pittsburgh (Providence) 9 38		Chicago Cards (Kezar)7	40	
26		Cleveland (Kezar)21		1964 (W 1, L 4)
1955 (W 5, L 1) 21 Minnesota (Salt Lake) 24	28	Los Angeles (Los Angeles)27		Cleveland (Kezar) 7
1955 (W S, L 1)	31			Dallas (Portland)34
7 Washington (Kexar) 6 14 Pittsburgh (Omaha) 16 16 17 New York (Seattle) 28 1965 (W 2, L 2, T 1) 17 New York (Seattle) 28 1965 (W 2, L 2, T 1) 18 18 19 19 19 19 19 19 19 19 19 19 19 19 19		1955 (W 5. L 1)	21	Minnesota (Salt Lake)24
17 New York (Seattle)	7	Washington (Kezar) 6		Pittsburgh (Omaha)16
17 New York (Seattle) 28 17 Cleveland (Kezar) 14 21 Cleveland (Kezar) 37 23 Cleveland (Kezar) 7 24 Los Angeles (Los Angeles) 10 17 25 Cleveland (Kezar) 17 28 Cleveland (Kezar) 17 29 Cleveland (Kezar) 17 20 Washington (Kezar) 0 21 Chicago Cards (Kezar) 13 24 New York (Portland) 21 25 Cleveland (Kezar) 24 26 Woll (Kezar) 24 27 Dallas (Rezar) 24 28 Cleveland (Kezar) 28		Pittsburgh (Sacramento)	17	Los Angeles (Los Angeles)21
Los Angeles (Los Angeles) 10 17 St. Louis (St. Louis) 17 17 17 17 17 17 17 1	17	New York (Seattle) 28		1045 /W 2 1 2 T 11
Los Angeles (Los Angeles) 10 17 St. Louis (St. Louis) 17 17 17 17 17 17 17 1		Cleveland (Kezar)	21	Clausland (Venns) 17
1956 (W 3, L 3) 23 Pittsburgh (Providence) 9		Chicago Cards (Kezar)	27	Dallas (Postland)
1956 (W 3, L 3) 23 Pittsburgh (Providence) 9		Los Angeles (Los Angeles)		St. Louis (St. Louis)
20 Washington (Kezar) 0 1966 (W 0, L 5, T 0) 14 Chicago Cards (Kezar) 13 13 Dallas (Kezar) 24 14 New York (Portland) 21 17 Cheveland (Kezar) 28	100			
20 Washington (Kezar) 0 1966 (W 0, L 5, T 0) 14 Chicago Cards (Kezar) 13 13 Dallas (Kezar) 24 14 New York (Portland) 21 17 Cheveland (Kezar) 28	20	Clauded (Verse) L 31		Los Appeles (Los Appeles)
14 Chicago Cards (Kezar)	20	Westing (Nezar)	14	
(Leveland (Kezar)		Chiange Cond. (Washington Legar)		1966 (W 0, L 5, T 0)
(Leveland (Kezar)		Many Vala (Rezar)	13	Dallas (Kezar)24
14 Philadelphia (Sacramento) 21 17 Pittsburgh (Portland) 34 Atlanta (Columbia, S.C.) 24 + Service Team. Semi Pro team. Los Angeles) 29		New York (Portland)21	17	(leveland (Kezar)
† Service Team. * Semi Pro team. 9 Atlanta (Columbia, S.C.) 24 Los Angeles (Los Angeles) 29		Distributed Cos Angeles)3		Pittsburgh (Portland)34
* Service Team. * Semi Pro team. 9 Los Angeles (Los Angeles)29		rimideiphia (Sacramento)21		Atlanta (Columbia, S.C.)24
	* Serv	rice Team. * Semi Pro team.	9	Los Angeles (Los Angeles)29

RESULTS OF PRE-SEASON GAMES - 1946-1974

49ers		49ers	
	1967 (W 2, L 3)		1971 (W 3, L 2, T 1)
42	Cleveland (Kezar)14	38	Cleveland (Candlestick)24
24	Dallas (Kezar)30	17	Miami (Miami)17
10	New Orleans (Portland)24	28	San Diego (Candlestick)
13	Oakland (Oakland)10	33	Denver (Spokane, Wash.)17
7	Los Angeles (Los Angeles),34	28	Oakland (Oakland)34
	203 Migeles (1908 Migeles/minimis)	20	Los Angeles (Los Angeles)23
	1968 (W 1, L 5)	300	1972 (W 3, L 3)
18	San Diego (San Diego)30	10	New York Jets (Jacksonville, Fla.) 17
14	Dallas (Kezar)16	20	Cleveland (Candlestick)
17	Cleveland (Kezar)31	16	San Diego (San Diego)
22	Denver (Denver) 6	24	Denver (Candlestick)27
19	Oakland (Kezar)26	34	Oakland (Candlestick)21
20	Los Angeles (Los Angeles)21	17	Los Angeles (Los Angeles)14
			1973 (W 4, L 3)
	1969 (W 0, L 6)	20	New England (Canton, O.) 7
19	Cleveland (Seattle)24	27	Cleveland (Cleveland)
17	Dallas (Kezar)20	14	New York Jets (Tampa)34
15	Denver (Denver)	19	San Diego (Candlestick) 7
28	Oakland (Oakland)42	43	Denver (Candlestick) 7
10	St. Louis (Kezar)21	17	Oakland (Oakland)23
28	Los Angeles (Anaheim)31	10	Los Angeles (Los Angeles)38
-40	Los Angeles (Ananeim)	24	
	1970 /W 1 1 41	- G	1974 (W 0, L 6) San Diego (San Diego)
14	1970 (W 1. L 4) Cleveland (Tampa)	20	Cleveland (Cleveland)21
7	Minmi (Minmi)	3	Denver (Candlestick)10
23	Miami (Miami)	6	
17	Denver (Eugene, Ore.)	19	Kansas City (Kansas City) 26
14	Oakland (Kezar)31	19	Oakland (Candlestick)
19	Los Angeles (Los Angeles)	1	Los Angeles (Candlestick) 15

Home Paid Attendance - 1946-1974

(League Games Only)

ALL-AMERICA CONFERENCE — 1946-49

Year	Total Paid Attendance	Average Paid Attendance	Year	Total Paid Attendance	Average Paid Attendance
1946	163,688	23,384	1948	. 276,611	39.516
1947	210,808	30,115	*1949	*267,514	*38,216

"6 Home league games, plus playoff with Brooklyn-New York.

NATIONAL FOOTBALL LEAGUE - 1950-60

		(b Home Lea	gue Games)		
Year	Total Paid	Average Paid	Year	Total Paid	Average Paid
	Attendance	Attendance		Attendance	Attendance
1950	150,208	25,035	1956	247,758	41,287
1951	180,657	30,109	*1957	*370,074	*52,868
1952	215,159	35,860	1958	315,076	52,513
1953	194,503	32,417	1959	316,167	52,696
1954	251,439	41,906	1960	297,516	49,586
1955	265,403	44,234			
The other days	the fairness of the confidence	and the second of the second of			

cludes division playoff game with Detroit.

NATIONAL FOOTBALL LEAGUE — 1961-74

1.144		(7 Home Le	ague Games)		
Year	Total Paid Attendance	Average Paid Attendance	Year	Total Paid Attendance	Average Paid Attendance
1961	357,007	51,001	1968	237,297	34.042
1962	295,310	42,188	1969	242,110	34,587
1963	225,050	32,150	1970	311,711	44,413
1964	233,066	33,295	1971	313,833	44,833
1965	267,046	38,150	1972	422.057	60,293
1966	_ 249,887	35,698	1973	424.060	60,580
1967	253,286	36,183	1974	347,684	49,669
				(totals	next page)

TOTALS (29 Seasons): Total Paid Attendance Average Paid Attendance All-America Conference (1946-49) 28 Games 918,621 32,808 National Football League (1950-74) 165 Games 6,984,364 42,329

49ER TEAM vs. TEAM SERIES RECORDS — ALL-TIME SUMMARIES

(National Football League-1950-1974)

49ers vs. Atlanta Falcons W-12 1-	5 T-0 (Pts.—S.F. 347, Atlanta 226)
1966-49ers 44, Atlanta 7 (A)	1971-Atlanta 20, 49ers 17(A)
1967-49ers 38, Atlanta 7 (SF)	49ers 24, Atlanta 3 (SF)
49ers 34, Atlanta 28 (A.)	1972-49ers 49, Atlanta 14 (A)
1968-49ers 28, Atlanta 13 (SF)	49ers 20, Atlanta 0 (SF)
49ers 14, Atlanta 12 (A)	1973—49ers 13, Atlanta 9 (A)
1969—Atlanta 24, 49ers 12 (A)	Atlanta 17, 49ers 3 (SF)
Atlanta 21, 49ers 7 (SF)	1974—49ers 16, Atlanta 10 (A)
1970—Atlanta 21, 49ers 20 (A)	49ers 27, Atlanta 0 (SF)
49ers 24, Atlanta 20 (SF)	
49ers vs. Baltimore Colts W-15 L-2	1 T-0 (Pts.—Baltimore 850, S.F. 680)
1950-49ers 17, Baltimore 14 (SF)	Baltimore 27, 49ers 24 (SF)
1953-49ers 38, Baltimore 21 (B)	1962-49ers 21, Baltimore 13 (B)
49ers 45, Baltimore 14 (SF)	Baltimore 22, 49ers 3 (SF)
1954-Baltimore 17, 49ers 13 (SF)	1963-Baltimore 20, 49ers 14 (SF)
49ers 10, Baltimore 7 (B)	Baltimore 20, 49ers 3 (B)
1955—Baltimore 26, 49ers 14 (B)	1964—Baltimore 37, 49ers 7 (B)
49ers 35, Baltimore 24 (SF)	Baltimore 14, 49ers 3 (SF)
1956-49ers 20, Baltimore 17 (B)	1965—Baltimore 27, 49ers 24 (B)
49ers 30, Baltimore 17 (SF)	Baltimore 34, 49ers 28 (SF)
1957—Baltimore 27, 49ers 21 (B)	1966—Baltimore 36, 49ers 14 (B)
49ers 17, Baltimore 13 (SF)	Baltimore 30, 49ers 14 (SF)
1958—Baltimore 35, 49ers 27 (B)	1967—Baltimore 41, 49ers 7 (B)
49ers 21, Baltimore 12 (SF) 1959—Baltimore 45, 49ers 14 (B)	Baltimore 26, 49ers 9 (SF)
Baltimore 34, 49ers 14 (SF)	1968—Baltimore 27, 49ers 10 (B) Baltimore 42, 49ers 14 (SF)
1960—49ers 30, Baltimore 22 (B)	1969—49ers 24, Baltimore 21 (B)
49ers 34, Baltimore 10 (SF)	49ers 20, Baltimore 17 (SF)
1961—Baltimore 20, 49ers 17 (B)	1972—49ers 24, Baltimore 21 (SF)
원이 내용하다 하는 사람들이 되었다.	
49ers vs. Chicago Bears W-20 L-1	
1950—Chicago 32, 49ers 20 (SF)	1957—49ers 21, Chicago 17 (C)
Chicago 17, 49ers 0 (C)	49ers 21, Chicago 17 (SF)
1951—Chicago 13, 49ers 7 (SF)	1958—Chicago 28, 49ers 6 (C)
1952—49ers 40, Chicago 16 (C)	Chicago 27, 49ers 14 (SF)
Chicago 20, 49ers 17 (SF) 1953—49ers 35, Chicago 28 (C)	1959—49ers 20, Chicago 17 (SF) Chicago 14, 49ers 3 (C)
49ers 24, Chicago 14 (SF)	1960—Chicago 27, 49ers 10 (C)
1954—49ers 31, Chicago 24 (C)	49ers 25, Chicago 7 (SF)
Chicago 31, 49ers 27 (SF)	1961—Chicago 31, 49ers 0 (C)
1955-49ers 20, Chicago 19 (C)	49ers 41, Chicago 31 (SF)
Chicago 34, 49ers 23 (SF)	1962-Chicago 30, 49ers 14 (SF)
1956—Chicago 31, 49ers 7 (C)	49ers 34, Chicago 27 (C)
Chicago 38, 49ers 21 (SF)	The state of the s

SERIES RECORDS - ALL-TIME SUMMARIES

```
1963-49ers 20, Chicago 14 (SF)
                                       1967—Chicago 28, 49ers 14 (SF)
      Chicago 27, 49ers 7 (C)
                                       1968—Chicago 27, 49ers 19 (C)
1964-
      49ers 31, Chicago 21 (SF)
                                       1969-49ers 42, Chicago 21 (SF)
      Chicago 23, 49ers 21
                            (C)
                                       1970-49ers 37, Chicago 16 (C)
1965-49ers 52, Chicago 24 (SF)
                                       1971-49ers 13, Chicago 0 (SF)
      Chicago 61, 49ers 20 (C)
                                       1972-49ers 33, Chicago 21 (C)
1966-49ers 30, Chicago 30 (C)
      49ers 41, Chicago 14 (SF)
                                       1974 49ers 34, Chicago 0 (C)
                                               (Pts.-Cleveland 209, S.F. 148)
49ers vs. Cleveland Browns
                                         T-0
                            W-3
                                   L-ó
1950-Cleveland 34, 49ers 14 (C)
                                       1962-Cleveland 13, 49ers 10 (SF)
1951-49ers 24, Cleveland 10 (SF)
                                       1968-Cleveland 33, 49ers 21 (SF)
1953-Cleveland 23, 49ers 21 (C)
                                       1970-49ers 34, Cleveland 31 (SF)
1955-Cleveland 38, 49ers 3 (SF)
1959-49ers 21, Cleveland 20 (C)
                                       1974—Cleveland 7, 49ers 0 (C)
49ers vs. Dallas Cowboys
                             W-4
                                                   (Pts.-5.F. 222, Dallas 208)
 1960—49ers 26, Dallas 14 (D)
                                       *1971—Dallas 17, 49ers 10 (SF)
                                       *1972—Dallas 14, 49ers 3 (D)
 1963-49ers 31, Dallas 24 (SF)
 1965-Dallas 39, 49ers 31 (D)
                                       1972-49ers 31, Dallas 10 (D)
 1967-49ers 24, Dallas 16 (SF)
                                            †Dallas 30, 49ers 28 (SF)
 1969-49ers 24, Dallas 24 (D)
                                       1974—Dallas 20, 49ers 14 (D)
                                       tNFC Playoff Game
*NFC Championship Game.
                                                  (Pts.-Detroit 962, 5.F. 875)
49ers vs. Detroit Lions
                          W-20
                                  L-21
                                         T-1
1950-Detroit 24, 49ers 7 (D)
                                       1960-49ers 14, Detroit 10 (D)
      49ers 28, Detroit 27
                           (SF)
                                              Detroit 24, 49ers 0 (SF)
1951-49ers 20, Detroit 10 (D)
                                       1961-49ers 49, Detroit 0 (D)
      49ers 21, Detroit 17
                            (SF)
                                              49ers 20, Detroit 20 (SF)
      49ers 17, Detroit
49ers 28, Detroit
                                      1962-Detroit 45, 49ers 24 (D)
                           (SF)
1952-
                                              Detroit 38, 49ers 24 (SF)
                         0 (D)
1953—Detroit 24, 49ers 21
Detroit 14, 49ers 10
                                       1963-Detroit 26, 49ers
                           (D)
                                                                 3 (D)
                                                                 7
                           (SF)
                                              Detroit 45, 49ers
                                                                   (SF)
1954-49ers 37, Detroit 31
                           (SF)
                                       1964-Detroit 26, 49ers 17
                                                                   (SF)
      Detroit 48, 49ers 7
                                             Detroit 24, 49ers
                           (D)
                                                                  (D)
1955-49ers 27, Detroit 24 (D)
                                       1965-49ers 27, Detroit 21 (D)
                                       49ers 17, Detroit 14 (SF)
1966—49ers 27, Detroit 24 (SF)
      49ers 38, Detroit 21
                           (SF)
1956-Detroit 20, 49ers 17
                           (D)
Detroit 17, 49ers 13
1957—49ers 35, Detroit 31
                           (SF)
                                             49ers 41, Detroit 14 (D)
                                       1967-Detroit 45, 49ers 3 (SF)
                           (SF)
      Detroit 31, 49ers 10
                                       1968—49ers 14, Detroit 7 (D)
     *Detroit 31, 49ers 27
                           (SF)
                                       1969—Detroit 26, 49ers 14 (SF)
1958-49ers 24, Detroit 21
                           (SF)
                                       1970—Detroit 28, 49ers 7 (D)
      Detroit 35, 49ers 21 (D)
                                       1971-49ers 31, Detroit 27 (SF)
1959-49ers 34, Detroit 13 (D)
                                       1973—Detroit 30, 49ers 20 (D)
      49ers 33. Detroit 7 (SF)
*Conference Playoff Game.
                                       1974—Detroit 17, 49ers 13 (D)
49ers vs. Green Bay Packers W-20
                                   L-18 T-1 (Pts.-5.F. 816, Green Bay 773)
1950-Green Bay 25, 49ers 21 (GB)
                                             49ers 48, Green Bay 14 (SF)
      49ers 30, Green Bay 14 (SF)
                                       1954-49ers 23, Green Bay 17 (M)
1951-49ers 31, Green Bay 19 (SF)
                                             49ers 35, Green Bay 0 (SF)
1952-49ers 24, Green Bay 14 (SF)
                                       1955-Green Bay 27, 49ers 21 (M)
1953-49ers 37, Green Bay 7 (M)
                                             Green Bay 28, 49ers 7 (SF)
```

SERIES RECORDS - ALL-TIME SUMMARIES

1956—49ers 17, Green Bay 16 (GB)	1963—Green Bay 28, 49ers 10 (M) Green Bay 21, 49ers 17 (SF)
49ers 38, Green Bay 20 (SF) 1957—49ers 24, Green Bay 14 (M)	1964—Green Bay 24, 49ers 14 (M) 49ers 24, Green Bay 14 (SF)
49ers 27, Green Bay 20 (SF) 1958—49ers 33, Green Bay 12 (M) 49ers 48, Green Bay 21 (SF)	1965—Green Bay 27, 49ers 10 (GB) 49ers 24, Green Bay 24 (SF)
1959-Green Bay 21, 49ers 20 (GB)	1966—49ers 21, Green Bay 20 (SF) Green Bay 20, 49ers 7 (M)
Green Bay 36, 49ers 14 (SF) 1960—Green Bay 41, 49ers 14 (M)	1967—Green Bay 13, 49ers 0(GB)
Green Bay 13, 49ers 0 (SF) 1961—Green Bay 30, 49ers 10 (GB)	1968—49ers 27, Green Bay 20 (SF) 1969—Green Bay 14, 49crs 7 (M)
49ers 22, Green Bay 21 (SF)	1970—49ers 26, Green Bay 10 (SF) 1972—Green Bay 34, 49ers 24 (M)
1962—Green Bay 31, 49ers 13 (M) Green Bay 31, 49ers 21 (SF)	1973—49ers 20, Green Bay 6 (SF) 1974—49ers 7, Green Bay 6 (SF)
49ers vs. Los Angeles Rams W-17	L-31 T-2 (PtsL.A. 1,244, S.F. 972)
1950-Los Angeles 35, 49ers 14 (SF)	49ers 24, Los Angeles 17 (LA)
Los Angeles 28, 49ers 21 (LA)	1963—Los Angeles 28, 49ers 21 (LA)
1951—49ers 44, Los Angeles 17 (SF)	Los Angeles 21, 49ers 17 (SF)
Los Angeles 23, 49ers 16 (LA) 1952—Los Angeles 35, 49ers 9 (LA)	1964—Los Angeles 42, 49ers 14 (LA) 49ers 28, Los Angeles 7 (SF)
Los Angeles 34, 49ers 21 (SF)	1965—49ers 45, Los Angeles 21 (LA)
1953—49ers 31, Los Angeles 30 (SF)	49ers 30, Los Angeles 27 (SF)
49ers 31, Los Angeles 27 (LA)	1966-Los Angeles 34, 49ers 3 (LA)
1954-49ers 24, Los Angeles 24 (LA)	49ers 21, Los Angeles 13 (SF)
Los Angeles 42, 49ers 34 (SF)	1967—49ers 27, Los Angeles 24 (LA)
1955—Los Angeles 23, 49ers 14 (SF)	Los Angeles 17, 49ers 7 (SF)
Los Angeles 27, 49ers 14 (LA)	1968—Los Angeles 24, 49ers 10 (LA)
1956—49ers 33, Los Angeles 30 (SF)	49ers 20, Los Angeles 20 (SF) 1969—Los Angeles 27, 49ers 21 (SF)
Los Angeles 30, 49ers 6 (LA) 1957—49ers 23, Los Angeles 20 (SF)	Los Angeles 41, 49ers 30 (LA)
Los Angeles 37, 49ers 24 (L.A)	1970—49ers 20, Los Angeles 6 (LA)
1958-Los Angeles 33, 49ers 3 (S1')	Los Angeles 30, 49ers 13 (SF)
Los Angeles 56, 49ers 7 (LA)	1971-Los Angeles 20, 49ers 13 (SF)
1959—49ers 34, Los Angeles 0 (SF)	Los Angeles 17, 49ers 6 (LA)
49ers 24, Los Angeles 16 (LA)	1972-Los Angeles 31, 49ers 7 (LA)
1960—49ers 13, Los Angeles 9 (SF)	Los Angeles 26, 49ers 16 (SF)
49ers 23, Los Angeles 7 (LA) 1961—49ers 35, Los Angeles 0 (SF)	1973—Los Angeles 40, 49ers 20 (SF) Los Angeles 31, 49ers 13 (LA)
Los Angeles 17, 49ers 7 (LA)	1974—Los Angeles 37, 49ers 14 (LA)
1962—Los Angeles 28, 49ers 14 (SF)	Los Angeles 15, 49ers 13 (SF)
49ers vs. Minnesota Vikings W-9 L-9	T-1 (Pts.—Minnesota 423, 5.F. 421)
1961-49ers 38, Minnesota 24 (M)	49ers 45, Minnesota 24 (M)
49ers 38, Minnesota 28 (SF)	1966—49ers 20, Minnesota 20 (SF)
1962—49ers 21, Minnesota 7 (SF)	Minnesota 28, 49ers 3 (M)
49ers 35, Minnesota 12 (M) 1963—Minnesota 24, 49ers 20 (SF)	1967—49ers 27, Minnesota 21 (M) 1968—Minnesota 30, 49ers 20 (SF)
Minnesota 45, 49ers 14 (M)	1969—Minnesota 10, 49ers 7 (M)
1964-Minnesota 27, 49ers 22 (SF)	†1970—49ers 17, Minnesota 10 (M)
Minnesota 24, 49ers 7 (M)	1971-49ers 13, Minnesota 9 (M)
1965-Minnesota 42, 49ers 41 (SF)	1972-49ers 20, Minnesota 17 (SF)
†NFC Playoff Game.	1973—Minnesota 17, 49ers 13 (SF)

SERIES RECORDS - ALL-TIME SUMMARIES

5)
8)
0)
3)
2)
1

SERIES BEGUN SINCE 1970 MERGER

49ers vs. Denver Broncos (W-2, L-0) 49ers vs. Kansas City Chiefs 1970—49ers 19, Denver 14 (SF) 1973—49ers 36, Denver 34 (D) 1971-Kansas City 26, 49ers 17 (SF) 49ers vs. San Diego Chargers 1972-49ers 34, San Diego 3 (SF) 49ers vs. Houston Oilers 1970-49ers 30, Houston 20 (H) 49ers vs. Buffalo Bills 49ers vs. Oakland Raiders (W-1, L-1) 1972-Buffalo 27, 49ers 20 (B) 1970-49ers 38, Oakland 7 (O) 49ers vs. Miami Dolphins 1974—Oakland 35, 49ers 24 (SF) 1973-Miami 21, 49ers 13 **49ers vs. New England Patriots** 49ers vs. Cincinnati Bengals 1971-49ers 27, New England 10 (SF) 1974—Cincinnati 21, 49ers 3 (C) 49ers vs. New York Jets 1971-49ers 24, Jets 21 (NY)

49ER ALL-TIME STANDINGS

ALL-AMERICA CONFERENCE

	W	L	T	Pct.	Pts.	Opp. Pts.	Div. Stdg.
1946	9	5	0	.643	307	189	2nd
1947	8	4	2	.667	327	264	2nd
1948	12	2	0	.857	495	248	2nd
1949	9	3	0	.750	416	227	76
TOTALS	38	14	2	.731	1445	924	

^{*}AAC had round-robin schedule. San Francisco lost championship playoff to Cleveland, 21-7.

NATIONAL FOOTBALL LEAGUE

	w	L	T	Pct.	Pts.	Opp. Pts.	Div. Stdg.
1950	.3	9	0	.250	213	300	Tied 5th
1951	7	4	1	.636	255	205	Tied 2nd
1952	7	5	0	.583	285	221	3rd
1953	9	3	ŏ	.750	372	237	2nd
1954	9 7	4	1	.636	313	251	3rd
1955		9,455,486	Ô	.333	216	298	5th
1956		6	1	.455	233	284	3rd
1957	4 5 8	4	0	.667	260	264	†Tied 1st
1958	6		0	.500	257	324	4th
1959	0	5	0	.500	255		
		5 5	u 0	.583	200	237	Tied 3rd
1960		3	0	.583	208	205	Tied 2nd
1961	1	6 8	1	.538	346	272	5th
1962	6 2	- 8	0	.428	282	331	5th
1963	2	12	0	.143	198	391	7th
1964	4 7	10 6	0	.285	236	330	7th
1965		6	1	.538	421	402	4th
1966	6	6	2	.500	320	325	4th
1967	7	7	0	.500	273	337	3rd
1968	7	6	1	.538	303	310	3rd
1969	4	8	2	.333	277	319	4th
1970	10	3	1	.714	352	267	1st
1971	10 9 8 5	5	0	.643	300	216	1st
1972	8	5	1	.607	353	249	1st
1973	5	683550	0	.357	262	319	Tied 3rd
1974	6	8	0	.428	226	236	2nd
Totals	158	158	12	.500	7016	6930	
Address to an in	Mr. A. Town of make	- m D					

†49ers lost divisional playoff to Detroit, 31-27.



ALL-TIME NFL FINAL STANDINGS

1974 SEASON NATIONAL CONFERENCE

Eastern Division					1	Western Division
W	L	T	Pct.	Pts.	OP.	W L T Pct. Pts. OP
St. Louis 10	4	0	.714	285	218	Los Angeles 10 4 0 .714 263 181
Washington 10		0	.714	320	196	San Francisco 6 8 0 .429 226 236
Dallas 8		0	.571	297	235	New Orleans 5 9 0 .357 166 263
Philadelphia 7	7	0	.500	242	217	Atlanta 3 11 0 .214 111 271
N.Y. Giants 2	12	0	.143	195	299	190-97-6 - 190-97-6 - 190-97 - 190-97 - 190-97 - 190-97 - 190-97 - 190-97 - 190-97 - 190-97 - 190-97 - 190-97
Central Division						Divisional Playoffs
W	L	T	Pct.	Pts.	OP	Minnesota 30 ,St. Louis 14
Minnesota10	4	0	.714	310	195	Los Angeles 19, Washington 10
Detroit 7	7	0	.500	256	270	
Green Bay 6	8	0	.429	210	206	Conference Championship
Chicago 4	10	0	.286	152	279	Minnesota 14, Los Angeles 10
			AM	ERIC	AN	CONFERENCE
Eastern Division						Western Division
W	L	T	Pct.	Pts.	OP	W L T Pct. Pts. OP
Miami11	3	0	.786	327	216	Oakland 12 2 0 .857 355 228
*Buffalo 9	5	0	.643	264	244	Denver 7 6 1 .536 302 294
New England 7	7	0	.500	348	289	Kansas City 5 9 0 .357 233 293
N.Y. Jets 7	7	0	.500	279	300	San Diego 5 9 0 .357 212 285
Baltimore 2		0	.143	190	329	341 Diego 3 9 0 .337 212 283
Central Division						Divisional Playoffs
W	L	T	Pct.	Pts.	OP	Oakland 28, Miami 26
Pittsburgh10	3	1	.750	305	189	
Cincinnati 7	7	0	.500	283	259	Pittsburgh 32, Buffalo 14
Houston 7	7	0	.500	236	282	Conference Championship
Cleveland 4	10	0	.286	251	344	Pittsburgh 24, Oakland 13
						BOWL IX
	Pi	ttst	ourgh	(AFC) 16	, Minnesota (NFC) 6
			-			BOWL
818101-2 Pands				NF	C 17	AFC 10

"Wild Cards

1973 SEASON NATIONAL CONFERENCE

Eastern Division						Western Division
W	L	T	Pct.	Pts.	OP	W L T Pct. Pts. OP
Dallas10	4	0	.714	382	203	Los Angeles 12 2 0 .857 388 178
*Washington10	4	0	.714	325	198	Atlanta 9 5 0 .643 318 224
Philadelphia 5	8	1	.393	310	393	New Orleans 5 9 0 .357 163 312
St. Louis 4	9	1	.321	286	365	San Francisco 5 9 0 .357 262 319
N.Y. Giants 2	11	1	.179	226	362	Sair Francisco. 3 9 U .337 ZDZ 319
Central Division		7	001.0	000	777	Divisional Playoffs
W	L	T	Pct.	Pts.	OP	Minnesota 27, Washington 20
Minnesota12	2	0	.857	296	168	Dallas 27, Los Angeles 16
Detroit 6	7	1	464	271	247	Dallas 27, Los Aligeica 10
Green Bay 5	7	2	.429	202	259	Conference Championship
Chicago 3	11	0	.214	195	334	Minnesota 27, Dallas 10

AMERICAN CONFERENCE

Eastern Division W	L	T	Pct.	Pts.	OP	Western Division W L T Pct. Pts. OP
Miami12	2	0	.857	343	150	Oakland 9 4 1 .679 292 175
Buffalo 9	5	0	.643	259	230	Denver 7 5 2 .571 354 296
New England 5	9	0	.357	258	300	Kansas City 7 5 2 .571 231 192
Baltimore 4	10	0	.286	226	341	San Diego 2 11 1 .179 188 386
N.Y. Jets 4	10	0	.286	240	306	10.4 (7.4) and 2.45 of 10.00 of 10.0
Central Division			- 77.			BUILDING THE STATE OF
W	L	T	Pct.	Pts.	OP	Divisional Playoffs Ookland 33 Dittaburgh 14
Cincinnati10	4	0	714	286	231	Oakland 33, Pittsburgh 14
Pittsburgh10	4	0	.714	347	210	Miami 34, Cincinnati 16 Conference Championship
Cleveland 7	5	2	.571	234	255	Miami 27, Oakland 10
Houston 1	13	0	.071	199	447	*Wild Cards

SUPER BOWL VIII Miami (AFC) 24, Minnesota (NFC) 7

PRO BOWL AFC 15, NFC 13

1972 SEASON NATIONAL CONFERENCE

Eastern Division		-	24	40		Western Division
W	L	T	Pct.	Pts.	OP	W L T Pct. Pts. OP
Washington11	3	0	.786	336	218	San Francisco 8 5 1 .607 353 249
*Dallas10	4	0	.714	319	240	Atlanta 7 7 0 .500 269 274
N.Y. Giants 8	6	0	.571	331	247	Los Angeles 6 7 1 .465 291 286
St. Louis 4	9	1	,322	193	303	New Orleans 2 11 1 .179 215 361
Philadelphia 2	11	1	.179	145	352	
Central Division						Divisional Playoffs
W	L	T	Pct.	Pts.	OP	Dallas 30, San Francisco 28
Green Bay 10	4	0	.714	304	226	Washington 16, Green Bay 3
Detroit 8		1	.607	339	290	manington 20, diam bay o
Minnesota 7		0	.500	301	252	Conference Championship
Chicago 4		1	.322	225	275	Washington 26, Dallas 3
*Fourth qualifier fo	or pla	yoff	S.			
*Fourth qualifier fo	or pla	yoff	S.			

AMERICAN CONFERENCE

Eastern Division						Western Division					
W	L	T	Pct.	Pts.	OP	W	L	T	Pct.	Pts.	OP
Miami14	4 0	0	1.00	385	171	Oakland10	3	1	.750	365	248
N.Y. Jets 7	7	0	.500	367	324	Kansas City 8	6	0	.571	287	254
Baltimore 5	9	0	.357	235	252	Denver 5	9	0	.357	325	350
Buffalo 4	9	1	,286	257	377	San Diego 4	9	1	.322	264	344
New England 3	10	1	.214	192	446						
Central Division	93					Divisional Playoff	5				
W	L	T	Pct.	Pts.	OP	Pittsburgh 13, 0a	klan	d 7			
Pittsburgh11	3	0	.786	343	175	Miami 20. Clevela					
*Cleveland10	4	0	.714	268	249			307			
Cincinnati 8	6	0	.571	299	229	Conference Chan	pio	nshi	P		
Houston 1	13	0	.071	164	380	Miami 21, Pittsbu	rgh	17			
* Fourth qualifier fo	rpla	voffe	S.								

SUPER BOWL

Miami 14, Washington 7

ALL-TIME NFL FINAL STANDINGS 1971 SEASON

AMERICAN CONFERENCE

Eastern Division W	T	Т	Pct.	Pts.	OP	Western Division W L	Т	Pct.	Pts.	OP
Miami10	3	1	.769	315	174	Kansas City 10 3	1	.769	302	208
*Baltimore 10	4	0	.714	313	140	Oakland 8 4	2	.667	344	278
N. England 6	8	0	.429	238	325	San Diego 6 8	0	.429	311	341
N.Y. Jets 6	8	0	.429	212	299	Denver 4 9	1	.308	203	275
Buffalo 1	13	0	.071	184	394					
Central Division						Divisional Playoffs				
W	L	T	Pct.	Pts.	OP	Miami 27, Kansas City	124			
Cleveland 9	5	0	.643	285	273	Baltimore 20, Clevelar	nd 3			
Pittsburgh 6	8	0	.429	246	292					
Houston 4	9	1	.308	251	330	Conference Champion	ship	9		
Cincinnati 4	10	0	.286	284	265	Miami 21, Baltimore ()			
Fourth qualifier to	r ola	vot	5							

NATIONAL CONFERENCE

Eastern Division W	L	T	Pct.	Pts.	OP	Western Division W L T Pct. Pts.	0P
Dallas11	3	0	.786	406	222	San Francisco 9 5 0 .643 300 2	16
*Washington 9	4	1	.692	276	190	Los Angeles 8 5 1 .615 313 2	60
Philadelphia 6	7	1	.462	221	302	Atlanta 7 6 1 .538 274 2	77
St. Louis 4	9	1	.308	231	279	New Orleans 4 8 2 .333 266 3	47
N.Y. Giants 4	10	0	.286	228	362		
Central Division						Divisional Playoffs	
W	L	T	Pct.	Pts.	OP	Dallas 20. Minnesota 12	
Minnesota11	3	0	.786	245	139	San Francisco 24, Washington 20	
Detroit 7	6	1	.538	341	286	Can Translave 23, Tracking for 25	
Chicago 6	8	0	.429	185	276	Conference Championship	
Green Bay 4	8	2	.333	274	298	Dallas 14, San Francisco 3	

Fourth qualitier for playoffs.

SUPER BOWL

Dallas 24, Miami 3

1970 SEASON AMERICAN CONFERENCE

Eastern Division W	L	Т	Pct.	Pts.	OP	Western Division W L T Pct. Pts. OP	
Baltimore11	2	1	.846	321	234	Oakland 8 4 2 .667 300 293	
Miami10	4	0	.714	297	228	Kansas City 7 5 2 .583 272 244	
N.Y. Jets 4	10	0	.286	255	286	San Diego 5 6 3 .455 282 278	
The state of the s	10	1	.231	204	337	Denver 5 8 1 .357 253 264	
Boston 2	12	0	.143	149	361		
Central Division	-					Divisional Playoffs	
W	L	T	Pct.	Pts.	OP	Baltimore 17, Cincinnati 0	
Cincinnati 8	6	0	.571	312	255	Oakland 21, Miami 14	
Cleveland 7	7	0	.500	286	265	(3-10-41) 4(3-10-10-10-10-10-10-10-10-10-10-10-10-10-	
Pittsburgh 5	9	0	.357	210	272	Conference Championship	
Houston 3	10	1	.231	217	352	Baltimore 27, Oakland 17	

NATIONAL CONFERENCE

Eastern Division						Western Division
W	L	T	Pct.	Pts.	OP	W L T Pct. Pts. OP
Dallas 10	4	0	.714	299	221	San Francisco 10 3 1 .769 352 267
N.Y. Giants 9	5	0	.643	301	270	Los Angeles 9 4 1 .692 325 202
St. Louis 8	5	1	.615	325	228	Atlanta 4 8 2 .333 206 261
Washington 6	8	0	.429	297	314	New Orleans 2 11 1 .154 172 347
Philadelphia 3	10	1	.231	241	332	
Central Division						Divisional Playoffs
W	L	T	Pct.	Pts.	OP	Dallas 5, Detroit 0
Minnesota12	2	0	.857	335	143	San Francisco 17, Minnesota 14
Detroit 10	4	0	.714	347	202	can transfer 27, infinited at 2,
Chicago 6	8	0	.429	256	261	Conference Championship
Green Bay 6	8	0	.429	196	293	Dallas 17, San Francisco 10

SUPER BOWL

Baltimore 16, Dallas 13

1969 SEASON

EASTERN CONFERENCE

Capital Division

Century Division

AA.			LCr.	LIS.	UF		100		LCC.	LIS.	Ur	
Dallas11	2	1	.846	369	223	Cleveland10	3	1	.769	351	300	
Washington 7	5	2	.583	307	319	New York 6	8	0	.429	264	298	
New Orleans 5	9	0	.357	357	311	St. Louis 4	9	1	.308	314	389	
Philadelphia 4	9	1	.308	279	377	Pittsburgh 1	13	0	.071	218	404	
			W	EST	RN	CONFERENCE						
Coastal Division						Central Division						
W	L	T	Pct.	Pts.	OP	W	L	T	Pct.	Pts.	OP	
Los Angeles11	3	0	.785	320	243	Minnesota12	2	0	.857	379	133	
Baltimore 8	5	1	.615	279	268	Detroit 9	4	1	.692	259	188	
Atlanta 6	8	0	.429	276	268	Green Bay 8	6	0	.571	269	221	
San Francisco 4	8	2	.333	277	319	Chicago 1	13	0	.071	210	339	

NFL CHAMPIONSHIP

Minnesota 27, Cleveland 7

SUPER BOWL

Kansas City 23, Minnesota 7

NFL FINAL STANDINGS

1968 SEASON

EASTERN CONFERENCE			WESTERN CONFERENCE						
Capital Division		Points	Coastal Division Paints						
WLT	Pct.	For Against	W L T Pct. For Against						
Dallas12 2 0	.857	431 186	Baltimore						
New York 7 7 0	.500	294 325	Los Angeles10 3 1 .769 312 200						
Washington 5 9 0	.357	249 358	San Francisco 7 6 1 .538 303 310						
Philadelphia 2 12 0	.143	202 351	Atlanta 2 12 0 .143 170 389						
Century Division		Points	Central Division Points						
WLT	Pct.	For Against	W L T Pct. For Against						
Cleveland10 4 C	.714	394 273	Minnesota						
St. Louis 9 4 1	.692	325 289	Chicago 7 7 0 .500 250 333						
New Orleans 4 9 1	.308	246 327	Green Bay 6 7 1 .462 281 227						
Pittsburgh 2 11 1	.154	244 397	Detroit 4 8 2 .333 207 241						
Cleveland won Eastern Confere	nce Cham	pionship	Baltimore won Western Conference championship						
over Dallas, 31-20.			over Minnesota, 24-14.						
MEI	CHARD	IMMISHID CAME	Baltimore 24 Claustand 0						

AFL-NFL CHAMPIONSHIP GAME—Battimore 34, Cleveland O AFL-NFL CHAMPIONSHIP GAME—New York Jets 16, Baltimore 7

1967 SEASON

EASTERN CONFER	EN	CE				WESTERN CONFE	REI	ACF			
Capital Division		7.1		Po	ints	Coastal Division		Points			
W	L	T	Pct.	For	Against	W		T	Pct.	For	Against
*Dallas 9	5	0	.643	342	268	Los Angeles11	1	2	.917	398	196
Philadelphia 6	7	1	.462	351	409	Baltimore11	1	2	.917	394	198
Washington 5	6	3	.455	347	353	San Francisco 7	7	0	.500	273	337
New Orleans 3 3	11	O	.214	233	379	Atlanta 1	12	1	.077	175	422
Century Division				Pol	ints	Central Division				Poi	nts
W	L	T	Pct.	For	Against	W	L	T	Pct.	For	Against
Cleveland 9	5	0	.643	334		tGreen Bay 9	4	1	.692	332	209
New York 7	7	0	.500	369	379	Chicago	6	1	.538	239	218
St. Louis 6	7	1	.462	333	356	Detroit 5	7	2	.417	260	259
Pittsburgh 4	9	1	.308	281	320	Minnesola		3	.273	233	294
*Dallas won Eastern Con 52-14, over Cleveland.						†Green Bay won Wester 28-7, over Los Angele	S.	infer	ence ch	ampio	nship,
	1	VFL	CHAM	PIONS	SHIP GAM	E-Green Bay 21, Dallas	17				
Δ	\FL	-NE	L CHA	MPION	USHIP GA	ME—Green Bay 33. Oakla	nd]	4			

AFL-NFL CHAMPIONSHIP GAME—Green Bay 33, Dakland 14
PLAYOFF BOWL—Los Angeles 30, Cleveland 6 PRO BOWL—West 38, East 20

1966 SEASON

EASTERN CONFER	EN	CE				WESTERN CONFE	REN	1CE					
				Po	ints	nts					Points		
W	L	T	Pct.	For	Against	W	L	T	Pct.	For	Against		
Dallas10	3	1	.769	445	239	Green Bay12	2	0	.857	335	163		
Cleveland 9	5	0	.643	403	259	Baltimore 9	5	0	.643	314	226		
Philadelphia 9	5	0	.643	326	340	Los Angeles 8	6	0	.571	289	212		
St. Louis 8	5	1	.615	264	265	San Francisco 6	6	2	.500	320	325		
Washington 7	7	0	,500	351	355	Chicago 5	7	2	.417	234	272		
Pittsburgh 5	8	1	.385	316	347	Detroit 4	9	1	.308	206	317		
Atlanta3	11	0	.214	204	437	Minnesota 4	9	1	.308	292	304		

New York 112 0 .077 263 501 Milliage Bay 34, Dallas 27
FIRST NFL-AFL CHAMPIONSHP GAME—Green Bay 34, Dallas 27
FIRST NFL-AFL CHAMPIONSHIP GAME—Green Bay 35, Kansas City 10
PLAYOFF BOWL—Baltimore 20, Philadelphia 14 PRO BOWL—East 20, West 10

1965 SEASON

EASTERN CONFERENCE WESTERN CONFERENCE Points Points. Pct. For Against Pct. For Against 786 Cleveland11 3 363 325 Green Bay. 10 .769 0 316 224 7 500 325 280 Baltimore769 389 284 Dallas 7 0 Chicago 9 New York 500 270 338 .643 409 275 Washington 6 8 0 Philadelphia 5 9 0 St. Louis 5 9 0 Pittsburgh 2 12 0 San Francisco...... 538 429 257 301 1 421 402 357 363 359 Minnesota 383 403 257 ,357 296 309 Detroit 462 295 Pittsburgh 2 12 0 143 202 397 Los Angeles 4 10 0 Green Bay defeated Baltimore, 13-10, in conference playoff (Sudden Death—13.39), CHAMPIONSHIP GAME—Green Bay 23, Cleveland 12 .286 269

PLAYOFF BOWL—Baltimore 35, Dallas 3 PRO BOWL—East 36, West 7

1964 SEASON

	1707	LASO11
EASTERN CONFERENCE	160.00	WESTERN CONFERENCE
Cleveland	Points Pct. For Against 769 415 293 750 357 331 429 312 313 429 307 305 385 250 289 357 253 315 167 241 399 MPIONSHIP GAME— uis 24, Green Bay 17	Points P
	1963 5	EASON
New York	Points Pct. For Against .786 448 280	WESTERN CONFERENCE W L T Pct. For Against Chicago
Cleveland	.714 343 262 .643 341 283 .636 321 295 .286 305 378 .214 279 398 .167 242 381 CHAMPIONSHIP GAN by 40, Cleveland 23	Green Bay
	1962 5	EASON
New York		WESTERN CONFERENCE W. L. T. Pct. For Against Green Bay 12 1 0 929 415 148 Detroit 11 3 0 .786 315 177 Chicago 9 5 0 .643 321 287 BaltImore 7 7 0 .500 293 288 San Francisco 6 8 0 .429 282 331 Minnesota 2 11 1 .154 254 410 Lox Angeles 1 12 1 .077 220 334 IE—Green Bay 16, New York 7 PRO BOWL—East 30, West 20
	1961 5	EASON
EASTERN CONFERENCE W. L. T.	Points Points 7,69 368 220 7,714 361 297 6,15 319 270 5,00 279 267 429 295 287 308 236 380 0,77 174 39 AMPIONSHIP GAME— PLAYOFF BOWL—Detr	WESTERN CONFERENCE W. L. T. Pct. For Against Onto The Conference of the Conference o

1960 SEASON

EASTERN CONFER	EN	CE		P	pints	WESTERN CONFERENCE				Points			
W.	L	T.	Pct.	For	Agains	W	1	. 1	. Pct.	For	Against		
Philadelphia 10	2	0	.833	321	246	Green Bay 8	1	4 (.666	332	209		
Cleveland 8	3	1	.727	362	217	San Francisco 7	1	5 0	.583	208	205		
New York 6	4	2	.600	271	261	Detroit 7		5 (.583	239	212		
St. Louis	5	1	545	288	230	Baltimore 6	-	6 0	.500	288	234		
Pittsburgh 5	6	1	454	247	275	Chicago 5	- 4	6 3	.454	194	299		
Washington 1	9	2	.100	178	309	Los Angeles 4		7)	.363	265	297		
.,						Dallas 0	1	1 1	.000	177	369		

CHAMPIONSHIP GAME—Philadelphia 17, Green Bay 13 PLAYOFF BOWL—Detroit 17, Cleveland 16

1959 SEASON

1958 SEASON

EASTERN CONFERENCE					Po	ints	WESTERN CONFERENCE Points
	W.	L	T.	Pct.	For	Against	W. L. T. Pct. For Agains
Cleveland	9	3	0	.750	302	217	Baltimore 9 3 0 .750 381 203
New York	9	3	0	.750	246	183	Chicago Bears 8 4 0 .667 298 230
Pittsburgh		4	1	.636	261	230	Los Angeles 8 4 0 .667 344 278
Washington	4	7	1	.364	214	268	San Francisco 6 6 0 .500 257 324
Chicago Cardinals	2	9	1	.182	261	356	Detroit 4 7 1 364 261 276
Philadelphia	2	9	1	.182	235	306	Green Bay 1 10 1 .091 193 382
Play-Off Game-	-Ne	w V	ork	10. Cla	velano	10	

CHAMPIONSHIP GAME—Baltimore 23, New York 17

1957 SEASON

EASTERN CONFERENCE	Points	WESTERN CONFERENCE	Points		
W. L. T. Pct.	For Against	W. L. T. Pct.	For Against		
Cleveland 9 2 1 .818	269 172	Detroit 8 4 0 .667	251 231		
New York 7 5 0 .583	254 211	San Francisco 8 4 0 .667	260 264		
Pittsburgh 6 6 0 .500	161 178	Baltimore 7 5 0 .583	303 235		
Washington 5 6 1 .455	251 230	Los Angeles 6 6 0 ,500	307 278		
Philadelphia 4 B 0 .333	173 230	Chicago Bears 5 7 0 .417	203 211		
Chicago Cardinals 3 9 0 .250	200 299	Green Bay 3 9 0 .250	218 311		
THE RESERVE OF THE PARTY OF THE		Play-Off Game-Betroit 31 San Er	rancisco 27		

CHAMPIONSHIP GAME—Detroit 59, Cleveland 14

1956 SEASON

EASTERN CONFERENCE	Points	WESTERN CONFERENCE	Points			
New York 8 3 1 727 Chicago Cardinals 7 5 0 583 Washington 6 6 0 500 Cleveland 5 7 0 417	For Against	W. L. T. Pct. Chicago Bears 9 2 1 .818 Detroit 9 3 0 .750 San Francisco 5 6 1 .455 Baltimore 5 7 0 .417	For Against 363 246 300 188 233 284 270 321			
Pittsburgh 5 7 0 .417 Philadelphia 3 8 1 .273	217 250 143 215	Green Bay	264 342 291 307			
CHAMPIO	SHIP GAME-Ne	w York 47. Chicago Bears 7				

1955 SEASON

EASTERN CONFERENCE	Points	WESTERN CONFERENCE	Points		
W. L. T. Pct.	For Against	W. L. T. Pct.	For Against		
Cleveland 9 2 1 .818	349 218	Los Angeles 8 3 1 .727	260 231		
Washington 8 4 0 .667	246 222	Chicago Bears 8 4 0 .667	294 251		
New York 6 5 1 .545	267 223	Green Bay 6 6 0 .500	258 276		
Chicago Cardinals 4 7 1 .364	224 252	Baltimore 5 6 1 .455	214 239		
Philadelphia 4 7 1 .364	248 231	San Francisco 4 8 0 .333	216 298		
Pittsburgh 4 8 0 .333	195 285	Detroit 3 9 0 .250	230 275		
CHAMPIONS	IP GAME-Cleve	land 38, Los Angeles Rams 14			

1954 SEASON

EASTERN CONFERENCE					P	oints	WESTERN CONFERENCE				Points			
	W.	L.	Τ.	Pct.	For	Against.	W.	L.	T.	Pct.	For	Against		
Cleveland	9	3	0	.750	336	162	Detroit 9	2	1	.818	337	189		
Philadelphia	7	4	1	.636	284	230	Chicago Bears 8	4	0	.667	301	279		
New York	7	5	0	.583	293	184	San Francisco 7	4	1	.636	313	251		
Pittsburgh	5	7	0	.417	219	263	Los Angeles	5	1	.545	314	285		
Washington	3	9	0	.250	207	432	Green Bay 4	8	0	.333	234	251		
Chicago Cardinals	2	10	0	.167	183	347	Baltimore 3	9	0	.250	131	279		

1953 SEASON

E	Points	WESTERN CONFERENCE	Points
T. Pct.	For Against	W. L. T. Pct.	For Against
			271 205
1 .636	352 215	San Francisco 9 3 0 .750	372 237
1 .545	208 215	Los Angeles 8 3 1 .727	366 236
0 .500	211 263	Chicago Bears 3 8 1 .273	218 262
0 .250	179 277	Baltimore 3 9 0 .250	182 350
1 .091	190 337	Green Bay	200 338
	0 .917 1 .636 1 .545 0 .500 0 .250 1 .091	T. Pct. For Against 0 .917 348 162 1 .636 352 215 1 .545 208 215 0 .500 211 263 0 .250 179 277 1 .091 190 337	T. Pct. For Against W. L. T. Pct. 0 .917 348 162 Detroit 10 2 0 .833 1 .545 208 215 San Francisco 9 3 0 .750 1 .545 208 215 Los Angeles 8 3 1 .727 0 .500 211 263 Chicago Bears 3 8 1 .273 0 .250 179 277 Baltimore 3 9 0 .250

1952 SEASON

EASTERN CON	FER	EN	CE		P	oints	WESTERN CONFERENCE Points	
	W.	L	T.	Pct.	For	Against	W. L. T. Pct. For Aga	inst
Cleveland		4	0	.667	310	213	Detroit 9 3 0 .750 344 19	2
Philadelphia	7	5	0	.583	252	271	Los Angeles 9 3 0 .750 349 23	4
New York		5	0	.583	234	231	San Francisco 7 5 0 .583 285 22	1
Pittsburgh	5	7	0	.416	300	273	Green Bay 6 6 0 .500 295 31	2
Chicago Cardinals		8	0	.333	172	221	Chicago Bears 5 7 0 .416 245 32	6
Washington	4	8	0	.333	240	287	Dallas	7
						7	Play-Off Game-Detroit 31, Los Angeles 21	

CHAMPIONSHIP GAME—Cleveland 7, Detroit 17

1951 SEASON

EASTERN CONFER	EN	CE		P	oints	WESTERN CONFERENCE	Points
W.	L.	T.	Pct.	For	Against	W. L. T. Pct.	For Agains
Cleveland11	1	0	.917	331	152	Los Angeles 8 4 0 .667	392 261
N.Y. Giants 9	2	1	.818	254	161	San Francisco 7 4 1 .636	225 205
Washington 5	7	0	.417	183	296	Detroit 7 4 1 .636	336 259
Pittsburgh 4	7	1	364	183	235	Chicago Bears 7 5 0 .583	286 282
Philadelphia 4	8	0	.333	234	264	Green Bay 3 9 0 .250	254 375
Chicago Cardinals 3	9	0	,250	210	287	N.Y. Yanks 1 9 2 .100	241 382
		CHA	MPION	SHIP	GAME-	Cleveland 17, Los Angeles 24	

1950 SEASON

EASTERN CONFEREN	CE		Po	ints	WESTERN CONFERENCE Point	ts
W. L.	T.	Pct.	For	Against	W. L. T. Pct. For A	gainst
Cleveland10 2	0 .	.833	310	144	Los Angeles 9 3 0 .750 466 :	309
N.Y. Giants 10 2	0 .	833	268	150	Chicago Bears 9 3 0 .750 279	207
Philadelphia 6 6	0 .	.500	254	141		367
Pittsburgh 6 6	0 .	.500	180	195	Detroit 6 6 0 .500 321 7	285
Chicago Cardinals 5 7	0 .	417	233	287	Green Bay	406
Washington 3 9	0 .	.250	232	326	San Francisco 3 9 0 .250 213 ;	300
Play-Off Game—Clevela	ind 8,	N.Y. (Giant	53	Baltimore 1 11 0 .083 213	462
					Play-Off Came_l or Annales 24 Chicago Real	e 14

HAMPIONSHIP GAME—Gleveland 30, Los Angeles 28

NINER NOTES

Morabito Fund

The San Francisco 49ers are one of the few organizations in professional sport to fund annual scholarship grants for high school and junior college students. The Morabito Fund, named in memory of the club's founder, provides \$25,000 annually to San Francisco Bay Area students hopeful of attending Bay Area colleges and universities. They are not athletic grants, but are awarded to a student upon recommendation and application based upon the applicant's academic promise. Since its inception in 1968, the fund has averaged 90 grants a year.

Mayor's Youth Bowl

The San Francisco 49ers and The City of San Francisco annually work together in funding many of The City's youth-oriented programs. Each year one of the 49ers' home pre-season games is designated "The Mayor's Youth Bowl," and one-third of the net proceeds from that game are directed toward operating young people's programs in The City. In the two years of its existence, "The Mayor's Youth Bowl" has contributed more than \$200,000 to the youth programs.

"Name" Backfields

The San Francisco 49ers have been known for their "name" backfields. From 1954 through 1956 it was "The Million Dollar Backfield" of Y. A. Tittle. Joe Perry, Hugh McElhenny and John Henry Johnson. Then, in 1960, came "The Alphabet Backfield" of Y. A. Tittle, J. D. Smith, R. C. Owens and C. R. Roberts.

Hall of Fame

Three members of San Francisco's "Million Dollar Backfield" of the mid-1950's are enshrined in Pro Football's Hall of Fame. They are Y. A. Tittle, Joe Perry and Hugh McElhenny. Another member of that same team, tackle Leo Nomellini, is also a member of the Hall of Fame.

Nomellini

Former San Francisco 49er tackle Leo "The Lion" Nomellini is a member of Pro Football's Hall of Fame, but he also has another distinction. He is the only player ever to make All-Pro both on offense and defense since two-platoon all-stars have been selected. Nomellini was an All-Pro choice on offense in 1951 and 1952, then switched to defense and was an All-Pro selection in 1953, 1954, 1957 and 1959 as a defender. Leo also played in 10 Pro Bowl games, two on offense, eight on defense.

Retired Jerseys

The San Francisco 49ers have retired five jerseys—Joe Perry's No. 34. Hugh McElhenny's No. 39, Leo Nomellini's No. 73, and, after the 1973 season, John Brodie's No. 12 and Charlie Krueger's No. 70. Krueger's jersey will be officially retired at the 49ers' first regular-season home game in 1974 against Cincinnati. Nomellini will make the presentation at "Charlie Krueger Day" in Candlestick Park.

MORE NOTES NEL BONUS CHOICES

1947—Chicago Bears: Bob Fenimore, Oklahoma A. & M.; 1948—Washington: Harry Gilmer, Alabama; 1949—Philadelphia: Chuck Bednarik, Pennsylvania; 1950—Detroit: Leon Hart, Notre Dame; 1951—New York Giants: Kyle Rote, S.M.U.; 1952—Los Angeles: Billy Wade, Vanderbilt; 1953—San Francisco: Harry Babcock, Georgia; 1954—Cleveland: Bobby Garrett, Stanford; 1955—Baltimore: George Shaw, Oregon; 1956—Pittsburgh: Gary Glick, Colorado A. & M.; 1957—Green Bay: Paul Hornung, Notre Dame; 1958—Chicago Cardinals; King Hill, Rice. Discontinued.

49er First Draft Choices - (1950-74)

1950- Leo Nomellini, tackle, Minnesota 1963- Kermit Alexander, UCLA 1951-1Y, A. Tittle, quarterback, LSU 1964- Dave Parks, Texas Tech 1952- Hugh McElhenny, halfback, Wash, 1965- Ken Willard, North Carolina George Donnelly, Illinois 1953- Tom Stolhandske, end. Texas 1966- Stan Hindman, Mississippi 1954- Bernie Falony, quarterback, Maryland 1967-FSteve Spurrier, Florida 1955- Dick Moegle, halfback, Rice Institute Cas Banaszek, Northwestern 1956- Earl Morrall, quarterback, Mich. State 1968- Forrest Blue, Auburn 1957- John Brodie, quarterback, Stanford 1969-STed Kwalick, Penn State 1958-2Jim Pace, halfback, Michigan Gene Washington, Stanford Charlie Krueger, tackle, Texas A&M Cedrick Hardman, North Texas St. Bruce Taylor, Boston Univ. Dave Baker, halfback, Oklahoma 3Dan James, center, Ohio State 1971- Tim Anderson, Ohio State 1960- Monty Stickles, end, Notre Dame 1972- Terry Beasley, Auburn 1973- Mike Holmes, Texas Southern 1961—4Jim Johnson, halfback, UCLA 5Bernie Casey, fullback, Bowling Green 1974-Wilbur Jackson, Alabama Bill Kilmer, quarterback, UCLA 10Bill Sandifer, UCLA 1975-Timmy Webb, Mississippi State 1962- Lance Alworth, Arkansas

¹Tittle played for Baltimore in 1948-49-50. Players of the defunct Colt franchise were placed in NFL draft pool for 1951.

2Pace was first round choice from Pittsburgh (Morrall trade).

49er COACHES' OVER-ALL RECORDS

W	L	T	W	L	T
Lawrence T. (Buck) Shaw 71 Nine Seasons (1946–54)	39	4	Howard W. (Red) Hickey	27	1
Norman P. (Red) Strader 4 One Season (1955)	8	0	Jack Christiansen		2
Frank C. Albert	16	1	Richard C. Nolan	14	5

³ James was first round choice from Pittsburgh (Morrall trade).

^{*}Johnson was first round choice from Pittsburgh (Moegle trade).

⁵ Casey was first round choice from Baltimore (Mackey trade).

Donnelly was first round choice from Cleveland (Connolly trade).

^{*}Spurrier was first round choice from Atlanta (Casey, Norton, Wilson trade).

⁸Kwalick was first round choice from New Orleans (Parks trade).

Taylor was first round choice from Washington (Rock trade).

¹⁰ Sandifer was first round choice from New England (Windsor trade)

1975 NFL REGULAR SEASON SCHEDULE

1975 NFL REGULAR	
(All Times	(Fourth Weekend)
SUNDAY, SEPTEMBER 21	SUNDAY, OCTOBER 12
1. Atlanta at St. Louis 1:00	40. Atlanta at San Francisco 1:00
2. Baltimore at Chicago	41. Buffalo at Baltimore2:00
3. Cleveland at Cincinnati 1:00	42. Chicago at Detroit . 1:00 43. Dallas at New York Giants 1:00
4. Detroit at Green Bay	44. Denver at Pittsburgh
5. Houston at New England 1:00	45. Green Bay at New Orleans 1:00
6. Kansas City at Denver	45. Gleen Day at New Orleans 1:00
7. Los Angeles at Dallas 3:00	46. Houston at Cleveland . 1:00 47. Kansas City at Oakland . 1:00
8. New Orleans at Washington 1:00	48. Los Angeles at San Diego1:00
9. New York Giants at Philadelphia 1:00 10. New York Jets at Buffalo 1:00	49. New England at Cincinnati 1:00
11, Pittsburgh at San Diego 1:00	50. New York Jets at Minnesota 1:00
I2. San Francisco at Minnesota 1:00	51. Philadelphia at Miami
	MONDAY, OCTOBER 13
MONDAY, SEPTEMBER 22 13. Oakland at Miami 9:00	
	(Fifth Weekend)
[Second Weekend]	SUNDAY, OCTOBER 19
SUNDAY, SEPTEMBER 28	53. Atlanta at Los Angeles 1:00
14. Dullaid at Phispuren 4.00	54. Baltimore at New England
15. Cincinnati at New Orelans 1:00	55. Chicago at Pittsburgh 1:00
16. Detroit at Atlanta	56. Cleveland at Denver
17. Los Angeles at San Francisco 1:00	57. Detroit at Minnesota 3:00
18. Miami at New England 1:00	58. Green Bay at Dallas 1:00
19. Minnesota at Cleveland 1:00	59. Kansas City at San Diego 1:00
20. New York Giants at Washington1:00	60. Miami at New York Jets 1:00
21. New York Jets at Kansas City	61. New Orleans at San Francisco 1:00
22. Oakland at Baltimore	62. Oakland at Cincinnati 4:00
23. Philadelphia at Chicago 1:00	62. Oakland at Cincinnati 4:00 63. Philadelphia at St. Louis 1:00
24. St. Louis at Dallas 1.00	64. Washington at Houston 1:00
25. San Diego at Houston 1:00	MONDAY, OCTOBER 20
MONDAY, SEPTEMBER 29	65. New York Giants at Buffalo 9:00
26. Green Bay at Denver	(Sixth Weekend)
(Third Weekend)	SATURDAY, OCTOBER 26
SUNDAY, OCTOBER 5	66. St Louis at New York Giants1:00
27. Baltimore at Los Angeles 1:00	SUNDAY, OCTOBER 26
28. Chicago at Minnesota 1:00	67. Baltimore at New York Jets 1:00
29. Cincinnati at Houston 1:00	68. Cincinnati at Atlanta 1:00
30. Denver at Buffalo	69. Dallas at Philadelphia 1:00
31. Miami at Green Bay 1:00	70. Denver at Kansas City1:00
32. New Orleans at Atlanta 1:00	71. Detroit at Houston1:00
33. New England at New York Jets1:00	72. Miami at Buffalo4:00
34. New York Giants at St. Louis 1:00	73. New Orleans at Los Angeles1:00
35. Oakland at San Diego 1:00	74. Pittsburgh at Green Bay1:00
36. Pittsburgh at Cleveland 1:00	75. San Diego at Oakland
37. San Francisco at Kensas City 1:00 38. Washington at Philadelphia 4:00	76. San Francisco at New England 1:00
	77. Washington at Cleveland
MONDAY, OCTOBER 6 39. Dallas at Detroit 9:00	MONDAY, OCTOBER 27 78. Minnesota at Chicago 8:00

(Seventh Weekend) SATURDAY NOVEMBER 1	(Tenth Weekend) SUNDAY, NOVEMBER 23
79. San Diego at New York Giants1:00	118. Baltimore at Miami
75. Sall Diego at New York dialits1100	119. Chicago at Los Angeles
SUNDAY, NOVEMBER 2	120. Cincinnati at Cleveland
80. Atlanta at New Orleans1:00	121. Denver at Atlanta
81. Buffalo at New York Jets1:00	122. Detroit at Kansas City1:00
82. Cleveland at Baltimore2:00	123. New England at Buffalo
83. Dallas at Washington4:00	124. New York Giants at Green Bay 1:00
84. Detroit at San Francisco1:00	125. Oakland at Washington4:00
85. Houston at Kansas City1:00	126. Philadelphia at Dallas1:00
86. Miami at Chicago 1:00	127. St. Louis at New York Jets 1:00
87. Minnesota at Green Bay	128. San Diego at Minnesota
88. New England at St. Louis 1:00	129. San Francisco at New Orleans 1:00
89. Oakland at Denver 2:00	MONDAY, NOVEMBER 24
90. Pittsburgh at Cincinnati	130. Pittsburgh at Houston 8:00
MONDAY, NOVEMBER 3	[Eleventh Weekend]
91. Los Angeles at Philadelphia9:00	THURSDAY, NOVEMBER 27
(Eighth Weekend)	131. Los Angeles at Detroit
SUNDAY, NOVEMBER 9	132. Buífalo at St. Louis 2:30
92. Atlanta at Minnesota 1:00	
93. Baltimore at Bulfalo1:00	SUNDAY, NOVEMBER 30
94. Cincinnati at Denver2:00	133. Atlanta at Oakland1:00
95. Cleveland at Detroit1:00	134. Chicago at Green Bay 1:00
96. Green Bay at Chicago 1:00	135. Houston at Cincinnati
97. Houston at Pittsburgh	136. Kansas City at Baltimore
98. New England at San Diego 1:00	137. Minnesota at Washington 4:00
99. New Orleans at Oakland 1:00 100. New York Jets at Miami 4:00	138. New Orleans at Cleveland
101. St. Louis at Philadelphia 1:00	139. New York Giants at Dallas
102. San Francisco at Los Angles1:00	141. San Diego at Denver2:00
103. Washington at New York Giants 1:00	142. San Francisco at Philadelphia1:00
MONDAY, NOVEMBER 10	MONDAY, DECEMBER 1
104, Kansas City at Dallas8:00	143. New England at Miami9:00
(Ninth Weekend)	(Twelfth Weekend)
SUNDAY NOVEMBER 16	SUNDAY, DECEMBER 7
105. Chicago at San Francisco1:00	144. Baltimore at New York Giants 1:00
106. Cleveland at Oakland 1:00	145. Buffalo at Miami 4:00
107. Dallas at New England1:00	146. Cincinnati at Philadelphia
108. Denver at San Diego1:00	147. Cleveland at Pittsburgh 1:00
109. Green Bay at Detroit1:00	148. Dallas at St. Louis
110. Kansas City at Pittsburgh 1:00	149. Detroit at Chicago
111. Los Angeles at Atlanta	150. Green Bay at Minnesota1:00
112. Miami at Houston 1:00	151. Houston at San Francisco
113, Minnesota at New Orleans1:00	152. Los Angeles at New Orleans
114. New York Jets at Baltimore 2:00	153: New York Jets at New England1:00
115. Philadelphia at New York Giants 1:00	154. San Diego at Kansas City
116. Washington at St. Louis	155. Washington at Atlanta
MONDAY, NOVEMBER 17	MONDAY, DECEMBER 8
117. Buffalo at Cincinnati9:00	156. Denver at Oakland6;00

I I hirteenth Weekendi	Trourteenin Weekendi
SATURDAY, DECEMBER 13	SATURDAY, DECEMBER 20
157. Cincinnati at Pittsburgh	170. Minnesota at Buffalo
SUNDAY, DECEMBER 14	172. Fittsburgh at Los Angeles 6.00
그리고 있으면 하는 사람이 하나가 있는 사람들이 되었다. 그 그녀는 아들이 없다고 있다고 있다.	
159. Buffalo at New England	Colored to December 2
161. Houston at Oakland	SUNDAY DECEMBER 21
162. Kansas City at Cleveland 1:00	173. Atlanta at Green Bay 1:00
163. Miami at Baltimore 2:00	174. Chicago at New Orleans 1:00
164. Minnesota at Detroit	175. Cleveland at Houston 1:00
165. New Orleans at New York Giants 1:00	176. Dallas at New York Jets
166. Philadelphia at Denver	177. New England at Baltimore 2:00
167. St. Louis at Chicago	178. New York Giants at San Francisco1:00
168. San Francisco at Atlanta1:00	179. Oakland at Kansas City
	180. Philadelphia at Washington 1:00
MONDAY, DECEMBER 15	181. St. Louis at Detroit1:00
169. New York Jets at San Diego6:00	182. San Diego at Cincinnati
(Sunday unless not	RENCE GAMES AT A GLANCE red; all times local) Nov. 2—Miami at Chicago
Sept. 21—Baltimore at Chicago	New England at St. Louis 1 p.m
Sept. 28—Cincinnati at New Orleans n.m. Minnesota at Gleveland p.m.	Nov. 9—Cleveland at Detroit
Sept. 29—(Monday) Green Bay at Denver	Nov. 10—(Monday) Kansas City at Dallas
Oct. 5—Baltimore at Los Angeles1 p.m. Miami at Green Bay	Nov. 16-Dallas at New England 1 p.m.
San Francisco at Kansas City	Nov. 23—Denver at Atlanta 1 p.m Detroit at Kansas City 1 p.m
Oct. 12—Los Angeles at San Diego1 p.m. New York Jets at Minnesota. 1 p.m.	Oakland at Washington4 p.m San Diego at Minnesota1 p.m St. Louis at New York Jets1 p.m
Philadelphia at Miami4 p.m. Oct. 19—Chicago at Pittsburgh1 p.m.	Nov. 27-(Thanksgiving) Buffalo at
Oct. 19—Chicago at Pittsburgh 1 p.m. Washington at Houston 1 p.m.	St. Louis2:30 p.m
Oct. 20—(Monday) New York Giants at Buffalo 9 p.m.	Nov. 30—Atlanta at Oakland
	Dec. 7—Baltimore at
Oct. 26—Cincinnati at Affanta 1 p.m. Detroit at Houston 1 p.m.	New York Giants1 p.m Cincinnati at Philadelphia1 p.m
Pittsburgh at Green Bay1 p.m.	Houston at San Francisco 1 p.m
San Francisco at	Dec. 14-Philadelphia at Denver2 p.m
New England	Dec. 20—(Saturday) Minnesota at
	Buffalo12:30 p.m Pittsburgh at Los Angeles6 p.m
Nov. 1—San Diego at New York Giants	Dec. 21-Dallas at New York Jets1 p.m.
	The state of the s
MONDAY NIGHT GA	MES AT A GLANCE
(Fourteenth game of ABC nationally televise Saturday night, Dec. 2	ed series will be Pittsburgh at Las Angeles
Sept. 22—Oakland at Miami	Nov. 10-Kansas City at Dallas8 p.m.
Sept. 29—Green Bay at Denver7 p.m.	Nov. 17-Buffalo at Cincinnati9 p.m.
Oct. 6—Dallas at Detroit 9 p.m.	Nov. 24-Pittsburgh at Houston
Oct. 13—St. Louis at Washington9 p.m.	Dec. 1—New England at Miami9 p.m.
Oct. 20-New York Giants at Buffalo9 p.m.	Dec B-Denver at Oakland Com

(Thirteenth Weekend)

(Fourteenth Weekend)

 Dec. B-Denver at Oakland

Dec. 15-New York Jets at San Diego 6 p.m.

NATIONALLY TELEVISED GAMES

(Regular Season)

Monday, Sept. 22-Oakland at Miami (night, ABC)

Monday, Sept. 29-Green Bay at Denver (night, ABC)

Monday, Oct. 6-Dallas at Detroit (night, ABC)

Monday, Oct. 13-St. Louis at Washington (night, ABC)

Monday, Oct. 20-New York Giants at Buffalo (night, ABC)

Monday, Oct. 27-Minnesota at Chicago (night, ABC)

Monday, Nov. 3-Los Angeles at Philadelphia (night, ABC)

Monday, Nov. 10-Kansas City at Dallas (night, ABC) Monday, Nov. 17-Buffalo at Cincinnati (night, ABC)

Monday, Nov. 24-Pittsburgh at Houston (night, ABC)

Thursday, Nov. 27-(Thanksgiving)-Los Angeles at Detroit (day, CBS)

-Buffalo at St. Louis (day, NBC) Monday, Dec. I-New England at Miami (night, ABC)

Monday, Dec. 8-Denver at Oakland (night, ABC)

Saturday, Dec. 13-Cincinnati at Pittsburgh (day, NBC) -Washington at Dallas (day, CBS)

Monday, Dec. 15-New York Jets at San Diego (night, ABC).

Saturday, Dec. 20-Minnesota al Bulfalo ((day, CBS) -Denver at Miami (day, NBC)

-Pittsburgh at Los Angeles (night, ABC)

POST SEASON

Saturday, Dec. 27-AFC and NFC Divisional Playoffs (NBC and CBS)

Sunday, Dec. 28-AFC and NFC Divisional Playoffs (NBC and CBS)

Sunday, Jan. 4—1976—AFC Championship Game (NBC)
—NFC Championship Game (CBS)

Sunday, Jan. 18, 1976-Super Bowl X at Miami (CBS)

Monday, Jan. 26, 1976-AFC-NFC Pro Bowl at New Orleans (night, ABC).

TV DOUBLEHEADERS GAMES

IThe following Sunday games are scheduled to be seen in many market areas as part of television doubleheaders1:

Sept. 21-Los Angeles at Dallas (CBS)

Sept. 28-Buffalo at Pittsburgh (NBC)

Oct. 5-Washington at Philadelphia (CBS)

Oct. 12-Philadelphia at Miami (CBS)

19-Detroit at Minnesota (CBS) Oakland at Cincinnati (NBC)

Oct. 26-Miami at Buffalo (NBC)

Nov. 2-Dallas at Washington (CBS)

Nov. 9-New York Jets at Miami (NBC)

Nov. 16-Washington at St. Louis (NBC)

Nov. 23-Oakland at Washington (NBC)

30-Minnesota at Washington (CBS) Nov.

Dec. 7-Buffalo at Miami (NBC)

Dec. 14-Minnesota at Detroit (CBS)

Dec. 21-Oakland at Kansas City (NBC)

49ER RADIO



LON SIMMONS



GORDY SOLTAU

Veteran Sportscaster Lon Simmons and former outstanding pass receiver Gordy Soltau form the radio broadcasting team for the 49ers, originating from KSFO, San Francisco, and serving an 18-station Golden West Network. Simmons does the play-by-play and Soltau does the analysis. Stu Smith is producer of the broadcasts. Golden West Network stations are KFBK, Sacramento; KMJ, Fresno; KBEE, Modesto; KOH, Reno; KVCV, Redding, KINS, Eureka; KSHL, Chico; KIDD, Monterey; KWSD, Mt. Shasta; KSYC, Yreka; KUKI, Ukiah; KDAC, Ft. Bragg; KHVH, Honolulu; KFSL, Klamath Falls; KTMT, Medford; KOIN, Portland; KVML, Sonora; and KVI, Seattle.

49ERS ON TELEVISION

Four of the six 49er pre-season games will be televised to the Bay Area via KBHK-TV, Channel 44, Kaiser Broadcasting System.

Two of the games, home games against the Cleveland Browns, Aug. 10, and against the Denver Broncos, Sept. 7, will be telecast as tape-delayed games and will be shown the following Monday evenings.


Two road games, Aug. 16 at Los Angeles and Aug. 21 at San Diego, will be televised "live," while for two other games, Aug. 30 at Oakland and the final pre-season game, Sept. 13 at Green Bay, there will be no local television.

During the regular season, all 49er road games will be seen "live" in the Bay Area over KP1X, Channel 5, and the CBS Television Network.


Commentators for the pre-season telecasts will be Bob Murphy and Leo Nomellini, for the Cleveland game, then Don Klein and Leo Nomellini for the remaining pre-season TV schedule.

CBS will continue its policy of assigning broadcast teams for regular season game telecasts.

PRESS BOX DIAGRAM



UPPER LEVEL



Candlestick Park - PRESS BOX

LOWER LEVEL

MEDIA INFORMATION

The football press box at Candlestick Park will open three hours prior to game time, as will the Curley Grieve Room (press room) on the promenade level. Lunch and other refreshments will be available in the press room, and there will be a snack bar in operation in the press box.

Western Union and Sportscom services will both be available in the press box and each will provide runners for copy.

All credential requests should be made to George McFadden in the 49er office no later than Wednesday prior to the game to be covered, if possible. No individual game credentials will be mailed. There is a special press "will call" booth at Gate A at Candlestick Park.

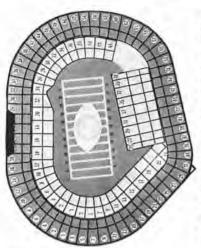
There is a limited amount of photo deck space available, so all requests for camera positions should be made as early as possible. When the space is all allocated, additional requests must be refused. Photo positions are on the second level of the press box and on the balcony areas on either end of the first level outside.

The press box is accessible only from the elevator from ground level. The elevator makes only one stop—at the press box.

With two minutes remaining in each game a member of the 49er public relations staff will guide writers to the team dressing rooms. From the elevator the group will walk the main concourse to the dressing room elevator. There will be no need to go onto the field.

Photographers working on the field are asked to check in at the dugout at the south end (first base line) of the stadium. They will be issued arm bands upon presentation of their credential. Food and drink will be available in the dugout at halftime.

STADIUM INFORMATION



The San Francisco 49ers begin their third year in Candlestick Park, now recognized as one of the finest combination stadiums in the United States.

Last season was the first that saw Candlestick in its completed form. completely encircled, carpeted with Astroturf, furnished throughout with comfortable chairs (no bleachers) and surrounded by adequate, and adjacent parking space. It was an immediate hit.

The completed stadium seats 61.-252. There are three major ticket plazas and entry areas, each served by escalators which move spectators to and from the various seating levels. Every seat in the stadium is a chairtype plastic unit for comfort and durability.

Completely double-decked, the park features a 6,000-seat movable section. Astroturf facilitates rapid conversion from baseball to football configuration.

Other facts:

Original ground-breaking for Candlestick Park was in 1958. The expansion program began November 19, 1969.

The stadium covers 141/2-acres on an 82-acre site.

Stadium diameter is 680 feet at its shortest, 840 feet at its longest.

The highest point from field to roof is 120 feet.

There are 29 concession stands, 54 rest rooms.

There are parking spaces for 14,400 automobiles in the stadium and auxiliary lots, as well as space for 175 buses.

Stadium construction required 1,034 tons of structural steel, 8,000 tons of reinforcing steel and 50,000 cubic yards of concrete.

STADIUM DIRECTORY:

First Aid is located on the main level concourse opposite Section 7.

Police Station is located on main level concourse opposite Section 5.

Lost and Found is in the Burns Security Office on the mezzanine level opposite Section 7.

Telephones are located throughout the stadium. Specifically, at each ticket plaza, along the main concourse and along the upper mezzanine level.

"WILL CALL" window is at Gate A, south end of the stadium.

Gates, A, E and F provide escalator service to the upper seating levels and are reversible for exiting after the game.

TICKET INFORMATION

Prices-Reserved seats \$8.50. General Admission, \$5.50.

If available, reserved seats and general admission tickets will be on sale at the 49er ticket office at 1255 Post St. Mail orders will be accepted.

For further information write Ticket Department, San Francisco 49ers, 1255 Post St. #200. San Francisco, Calif. 94109. Telephone (415) 441-4900.

NOTES

San Francisco 49ers 1975 MEDIA GUIDE

SCHEDULE - 1975

Pre-Season Games

Aug.	10-CLEVELAND BROWNS (Sunday, 1 p.m.) at CANDLESTICK
Aug.	16—Los Angeles Rams (Saturday, 7 p.m.)at Los Angeles
Aug.	21-San Diego Chargers (Thursday, 8 p.m.)at San Diego
	30—Oakland Raiders (Saturday, 8 p.m.)at Oakland
Sept.	7—DENVER BRONCOS (Sunday, 1 p.m.)at CANDLESTICK (Mayor's Youth Bowl)
Sept.	13—Green Bay Packers (Saturday, 8 p.m.)at Green Bay

League Games

Sept. 21—Minnesota Vikings	at Minnesota
Sept. 28—LOS ANGELES RAMSat	CANDLESTICK PARK
Oct. 5—Kansas City Chiefs	at Kansas City
Oct. 12—ATLANTA FALCONSat	CANDLESTICK PARK
Oct. 19—NEW ORLEANS SAINTSat	CANDLESTICK PARK
Oct. 26-New England Patriots	at New England
Nov. 2—DETROIT LIONSat	CANDLESTICK PARK
Nov. 9—Los Angeles Rams	at Los Angeles
Nov. 16—CHICAGO BEARSat	CANDLESTICK PARK
Nov. 23—New Orleans Saints	at New Orleans
Nov. 30—Philadelphia Eagles	at Philadelphia
Dec. 7—HOUSTON OILERSat	CANDLESTICK PARK
Dec. 14—Atlanta Falcons	at Atlanta
Dec. 21—NEW YORK GIANTSat	CANDLESTICK PARK

All league games on Sunday. All kickoffs at 1 p.m. local time